

Colorado Supreme Court

Nathan B. Coats Chief Justice

I am pleased to present the Judicial Department's annual statistical report, providing data on probation programs and the numbers and types of cases filed and resolved in Colorado's courts during the fiscal year that ended June 30, 2019. The information in the report presents an overview of our efforts to expand access to justice, improve management of probationers, and ensure all disputes filed in the state's courts get the attention they deserve.

I have completed my first year as chief justice, and as a result I'm now more acutely aware of the challenges faced by judges and litigants in courtrooms around the state. As we have known for some time, litigants are increasingly appearing in court without the representation of a lawyer. In cases involving unrepresented litigants, judges are spending more time explaining basic legal and court processes. We are also seeing an increasing number of represented and unrepresented litigants whose primary language is not English. We have to adapt to this reality, which is showing no sign of slowing, and ensure that litigants, whether represented or unrepresented, are afforded robust access to their courts and to resolution of their legal issues.

To that end, the Judicial Department worked with the General Assembly to increase the number of judges in the state to handle an increasing caseload and afford judges more time to address the specific needs of the parties in each case. This past year, the Department hired a permanent access to justice coordinator who works with the courts, attorneys, and communities to expand services to unrepresented litigants, simplify court forms, and to provide more avenues for individuals to get help with their legal problems. The Department is working to provide a more robust language access program so that all Coloradans have the same ability to access our services, the courts, and ultimately, justice. This year, the Department for the first time implemented pro-se e-filing in two counties, allowing unrepresented parties in domestic cases the ability to view their cases online and file documents electronically. This pilot program has been successful, and the Department is working to expand prose e-filing to more judicial districts and to more case types.

The Department's mission is to provide fair and efficient justice. That mission, however, can only succeed with robust programs, services, and in-person help available to anyone entering a Colorado courthouse. The Department is proud of the progress it has made, but it is also mindful of the continued effort required to provide meaningful access to justice. I am immensely proud of this Department and the work we do.

Forwardi
Colorado Judicial Districts Mapii
Organizational Chartiii
I. Supreme Court
List of Supreme Court Justices
Narrative2
Table 1: Supreme Court Caseload, Fiscal Years 1979 to 20193
Table 2: Distribution of Case Filings in the Supreme Court Fiscal Years 1993 to 20194
Table 3: Distribution by Type of Case Filed in the Supreme Court, Fiscal Years 2010 to 20195
Table 4: Distribution of Case Terminations, Fiscal Years 1994 to 20196
Table 5: Supreme Court Written Opinions, Fiscal Years 2007 to 20197
Table 6: Distribution of Supreme Court Cases at Issue, End of Fiscal Year 20198
Table 7: Distribution of Supreme Court Cases Not at Issue, End of Fiscal Year 20198
II. Court of Appeals
II. Court of Appears
List of Court of Appeals Judges9
Narrative10
Table 8: Colorado Court of Appeals New Filings by Case Type Fiscal Year 201911
Chart A: Colorado Court of Appeals New Filings by Case Type Fiscal Year 201911
Table 9: Colorado Court of Appeals Dispositions Fiscal Year 2019
Chart B: Colorado Court of Appeals Dispositions Fiscal Year 201912
Table 10: Colorado Court of Appeals Pending Table Fiscal Year 2019
Chart C: Colorado Court of Appeals Year to Date Filings Fiscal Year 201913
Table 11: Colorado Court of Appeals New Filings-Dispositions Fiscal Year 201914
Chart D: Colorado Court of Appeals New Filings and Dispositions by Month14
Chart E: Colorado Court of Appeals Pending and Prior 12 Month Filings14

III. District Court

List of District Court Judges	15
Narrative	16
Chart 1 and 2: District Court Case Filings: Proportion of Cases by Class, Ten Year Comparison FY 2010)
and FY 2019	17
Table 12: District Court Filings, Terminations and Percent Change for FY 2018 and FY 2019	18
Table 12 Chart: New Case Filings by Case Class FY 2018 Versus FY 2019	19
Table 13: District Court Caseload FY 2010 to FY 2019	20
Table 13 Chart: District Court New Cases Filed FY 2010 through FY 2019	21
Table 14: District Court New Filings, Terminations and Percent Change by Judicial District FY 2018 and	d
FY 2019	22
Table 14 Chart: District Court New Case Filings by Judicial District Comparison FY 2018 and FY 2019	23
Table 15: District Court Filings and Terminations24-	-25
Table 16: Number of Court and Jury Trials Held in District Court26-	-27
Table 16 Chart: Number of Court and Jury Trials Held in District Court Comparison FY2018 and FY201	.9
	28
Table 17: District Court Civil Filings by Case Type FY 201929-	-38
Table 18: District Court Criminal Filings by Case Type FY 2019	-44
Table 19: DUI-Felony Filings by District FY 2016 to FY 2019	45
Table 19 Chart: DUI-Felony Filings by District FY 2016 through 2019	46
Table 20: District Court Domestic Relations Filings by Case Type FY 201947-	-48
Table 21: District Court Juvenile Filings by Case Type FY 201949-	-52
Table 22: District Court Juvenile Delinquency Filings by Case Type FY 201953-	-60
Table 23: District Court Mental Health Filings by Case Type FY 2019	-62
Table 24: District Court Probate Filings by Case Type FV 2019	-68

IV. County Court

List of County Court Judges	.69
Narrative	
Chart 3 and 4: County Court Filings- Proportion of Cases by Class, Ten Year Comparison FY 2010 and	FΥ
2019	.71
Table 25: County Court Filings, Terminations and Percent Change for FY 2018 and FY 2019	.72
Table 25 Chart: Fiscal Year 2018 Versus Fiscal Year 2019	.73
Table 26: County Court Caseload FY 2010 to FY 2019	.74
Table 26 Chart: County Court New Case Filings FY 2010 through FY 2019	.75
Table 27: County Court Filings, Terminations and Percent Change by Judicial District	.76
Table 27 Chart: County Court New Case Filings by Judicial District Comparison FY 2018 and FY 2019	.77
Table 28: County Court Filings and Terminations by Case Class FY 201978-	-79
Table 29: Court and Jury Trials for County Court FY 201980-	-81
Table 29 Chart: Number of Court and Jury Trials Held in County Court FY 2019	.82
Table 30: County Court DUI/DWAI Filings by District FY 2010 to FY 2019	.83
Table 30 Chart: DUI/DWAI New Filings FY 2010 to FY 2019	.84
Table 31: County Court Civil Filings by Case Type FY 201985-	-86
Table 32: County Court Misdemeanor Filings by Case Type FY 201987-	-94
Table 33: County Court Small Claims Filings by Case Type FY 201995-	-96
Table 34: County Court Traffic Filings by Case Type FY 201997-	-98
V. Water Court	
	25
List of Water Court Judges	.99

Table 35: Filings, Claims and Percent Change by Water Division for FY 2018 and FY 2019 101

The office of Dispute Resolution
Narrative
Table 36: ADR Services Provided by Case Type and Disposition Percentage, Fiscal Year 2019 103
Table 37: ADR Services Provided by District and Case Type, Fiscal Year 2019104
Table 38: Mediation Services Provided by District and Case Type, Fiscal Year 2019105
VII. Financial Information
Budget/Financial Narrative
Chart F: Fiscal Year 2019 Statewide Total Appropriations:
Chart G: Fiscal Year 2019 Judicial Appropriation
Chart H and Chart I: Fiscal Year 2019 Judicial Appropriation Major Program108
Collections Narrative
Table 39: Collections and Revenue
Chart J: Restitutions Collections
Chart K: Restitution Assessments and Totals
Chart L: Restitution Assessments and Totals
VIII. Colorado Probation
List of Chief Probation Officers
Probation Overview
Chart 5: Probation Active Population on June 30th Proportion of Probationers by Program Type- Ten
Year Comparison
Table 40: Grand Totals – Probation Adult Regular, Private, Juvenile Regular, Intensive Programs,
Monitoring and Investigations Fiscal Year 2018 and Fiscal Year 2019128
Chart 6: Active Population on June 30 th Fiscal year 2018 compared to Fiscal Year 2019129
Table 41: Colorado Adult Probation State Regular and Private Combined Successful/Unsuccessful
Terminations Fiscal Year 2019
Adult State Regular Probation
Adult State Regular Probation Narrative

Chart 7: New Adult Regular Probationers by Gender Ten Year Comparison132
Chart 8: New Adult Regular Probationers by Offense Type Ten Year Comparison132
Chart 9: New Adult Regular Probationers by Age Ten Year Comparison
Chart 10: New Adult Regular Probationers by Ethnicity Ten Year Comparison133
Table 42: Adult Regular Probation Investigations: Fiscal Year 2019134
Table 43: Adult Regular Probation: Fiscal Year 2019 New Clients by Offense Type135
Table 44: Adult Regular Probation: Fiscal Year 2019 New Clients by Court of Origin136
Table 45: Adult Regular Probation: Fiscal Year 2019 New Clients by Supervision Type137
Table 46: Adult Regular Probation: Fiscal Year 2019 New Clients by Gender138
Table 47: Adult Regular Probation: Fiscal Year 2019 New Clients by Age139
Table 48: Adult Regular Probation: Fiscal Year 2019 New Clients by Ethnic Group140
Table 49: Adult Regular Probation: Fiscal Year 2019 Successful/Unsuccessful Terminations143
Table 50: Adult Regular Probation: Fiscal Year 2019 All Probation Supervision Closure Types142
Table 51: Adult Regular Probation: Fiscal Year 2019 Type of Revocation143
Table 52: Adult Regular Probation: Fiscal Year 2019 Length of Stay144
Table 53: Adult Regular Probation: Fiscal Year 2019 State Adult Regular and Private Probation Active
Clients on June 30, 2019145
Table 54: Adult Regular Probation: Fiscal Year 2019 Active Clients Risk Levels on June 30, 2019 146
Table 55: Adult Regular Probation: Fiscal Year 2019 Regular Adult, Domestic Violence and Sex
Offender Client Risk Levels on June 30, 2019147
Table 56: Adult Regular Probation: Fiscal Year 2019 Problem Solving Court, Mental Health and
Economic Crime Active Client Risk Levels on June 30, 2019148
Private Probation
Private Probation Narrative149
Table 57: Private Probation: Fiscal Year 2019 New Clients by Supervision Type150
Table 58: Private Probation: Fiscal Year 2019 New Clients by Gender
Table 59: Private Probation: Fiscal Year 2019 New Clients by Age152
Table 60: Private Probation: Fiscal Year 2019 New Clients by Ethnic Group153
Table 61: Private Probation: Fiscal Year 2019 Successful/Unsuccessful Terminations154
Table 62: Private Probation: Fiscal Year 2019 All Closure Types
Table 63: Private Probation: Fiscal Year 2019 Type of Revocation

Table 64: Private Probation: Fiscal Year 2019 Length of Stay15
Table 65: Private Probation: Fiscal Year 2019 Active Clients on June 30, 201915
Juvenile Regular Probation
Juvenile Regular Probation Narrative15
Chart 11: Juvenile Regular Probationers by Gender Ten Year Comparison16
Chart 12: Juvenile Regular Probationers by Offense Type Ten Year Comparison
Chart 13: Juvenile Regular Probationers by Age Ten Year Comparison
Chart 14: Juvenile Regular Probationers by Ethnicity Ten Year Comparison16:
Table 66: Juvenile Regular Probation: Fiscal Year 2019 Investigations
Table 67: Juvenile Regular Probation: Fiscal Year 2019 New Clients by Offense Type16
Table 68: Juvenile Regular Probation: Fiscal Year 2019 New Clients by Supervision Type164
Table 69: Juvenile Regular Probation: Fiscal Year 2019 New Clients by Gender16
Table 70: Juvenile Regular Probation: Fiscal Year 2019 New Clients by Age16
Table 71: Juvenile Regular Probation: Fiscal Year 2019 New Clients by Ethnic Group
Table 72: Juvenile Regular Probation: Fiscal Year 2019 Successful/Unsuccessful Terminations 16
Table 73: Juvenile Regular Probation: Fiscal Year 2019 All Probation Supervision Closure Types 169
Table 74: Juvenile Regular Probation: Fiscal Year 2019 Type of Revocation
Table 75: Juvenile Regular Probation: Fiscal Year 2019 Length of Stay17
Table 76: Juvenile Regular Probation: Fiscal Year 2019 Active Client Risk Levels on June 30, 2019 173
Table 77: Juvenile Regular Probation: Fiscal Year 2019 Active Juvenile Regular and Juveniles Who Have
Committed Sexual Offenses Client Risk Levels, on June 30, 2019
Table 78: Juvenile Regular Probation: Fiscal Year 2019 Active Problem-Solving Court and Mental
Disorder Client Risk Levels on June 30, 2019
Intensive Probation Programs:
Intensive Probation Programs Narrative17
Chart 15: Probation Intensive Programs Active Population on June 30 Ten Year Comparison 17
LS-Adult Intensive Supervision Probation (LSIP):
LS-Adult Intensive Supervision (LSIP) Narrative17
Table 79: LS-Adult Intensive Supervision Probation (LSIP): Fiscal Year 2019 New Client by Order Type

Table 80: LS-Adult Intensive Supervision Probation (LSIP): Fiscal Year 2019 Successful/Unsuccessful
Terminations
Table 81: LS-Adult Intensive Supervision Probation (LSIP): Fiscal Year 2019 Discharges
Table 82: LS-Adult Intensive Supervision Probation (LSIP): Fiscal Year 2019 Type of Revocation 180
CC-Adult Intensive Supervision Probation (CCIP)
CC-Adult Intensive Supervision Probation (CCIP) Narrative
Table 83: CC-Adult Intensive Supervision Probation: Fiscal Year 2019 New Clients by Order Type 182 Table 84: CC-Adult Intensive Supervision Probation: Fiscal Year 2019 Successful/Unsuccessful
Terminations
Table 86: CC-Adult Intensive Supervision Probation: Fiscal Year 2019 Type of Revocation
Sex Offender Intensive Supervision Probation (SOISP):
Sex Offender Intensive Supervision Narrative
Table 87: Sex Offender Intensive Supervision: Fiscal Year 2019 New Clients by Order Type 187
Table 88: Sex Offender Intensive Supervision: Fiscal Year 2019 Successful/Unsuccessful Terminations
Table 89: Sex Offender Intensive Supervision: Fiscal Year 2019 Discharges
Table 90: Sex Offender Intensive Supervision: Fiscal Year 2019 Type of Revocation
Female Offender Program (FOP):
Female Offender Program Narrative
Table 91: Female Offender Program: Fiscal Year 2019 New Clients by Order Type192
Table 92: Female Offender Program: Fiscal Year 2019 Successful/Unsuccessful Terminations 193
Table 93: Female Offender Program: Fiscal Year 2019 Discharges
Table 94: Female Offender Program: Fiscal Year 2019 Type of Revocation
Juvenile Intensive Supervision Probation (JISP):
Juvenile Intensive Supervision Probation Narrative196
Table 95: Juvenile Intensive Supervision: Fiscal Year 2019 New Clients by Order Type
Table 96: Juvenile Intensive Supervision: Fiscal Year 2019 Successful/Unsuccessful Terminations 198
Table 97: Juvenile Intensive Supervision: Fiscal Year 2019 Discharges
Table 98: Juvenile Intensive Supervision: Fiscal Year 2019 Type of Revocation200

Intensive Programs Summary: Table 99: Intensive Program Completion Transferred to Regular Probation Fiscal Year 2019 201 **Victim Services:** Alcohol and Drug Driving Safety Programs (ADDS): Table 107: New State DUI/DWAI Monitored Clients by Age Fiscal Year 2019211 Table 108: State DUI/DWAI Monitored Clients Successful/Unsuccessful Terminations Fiscal Year 2019 Table 109: State DUI/DWAI Monitored Clients Closure Types Fiscal Year 2019213 Table 112: Total Active DUI/DWAI Monitored Clients on June 30, 2019 Fiscal Year 2019216 IX. Glossary of Terms Probation: 217-219

Foreword

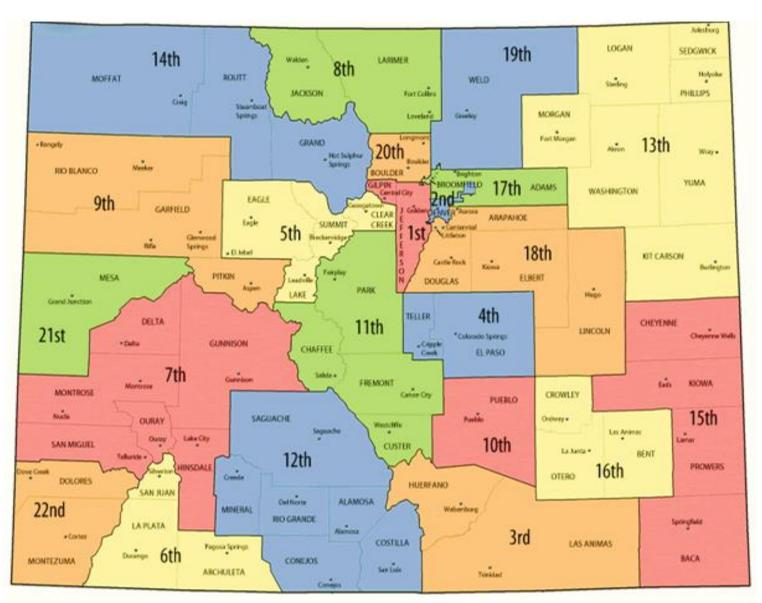
The Colorado Judicial Branch joins the Legislative and Executive branches to form the government of the State of Colorado. The Judicial Branch is charged with two responsibilities: resolving disputes and supervising offenders on probation.

The Colorado Judicial Department Annual Statistical Report for Fiscal Year 2019 provides information about the Colorado state courts. Profiled in this report are caseload statistics for the Colorado Supreme Court, Court of Appeals, District Courts, County Courts, Water Courts, as well as summarized financial information for the Judicial Department.

All references in this report reflect data gathered for Fiscal Year 2019 (July 1, 2018 through June 30, 2019), unless otherwise specified. This report is also available electronically by accessing the Colorado Judicial Department's Web site by clicking the following link Annual Statistical Report or entering the following address in your web browser. (https://www.courts.state.co.us/Administration/Unit.cfm?Unit=annrep).

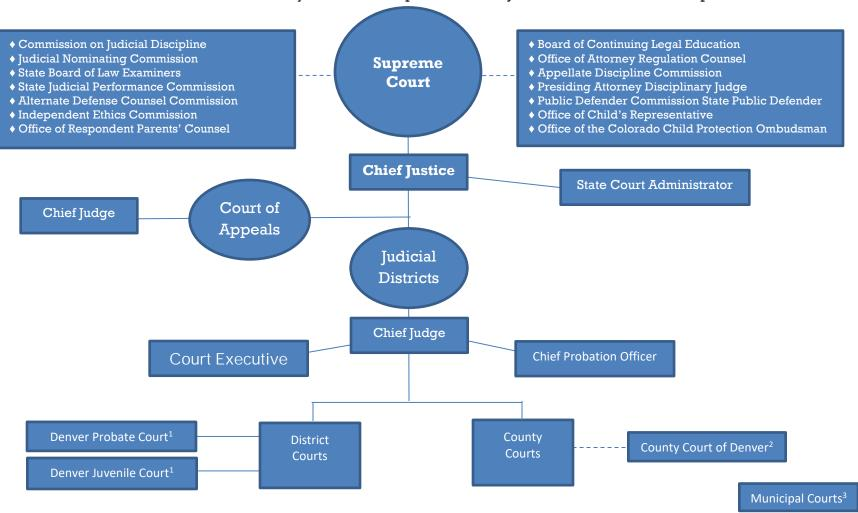
If you need additional information regarding this document, please contact the Office of the State Court Administrator, Court Services Division or Division of Probation Services at (720) 625-5000.

Colorado Judicial Districts



Organization Chart of the Judicial Branch

The Colorado court system consists of the Supreme Court, an intermediate Court of Appeals, district courts and county courts. Each county has both a district court and a county court. Special probate and juvenile courts created by the Colorado Constitution exist in the City and County of Denver. Colorado statutes also authorize locally funded municipal courts with jurisdiction limited to municipal ordinance violations.



- 1. Exclusive to the City and County of Denver. In the rest of the state, the district court is responsible for juvenile and probate matters.
- 2. The Denver County Court functions as a municipal as well as a county court and is separate from the state court system.
- 3. Created and maintained by local government but subject to Supreme Court rules and procedures.



Supreme Court Justices and Sworn into Office Dates

Chief Justice Nathan B. Coats

Sworn into office May 25, 2010 Appointed Chief Justice July 1, 2018

Monica M. Márquez

Sworn into Office December 10, 2010

Brian D. Boatright

Sworn into office November 21, 2011

William W. Hood, III

Sworn into office January 13, 2014

Richard L. Gabriel

Sworn into office September 1, 2015

Melissa Hart

Sworn into office December 20, 2017

Carlos A. Samour, Jr.

Sworn into office July 2, 2018

Colorado Supreme Court

The Colorado Supreme Court is the state's court of last resort. Its decisions are binding on all other Colorado state courts.

The Supreme Court is composed of seven justices who serve ten-year terms. The Chief Justice is selected from the membership of the body and serves at the pleasure of the justices. The Chief Justice also serves as the executive head of the Colorado Judicial Branch and is the ex-officio chair of the Supreme Court Nominating Commission. The Chief Justice appoints the Chief Judge of the Court of Appeals and the Chief Judge of each of the state's 22 judicial districts and is vested with the authority to assign judges (active or retired) to perform judicial duties.

Requests to review decisions of the Colorado Court of Appeals constitute a majority of the Supreme Court's filings. The Supreme Court also has direct appellate jurisdiction over cases in which a statute has been held to be unconstitutional, cases involving decisions of the Public Utilities Commission, writs of habeas corpus, cases involving adjudication of water rights, summary proceedings initiated under the Election Code, and prosecutorial appeals concerning search and seizure questions in pending criminal proceedings. All of these appeals are filed directly with the Supreme Court, and, in these cases bypass the Court of Appeals. The Supreme Court also has exclusive jurisdiction to promulgate rules governing practice and procedure in civil and criminal actions.

Colorado's attorneys are licensed and disciplined by the Supreme Court. The court's attorney regulation system, funded by attorney registration fees, polices the profession. In addition, the court oversees the State Court Administrator, Board of Continuing Legal Education, Board of Law Examiners, Commission on Judicial Discipline, and Unauthorized Practice of Law Committee.

Oral arguments are open to the public and you are welcome to visit the court. For more information, please contact the Clerk of the Colorado Supreme Court, at 2 East 14th Avenue, Denver, Colorado 80203; or call (720) 625-5150 or (800) 888-0001.

Case announcements, oral argument schedules, rules, Chief Justice Directives, protocols, links to committees and commissions, and general information about the court is available on the Judicial Branch's website at: http://www.courts.state.co.us/Index.cfm.

Table 1: Supreme Court Caseload Fiscal Years 1979 through 2019

Fiscal Year	Cases Pending July 1	Cases Filed	Total Caseload	Cases Terminated(a)	Cases Pending June 30
i car	ouly I	riica	Justivau	i orininateu(a)	ourie do
1978-79	350	941	1,291	877	414
1979-80	414	950	1,364	893	471
1980-81	471	966	1,437	979	458
1981-82	458	1,052	1,510	1,006	504
1982-83	504	971	1,475	1,038	437
1983-84	437	1,069	1,506	950	556
1984-85	556	967	1,523	1,011	512
1985-86	512	988	1,500	973	527
1986-87	527	970	1,497	1,036	461
1987-88	461	1,022	1,483	1,001	482
1988-89	482	1,198	1,680	1,215	465
1989-90	465	1,300	1,765	1,261	504
1990-91	504	1,265	1,769	1,326	443
1991-92	443	1,313	1,756	1,286	470
1992-93	470	1,251	1,721	1,261	460
1993-94	460	1,277	1,737	1,290	447
1994-95	447	1,358	1,805	1,316	489
1995-96	489	1,401	1,890	1,368	522
1996-97	522	1,511	2,033	1,432	601
1997-98	601	1,520	2,121	1,561	560
1998-99	560	1,525	2,085	1,609	476
1999-00	476	1,617	2,093	1,563	530
2000-01	530	1,367	1,897	1,425	472
2001-02	472	1,368	1,840	1,415	425
2002-03	425	1,401	1,826	1,441	385
2003-04	385	1,317	1,702	1,319	383
2004-05	383	1,466	1,849	1,451	398
2005-06	398	1,393	1,791	1,400	391
2006-07	391	1,534	1,925	1,450	475
2007-08	475	1,657	2,132	1,760	372
2008-09	372	1,643	2,015	1,554	461
2009-10	461	1,518	1,979	1,554	425
2010-11	425	1,387	1,812	1,440	372
2011-12	372	1,494	1,866	1,612	254
2012-13	254	1,457	1,711	1,508	203
2013-14	203	1,465	1,668	1,401	267
2014-15	267	1,549	1,816	1,624	192
2015-16	192	1,494	1,686	1,522	164
2016-17	164	1,285	1,449	1,012	437
2017-18	437	1,231	1,668	1,216	452
2018-19	452	1,333	1,785	1,359	426
(a) Terminations	include cases trans	sferred to the C	Court of Appeals	i.	

Table 2:
Distribution of Case Filings in the Supreme Court
Fiscal Years 1993 through Fiscal Year 2019

Transfers							
Fiscal Year	Direct Filings	From Court of Appeals	Reopened Cases	Total Filings			
1992-93	1,235	16	0	1,251			
1993-94	1,270	7	0	1,277			
1994-95	1,356	2	0	1,358			
1995-96	1,389	11	1	1,401			
1996-97	1,507	4	0	1,511			
1997-98	1,517	3	0	1,520			
1998-99	1,521	4	0	1,525			
1999-00	1,613	4	0	1,617			
2000-01	1,363	4	0	1,367			
2001-02	1,361	7	0	1,368			
2002-03	1,393	8	0	1,401			
2003-04	1,310	7	0	1,317			
2004-05	1,463	3	0	1,466			
2005-06	1,387	6	0	1,393			
2006-07	1,530	4	0	1,534			
2007-08	1,653	4	0	1,657			
2008-09	1,638	5	0	1,643			
2009-10	1,504	14	0	1,518			
2010-11	1,379	8	0	1,387			
2011-12	1,485	9	0	1,494			
2012-13	1,455	2	0	1,457			
2013-14	1,458	7	0	1,465			
2014-15	1,534	15	0	1,549			
2015-16	1,479	15	0	1,494			
2016-17	1,281	4	0	1,285			
2017-18	1,255	2	0	1,257			
2018-19	1,333	4	0	1,337			

Table 3: Distribution by Type of Case Filed in the Supreme Court Fiscal Years 2010 through 2019

	09-10	10-11	11-12	12-13	13-14	14-15	15-16	16-17	17-18	18-19
	03-10	10-11	11-12	12-13	13-14	14-13	13-10	10-17	17-10	10-13
Criminal Appeals	1	2	0	0	0	2	0	0	1	0
Original Proceedings	318	270	240	259	250	242	227	176	198	182
Petitions in Certiorari	967	909	1,005	1,039	1,026	1,089	1,075	948	919	949
Civil Appeals (a)	19	14	31	5	17	15	5	34	10	11
Interlocutories	19	18	16	9	12	9	14	13	10	13
Statutory Reviews (b)	16	15	14	4	0	0	35	8	25	10
Habeas Corpus	21	25	38	13	28	56	41	26	44	16
Bail Reductions	0	0	0	0	0	0	0	0	0	0
Non-Adversary Sentence Reviews	0	0	0	0	0	0	0	0	0	0
Interrogatories	1	0	0	0	0	0	0	0	0	1
Reapportionment	0	0	1	0	0	0	0	0	0	0
Reopened Cases	θ	θ	0	0	θ	θ	0	θ	0	θ
Rule 21.1	3	0	0	0	0	2	2	3	2	2
Judicial Discipline or Disability	0	0	0	0	1	0	0	1	2	0
Request for Stay Pending Appeal	0	0	0	0	0	0	0	0	0	0
Unauthorized Practice	12	18	17	10	11	13	16	6	15	4
Original Proceedings										
In Discipline	26	12	16	4	4	4	3	6	4	9
Disability	0	0	1	1	0	0	0	0	0	0
Attorney Admissions*	n/a	n/a	n/a	n/a	n/a	n/a	n/a	n/a	n/a	8
Continuing Legal Education	92	89	92	101	87	91	49	46	0	105
Multi-District Litigation	22	17	23	12	29	26	27	18	27	23
	4.040	4 = 4 =	4.007	4 40 4	4 455	4.540	4 404	4.005	4.055	4 000
Total	1,643	1,517	1,387	1,494	1,457	1,549	1,494	1,285	1,257	1,333

⁽a) Includes P.U.C. decisions, water cases, and constitutional questions

⁽b) Includes Ballot Title Reviews

^{*}this is a new case type created in 2019

Table 4:
Distribution of Case Terminations
Fiscal Years 1994 through 2019

		Disposed of		Transferred to	
Fiscal	Disposed of by	Without	Total	Court of	Total
Year	Written Opinion	Opinion	Dispositions	Appeals	Terminations
1993-94	192	1,093	1,285	5	1,290
1994-95	233	1,077	1,310	6	1,316
1995-96	193	1,176	1,369	1	1,370
1996-97	214	1,212	1,426	6	1,432
1997-98	187	1,372	1,559	2	1,561
1998-99	196	1,413	1,609	6	1,615
1999-00	111	1,452	1,563	0	1,563
2000-01	128	1,291	1,419	6	1,425
2001-02	121	1,287	1,408	7	1,415
2002-03	85	1,354	1,439	2	1,441
2003-04	89	1,228	1,317	2	1,319
2004-05	93	1,357	1,450	1	1,451
2005-06	78	1,321	1,399	1	1,400
2006-07	86	1,361	1,447	3	1,450
2007-08	99	1,658	1,757	3	1,760
2008-09	67	1,484	1,551	3	1,554
2009-10	75	1,478	1,553	1	1,554
2010-11	98	1,339	1,437	3	1,440
2011-12	76	1,533	1,609	3	1,612
2012-13	77	1,429	1,506	2	1,508
2013-14	88	1,313	1,401	0	1,401
2016-17	109	903	1,012	0	1,012
2014-15	67	1,557	1,624	1	1,625
2015-16	73	1,449	1,522	0	1,522
2016-17	103	903	1,012	0	1,012
2017-18	92	1,124	1,216	0	1,216
2018-19	102	1,192	1,294	2	1,296

Table 5: Supreme Court Written Opinions Fiscal Years 2007 through 2019

Fiscal Year	Number of Opinions Announcing Judgment of the Court	Number of Partial Concurrences and Dissents	Number of Dissents	Number of Concurrences and Special Concurrences	Total Number of Written Opinions
2006-07	83	2	19	12	116
2007-08	95	6	32	14	147
2008-09	66	3	33	8	110
2009-10	68	9	22	4	103
2010-11	98	9	29	4	140
2011-12	76	7	33	8	124
2012-13	77	6	27	11	121
2013-14	88	11	27	11	137
2014-15	67	10	16	4	97
2015-16	73	2	27	8	110
2016-17	103	5	30	18	156
2017-18	92	6	18	1	117
2018-19	102	4	23	11	140

Tables 6 and 7: Distribution of Supreme Court Cases at Issue and Not at Issue End of Fiscal Year 2019

Table 6	Distribution of Supreme Court Cases at Issue End of FY 2019											
		Original Proceedings	Certiorari	Appeals	Grievances	Total						
	Cases at issue awaiting oral argument	0	13	1	0	14						
	Cases at issue awaiting submission of briefs	0	0	1	0	1						
	Cases orally argued awaiting opinion	0	20	1	0	21						
	Cases submitted without argument	0	0	1	0	1						
	Opinions announced awaiting action on rehearing	0	7	2	0	9						
	Total	0	40	6	0	46						

Table 7	Distribution of Supreme Court Cases Not at Issue End of FY 2019	
	Pending Cases	Total
	Certiorari granted, awaiting briefs on merits	30
	Certiorari pending	319
	Appeals pending	10
	Original proceedings pending	14
	Interlocutory appeals pending	1
	Grievance matters pending	3
	Unauthorized practice pending	3
	Judicial discipline pending	0
	Total	380



Court of Appeals Judges and Appointment Dates

Chief Judge Steve Bernard

Appointed: July 5, 2006

Daniel M. Taubman

Appointed: November 11, 1992

John D. Dailey

Appointed: January 7, 2000

John R. Webb

Appointed: February 1, 2002

Robert D. Hawthorne

Appointed: August 12, 2004

Gilbert M. Román

Appointed: August 1, 2005

David Furman

Appointed: December 16, 2005

Diana Terry

Appointed: July 5, 2006

Jerry N. Jones

Appointed: July 5, 2006

David J. Richman

Appointed: June 30, 2008

Maria Teresa "Terry" Fox

Appointed: January 7, 2011

Stephanie Dunn

Appointed: November 23, 2012

Anthony J. Navarro

Appointed: January 18, 2013

Michael H. Berger

Appointed: December 17, 2013

Elizabeth L. Harris

Appointment: July 23, 2015

Rebecca Rankin Freyre

Appointment: November 16, 2015

Craig R. Welling

Appointment: January 16, 2017

Ted C. Tow III

Appointment: February 13, 2018

Lino S. Lipi<mark>nsk</mark>y de Orlov

Appointment: January 9, 2019

Matthew D. Grove

Appointment: January 9, 2019

Neeti Vasant Pawar

Appointment: March 18, 2019

Jaclyn K.C. Brown

Appointment: June 1, 2019

Colorado Court of Appeals

The Colorado Court of Appeals is the state's intermediate appellate court. As of July 1, 2008, the Court consists of 22 judges who are retained by the public to serve eight-year terms. The Court sits in three-member divisions to decide cases. The Chief Judge, appointed by the Chief Justice of the Supreme Court, assigns judges to the divisions and rotates their assignments.

The mission of the Court of Appeals is to provide the citizens of Colorado with clear, impartial, and timely resolutions of appealed orders and judgments as provided by law. The Court of Appeals was created by statute; accordingly, jurisdiction is limited to the areas specified by state statute, together with the inherent powers granted to all courts.

Established under Section 1 of Article VI of the Colorado Constitution and Section 13-4-101, et seq., C.R.S. (Colorado Revised Statutes), the Court of Appeals has initial jurisdiction, with exceptions, over appeals from the Colorado District Courts, Denver Probate Court, and Denver Juvenile Court. In addition, the Court of Appeals has specific appellate jurisdiction over decisions originating from a number of state administrative boards and agencies, including the Industrial Claim Appeals Office. Reviews of the Court of Appeals' decisions are directed to the Colorado Supreme Court.

Court of Appeals Webpage:

(http://www.courts.state.co.us/Courts/Court Of Appeals/Index.cfm).

Table 8 and Chart A:
Colorado Court of Appeals New Filings by Case Type
Fiscal Year 2019

		Civi	I		Crimi	nal	Ir	ndustrial	Claims		Juver	nile		Month 7	Γotal
Month	2018	2019	% Change	2018	2019	% Change	2018	2019	% Change	2018	2019	% Change	2018	2019	% Change
July	68	70	2.9%	80	95	18.8%	7	10	42.9%	27	20	-25.9%	182	195	7.1%
August	76	92	21.1%	101	78	-22.8%	13	5	-61.5%	31	50	61.3%	221	225	1.8%
September	78	77	-1.3%	63	78	23.8%	16	9	-43.8%	30	36	20.0%	187	200	7.0%
October	72	84	16.7%	87	97	11.5%	8	13	62.5%	32	36	12.5%	199	230	15.6%
November	86	70	-18.6%	91	65	-28.6%	27	8	-70.4%	36	40	11.1%	240	183	-23.8%
December	93	76	-18.3%	84	98	16.7%	8	16	100.0%	35	34	-2.9%	220	224	1.8%
January	86	85	-1.2%	90	90	0.0%	5	8	60.0%	32	25	-21.9%	213	208	-2.3%
February	77	80	3.9%	80	60	-25.0%	9	9	0.0%	23	24	4.3%	189	173	-8.5%
March	74	76	2.7%	95	84	-11.6%	16	9	-43.8%	41	27	-34.1%	226	196	-13.3%
April	83	76	-8.4%	84	85	1.2%	10	13	30.0%	27	34	25.9%	204	208	2.0%
May	68	95	39.7%	82	91	11.0%	10	9	-10.0%	25	29	16.0%	185	224	21.1%
June	97	87	-10.3%	79	93	17.7%	6	10	66.7%	30	25	-16.7%	212	215	1.4%
YTD Total	958	968	1.0%	1,016	1,014	-0.2%	135	119	-11.9%	369	380	3.0%	2,478	2,481	0.1%

		YTD T	otal
	2018	2019	% Change
July	182	195	7.1%
August	403	420	4.2%
September	590	620	5.1%
October	789	850	7.7%
November	1,029	1,033	0.4%
December	1,249	1,257	0.6%
January	1,462	1,465	0.2%
February	1,651	1,638	-0.8%
March	1,877	1,834	-2.3%
April	2,081	2,042	-1.9%
May	2,266	2,266	0.0%
June	2,478	2,481	0.1%

FY2019 Filings - 2,481

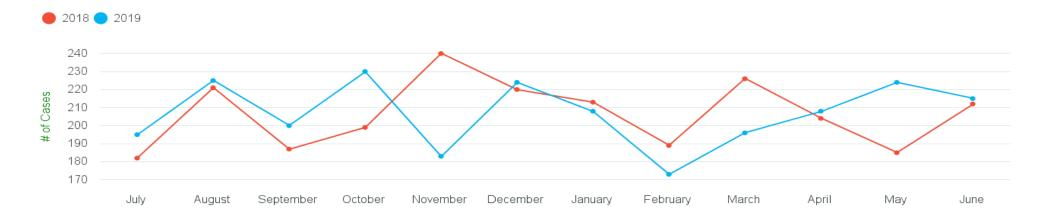


Table 9 and Chart B: **Colorado Court of Appeals** Fiscal Year 2019

	Publi	shed Opir	nions	Unpub	lished Op	inions		Dismissed		Closed	and Cons	olidated		Transfers		N	Ionth Tota	al
Month	2018	2019	% Change	2018	2019	% Change	2018	2019	% Change	2018	2019	% Change	2018	2019	% Change	2018	2019	% Change
July	13	15	15.4%	81	86	6.2%	46	42	-8.7%	2	3	50.0%	0	0		142	146	2.8%
August	10	17	70.0%	130	131	0.8%	49	57	16.3%	5	8	60.0%	0	1		194	214	10.3%
September	9	18	100.0%	92	121	31.5%	58	54	-6.9%	2	4	100.0%	0	0		161	197	22.4%
October	13	6	-53.8%	124	95	-23.4%	46	79	71.7%	0	5		1	1	0.0%	184	186	1.1%
November	18	17	-5.6%	129	173	34.1%	54	45	-16.7%	2	3	50.0%	0	1		203	239	17.7%
December	7	14	100.0%	107	144	34.6%	54	51	-5.6%	6	3	-50.0%	1	0		175	212	21.1%
January	10	14	40.0%	83	121	45.8%	60	49	-18.3%	7	6	-14.3%	0	1		160	191	19.4%
February	16	14	-12.5%	124	124	0.0%	48	41	-14.6%	6	0		0	0		194	179	-7.7%
March	15	18	20.0%	182	129	-29.1%	37	57	54.1%	5	5	0.0%	0	1		239	210	-12.1%
April	14	10	-28.6%	127	144	13.4%	63	50	-20.6%	8	6	-25.0%	0	0		212	210	-0.9%
May	23	22	-4.3%	125	147	17.6%	55	47	-14.5%	2	4	100.0%	0	0		205	220	7.3%
June	10	13	30.0%	125	124	-0.8%	71	37	-47.9%	6	2	-66.7%	0	0		212	176	-17.0%
YTD Totals	158	178	12.7%	1,429	1,539	7.7%	641	609	-5.0%	51	49	-3.9%	2	5	150.0%	2,281	2,380	4.3%
Total Change in Opinions:	8.1%																	

		YTD Total	
	2018	2019	% Change
July	142	146	2.8%
August	336	360	7.1%
September	497	557	12.1%
October	681	743	9.1%
November	884	982	11.1%
December	1,059	1,194	12.7%
January	1,219	1,385	13.6%
February	1,413	1,564	10.7%
March	1,652	1,774	7.4%
April	1,864	1,984	6.4%
May	2,069	2,204	6.5%
June	2,281	2,380	4.3%

FY2019 Dispositions - 2,380

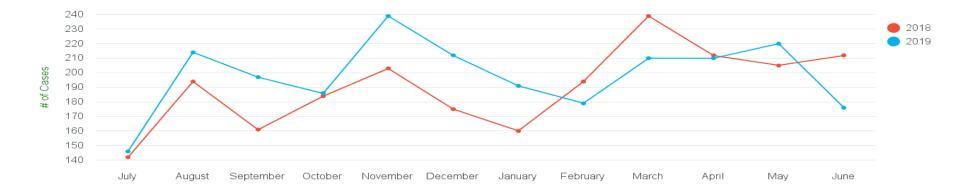


Table 10 and Chart C: Colorado Court of Appeals Pending Table Fiscal Year 2019

		CASES		MONTHLY	CHANGE
Month	New	Closed	Pending	#	%
July	195	146	2,451		
August	225	214	2,462	11	0.4%
September	200	197	2,465	3	0.1%
October	230	186	2,509	44	1.8%
November	183	239	2,453	-56	-2.3%
December	224	212	2,465	12	0.5%
January	208	191	2,482	17	0.7%
February	173	179	2,476	-6	-0.2%
March	196	210	2,462	-14	-0.6%
April	208	210	2,460	-2	-0.1%
May	224	220	2,464	4	0.2%
June	215	176	2,503	39	1.6%
YTD Total	2,481	2,380		52	2.0%

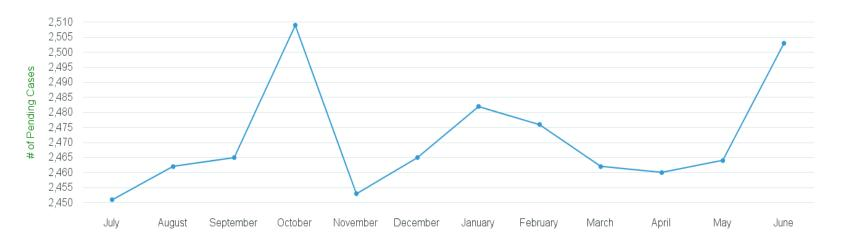
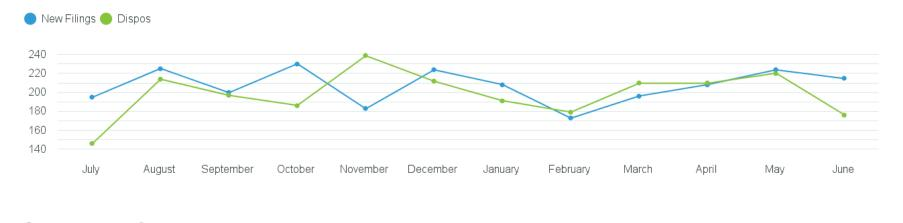


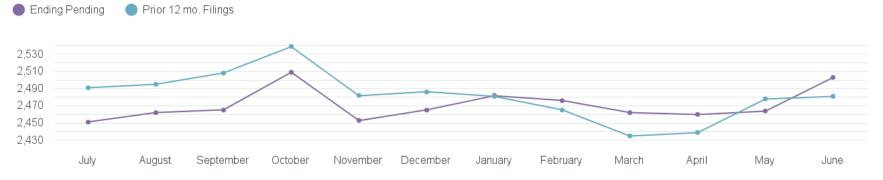
Table 11 Charts D and E:

Colorado Court of Appeals Rolling Filings and Dispositions

Fiscal Year 2019

	July	August	September	October	November	December	January	February	March	April M	lay J	une
New Filings	195	225	200	230	183	224	208	173	196	208	224	215
Dispos	146	214	197	186	239	212	191	179	210	210	220	176
Ending Pending	2,451	2,462	2,465	2,509	2,453	2,465	2,482	2,476	2,462	2,460	2,464	2,503
Prior 12 mo. Filings	2,491	2,495	2,508	2,539	2,482	2,486	2,481	2,465	2,435	2,439	2,478	2,481
	98.4%	98.7%	98.3%	98.8%	98.8%	99.2%	100.0%	100.4%	101.1%	100.9%	99.4%	100.9%







District Court Judges

This list contains the names of Judges that served during FY2019.

First Judicial District

Philip J. McNulty, Chief Judge
Randall C. Arp
Christie Bachmeyer
Margie Enquist
Dennis Hall
Diego Hunt
Ann Gail Meinster
Lily W. Oeffler
Jeffrey R. Pilkington
Tamara Russell
Laura A. Tighe
Todd L. Vriesman
Christopher Zenisek

Second Judicial District

Michael A. Martinez, Chief Judge Christopher Baumann Karen L. Brody Edward D. Bronfin Ross Buchanan Martin F. Egelhoff J. Eric Elliff Kandace Gerdes Shelley I. Gilman David Goldberg Jay S. Grant Morris B. Hoffman Eric M. Johnson A. Bruce Jones Kenneth M. Laff Catherine Lemon John W. Madden, IV Andrea P. McCallin Robert L. McGahey, Jr. Darryl F. Shockley Elizabeth A. Starrs Jennifer B. Torrington Michael J. Vallejos **Brian Whitney**

Denver Juvenile Court

David Brett Woods, Presiding Judge Laurie A. Clark Donna J. Schmalberger

Denver Probate Court

Elizabeth D. Leith, Presiding Judge

Third Judicial District

Claude W. Appel, Chief Judge Leslie J. Gerbracht John McKisson

Fourth Judicial District

William B. Bain Chief Judge Eric Bentley Linda Billings Vela Jill Brady Robin Chittum Theresa M. Cisneros Jann DuBois David A. Gilbert Deborah J. Grohs Marcus Henson Barbara L. Hughes Thomas K. Kane Robert L. Lowrey Michael P. McHenry Chad Miller G. David Miller **David Prince** Marla Prudek **Timothy Schutz** Larry E. Schwartz Scott A. Sells David L. Shakes

Erin Lynn Sokol

Gregory R. Werner

<u>Fifth Judicial District</u>

Mark D. Thompson, Chief Judge Catherine Cheroutes Paul R. Dunkelman Frederick W. Gannett Russell H. Granger Reed Owens D. Wayne Patton Karen A. Romeo

Sixth Judicial District

Jeffrey R. Wilson, Chief Judge Suzanne F. Carlson William L. Herringer Todd P. Norvell

Seventh Judicial District

J. Steven Patrick, Chief Judge Mary E. Deganhart Cory Jackson Steven L. Schultz Keri Yoder

Eighth Judicial District

Stephen E. Howard, Chief Judge
Susan Blanco
Carroll Michelle Brinegar
Julie K. Field
Thomas R. French
Stephen Jouard
Gregory M. Lammons
Deven R. Odell
Juan G. Villaseñor

Ninth Judicial District

James B. Boyd, Chief Judge Denise K. Lynch John F Neiley Anne Norrdin Christopher Seldin

Tenth Judicial District

Deborah R. Eyler, Chief Judge William Alexander Allison Ernst Thomas B. Flesher Kimberly Karn Jill S. Mattoon Larry C. Schwartz

Eleventh Judicial District

Patrick W. Murphy, Chief Judge Stephen A. Groome Ramsey L. Lama Lynette M. Wenner

Twelfth Judicial District

Pattie P. Swift, Chief Judge Martin A. Gonzales Michael A. Gonzales Amanda C.Hopkins

Thirteenth Judicial District

Michael K. Singer, Chief Judge Charles M. Hobbs Kevin Hoyer Carl S. McGuire, III

Fourteenth Judicial District

Michael A. O'Hara III, Chief Judge Shelley A. Hill Mary C. Hoak

Fifteenth Judicial District

Stanley A. Brinkley, Chief Judge Michael J. Davidson

Sixteenth Judicial District

Mark A. MacDonnell, Chief Judge Michael A. Schiferl Seventeenth Judicial District

Patrick T. Murphy, Chief Judge Emily Anderson, Chief Judge Jaclyn Brown Tomee Crespin Caryn Datz Katherine R. Delgado Sean Finn F. Michael Goodbee Sharon Holbrook Robert W. Kiesnowski, Ir. Priscilla Jeffrey Loew Rayna Gokli McIntyre Edward C. Moss Donald S. Ouick Roberto Ramirez Mark D. Warner

Eighteenth Judicial District

Michelle Amico, Chief Judge Andrea C. Baum Natalie T. Chase Phillip Douglass Patricia Herron Jeffrey K. Holmes Kurt A. Horton Gary M. Kramer Ben L. Leutwyler Robert R. Lung Cynthia D. Mares Fredrick T. Martinez Bonnie H.McLean Peter F. Michaelson Charles M. Pratt John E. Scipione Teresa Slade Michael Spear **David Stevens** Ryan J. Stuart Darren L. Vahle Elizabeth A. Weishaupl John Wheeler Shay Whitaker

Nineteenth Judicial District

James F. Hartmann, Chief Judge
W. Troy Hause
Julie Hoskins
Ryan Kamada
Timothy Kerns
Marcelo A. Kopcow
Shannon Lyons
Thomas J. Quammen
Elizabeth B. Strobel
Todd Taylor

Twentieth Judicial District

Ingrid S. Bakke, Chief Judge
Patrick Butler
Andrew Hartman
Judith LaBuda
Bruce Langer
Andrew MacDonald
Thomas F. Mulvahill
Nancy Salomone
Norma A. Sierra

Twenty-First Judicial District

Brian J. Flynn, Chief Judge Matthew D. Barrett Dick Gurley Gretchen Larson Valerie J. Robinson Lance Timbreza

Twenty-Second Judicial District

Douglas S. Walker, Chief Judge Todd J. Plewe

District Court

Colorado is sectioned into 22 Judicial Districts encompassing all 64 counties. Across the state, district boundaries are aligned with county lines – some districts include just one county, while others include as many as seven counties. Each district has at least one district court location. The Supreme Court Chief Justice appoints a Chief Judge for each district to serve as the Chief Judicial Officer. In addition, each district has at least one other district court judge who may preside in more than one district court within that judicial district, particularly in rural areas of the state. There were 192 district judges that served during Fiscal Year 2019.

District judges preside over felony criminal matters, civil claims in any amount, juvenile matters (including adoption, dependency and neglect matters, juvenile delinquency, and paternity actions), probate, mental health, divorce proceedings, and water cases. Additionally, district judges preside over jury trials, handle appeals from Colorado's municipal and county courts, and review decisions of administrative boards and agencies. District decisions may be appealed to the Colorado Court of Appeals and/or to the Colorado Supreme Court.

In Fiscal Year 2019, there were 224,014 case filings at the district court level (excluding water cases). Compared to Fiscal Year 2018, district court filings in Fiscal Year 2019 have decreased by 3.78 percent. The greatest area of decrease was in Civil filings, which decreased by 9.23 percent. Alternatively, Criminal filings increased by 3.33 percent.

Information specific to each of the 22 Judicial Districts, including contact information, is available at https://www.courts.state.co.us/Courts/District/Choose.cfm.

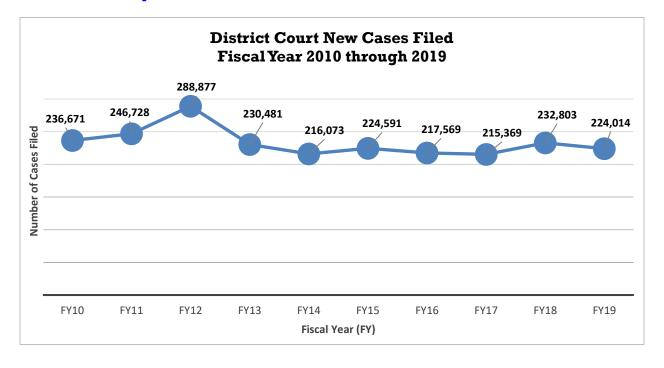
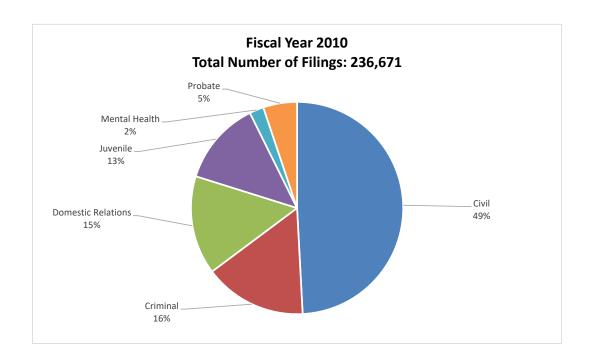


Chart 1 and Chart 2: District Case Filings Proportion of Cases by Class - Ten Year Comparison Fiscal Year 2010 and Fiscal Year 2019



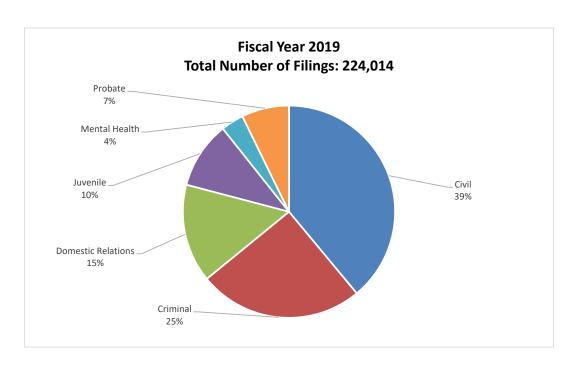


Table 12:
District Court Filings, Terminations, and Percent Change
Fiscal Year 2018 and Fiscal Year 2019

Filings	Filings Compared to Previous Year											
			Percent									
Case Class	FY18	FY19	Change									
Civil	96,176	87,295	-9.23%									
Criminal	54,479	56,292	3.33%									
Domestic Relations	34,357	33,610	-2.17%									
Juvenile	23,120	22,847	-1.18%									
Mental Health	7,933	7,779	-1.94%									
Probate	16,738	16,191	-3.27%									
Total	232,803	224,014	-3.78%									

Terminati	Terminations Compared to Previous Year											
			Percent									
Case Class	FY18	FY19	Change									
Civil	95,618	87,015	-9.00%									
Criminal	51,258	54,573	6.47%									
Domestic Relations	34,348	33,807	-1.58%									
Juvenile	22,072	21,620	-2.05%									
Mental Health	7,994	7,804	-2.38%									
Probate	16,751	16,116	-3.79%									
Total	228,041	220,935	-3.12%									

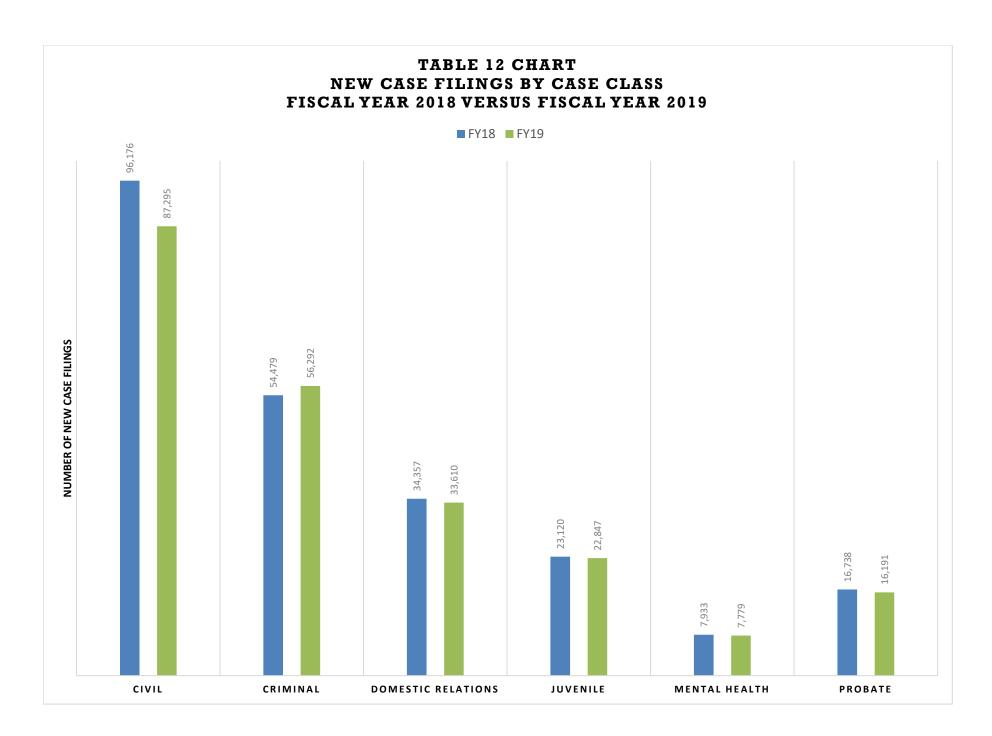


Table 13:
District Court Caseload
Fiscal Year 2010 to Fiscal Year 2019

Case Class	FY10	FY11	FY12	FY13	FY14	FY15	FY16	FY17	FY18	FY19
CIVIL										
New Cases Filed	116,346	125,597	169,055	108,634	96,325	101,112	88,277	80,632	96,176	87,295
Cases Terminated	117,836	126,804	169,186	111,606	97,728	101,355	88,758	80,917	95,618	87,015
CRIMINAL										
New Cases Filed	36,993	35,966	35,551	37,888	37,966	40,903	46,004	51,775	54,479	56,292
Cases Terminated	37,905	36,324	34,957	37,293	37,615	39,343	42,730	47,998	51,258	54,573
DOMESTIC RELATIONS										
New Cases Filed	35,624	36,009	35,434	34,630	34,907	34,841	34,966	35,057	34,357	33,610
Cases Terminated	34,965	35,748	35,683	34,593	35,067	34,352	34,877	34,799	34,348	33,807
JUVENILE										
New Cases Filed	30,360	29,958	28,731	27,296	24,600	24,681	24,324	23,339	23,120	22,847
Cases Terminated	29,855	29,326	26,462	26,951	23,866	23,274	22,518	21,722	22,072	21,620
MENTAL HEALTH										
New Cases Filed	5,159	5,543	6,064	6,480	7,072	7,326	7,689	7,947	7,933	7,779
Cases Terminated	5,127	5,483	5,744	6,531	7,072	7,408	7,731	7,905	7,994	7,804
PROBATE										
New Cases Filed	12,189	13,655	14,042	15,553	15,203	15,728	16,309	16,619	16,738	16,191
Cases Terminated	12,777	14,067	17,387	15,578	15,387	15,718	16,151	16,699	16,751	16,116
TOTAL										
New Cases Filed	236,671	246,728	288,877	230,481	216,073	224,591	217,569	215,369	232,803	224,014
Cases Terminated	238,465	247,752	289,419	232,552	216,735	221,450	212,765	210,040	228,041	220,935

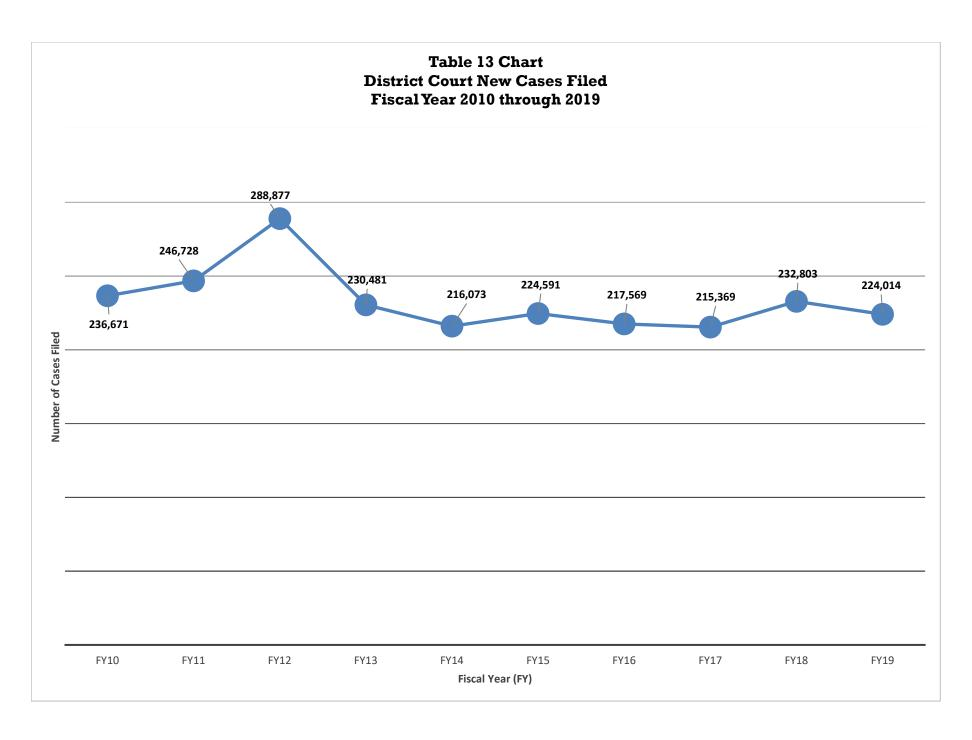


Table 14:
District Court Filings, Terminations, and Percent Change
Fiscal Year 2018 and Fiscal Year 2019

Judicial District		Filings		FY18 FY19 Change 20,586 20,135 -2.19% 37,034 33,763 -8.83% 2,881 2,728 -5.31% 3,808 3,434 -9.82% 1,238 1,287 3.96% 28,869 28,747 -0.42% 3,592 3,632 1.11% 2,801 2,463 -12.07% 3,866 3,927 1.58% 11,271 11,018 -2.24% 3,327 3,010 -9.53% 8,956 8,729 -2.53% 3,670 3,479 -5.20% 2,897 2,566 -11.43% 3,302 3,375 2.21% 2,138 1,910 -10.66% 896 1,008 12.50% 1,510 1,548 2.52% 22,193 21,939 -1.14%				
			Percent			Percent		
4	FY18	FY19	Change			Change		
1	21,117	19,941	-5.57%	·				
2	36,896	33,663	-8.76%	·	33,763	-8.83%		
Juvenile-2	2,869	2,973	3.62%	2,881	2,728	-5.31%		
Probate-2	3,668	3,425	-6.62%	3,808	3,434	-9.82%		
3	1,316	1,459	10.87%	1,238	1,287	3.96%		
4	29,994	29,732	-0.87%	28,869	28,747	-0.42%		
5	3,779	3,591	-4.97%	3,592	3,632	1.11%		
6	2,799	2,486	-11.18%	2,801	2,463	-12.07%		
7	3,890	3,916	0.67%	3,866	3,927	1.58%		
8	11,705	11,151	-4.73%	11,271	11,018	-2.24%		
9	3,389	3,232	-4.63%	3,327	3,010	-9.53%		
10	8,960	8,545	-4.63%	8,956	8,729	-2.53%		
11	3,624	3,755	3.61%	3,670	3,479	-5.20%		
12	2,802	2,599	-7.24%	2,897	2,566	-11.43%		
13	3,500	3,458	-1.20%	3,302	3,375	2.21%		
14	2,074	1,982	-4.44%	2,138	1,910	-10.66%		
15	967	1,013	4.76%	896	1,008	12.50%		
16	1,628	1,577	-3.13%	1,510	1,548	2.52%		
17	22,813	22,351	-2.03%	22,193	21,939	-1.14%		
18	33,405	32,025	-4.13%	32,702	31,669	-3.16%		
19	12,322	12,415	0.75%	11,649	11,964	2.70%		
20	10,300	9,831	-4.55%	10,005	9,933	-0.72%		
21	7,693	7,591	-1.33%	7,533	7,429	-1.38%		
22	1,293	1,303	0.77%	1,317	1,242	-5.69%		
State Total (a)	232,803	224,014	-3.78%	228,041	220,935	-3.12%		

^(a) Totals do not include Water Court.

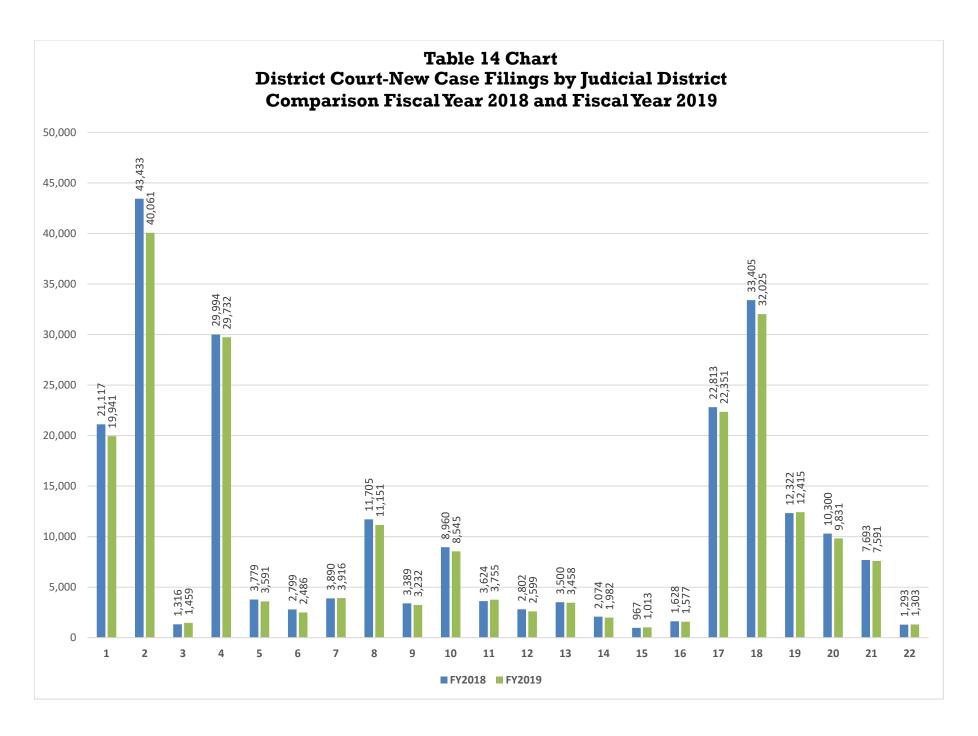


Table 15:
District Court Filings and Terminations
Fiscal Year 2019

		Crim	ninal	Ci	vil	Domestic	Relations	Juve	enile	Mental	Health	Pro	bate	То	tal
Judicial District	Court Location	Filings	Term.	Filings	Term.	Filings	Term.	Filings	Term.	Filings	Term.	Filings	Term.	Filings	Term
1	Gilpin	307	298	88	95	35	33	11	13	7	5	24	24	472	468
1	Jefferson	4,896	4,923	7,270	7,321	2,975	3,190	1,863	1,807	682	637	1,783	1,789	19,469	19,667
	Total	5,203	5,221	7,358	7,416	3,010	3,223	1,874	1,820	689	642	1,807	1,813	19,941	20,135
	Denver	7,342	7,510	21,782	21,799	4,539	4.454	n/a	n/a	n/a	n/a	n/a	n/a	33,663	33,763
2	Denver Juvenile	n/a	n/a	n/a	n/a	n/a	n/a	2,973	2,728	n/a	n/a	n/a	n/a	2,973	2,728
_	Denver Probate	n/a	n/a	n/a	n/a	n/a	n/a	n/a	n/a	1.468	1,473	1,957	1,961	3,425	3,434
	Total	7,342	7,510	21,782	21.799	4,539	4.454	2,973	2,728	1,468	1,473	1,957	1,961	40,061	39,925
	rotar	7,542	7,010	21,702	21,733	4,000	7,707	2,373	2,720	1,400	1,470	1,307	1,301	40,001	33,320
3	Huerfano	316	230	95	82	52	55	85	71	4	5	53	53	605	496
	Las Animas	306	305	239	214	113	92	127	113	11	11	58	56	854	791
	Total	622	535	334	296	165	147	212	184	15	16	111	109	1,459	1,287
4	El Paso	8,200	7,534	8,936	8,922	5,545	5,547	3,019	2,725	1,304	1,299	1,741	1,728	28,745	27,755
4	Teller	338	345	323	308	132	130	75	87	42	40	77	82	987	992
	Total	8,538	7,879	9,259	9,230	5,677	5,677	3,094	2,812	1,346	1,339	1,818	1,810	29,732	28,747
	Clear Creek	133	144	124	130	58	53	84	66	8	8	42	40	449	441
_	Eagle	367	325	929	979	253	241	85	84	26	24	125	121	1,785	1,774
5	Lake	72	108	90	85	43	48	46	38	2	2	20	22	273	303
	Summit	362	362	469	487	118	132	53	49	19	19	63	65	1,084	1,114
	Total	934	939	1,612	1,681	472	474	268	237	55	53	250	248	3,591	3,632
	Archuleta	150	158	211	198	80	77	43	37	6	6	64	68	554	544
6	La Plata	654	649	643	621	279	289	107	113	54	54	156	155	1,893	1,881
•	San Juan	7	6	28	27	2	209	0	1	0	0	2	2	39	38
	Total	811	813	882	846	361	368	150	151	60	60	222	225	2,486	2,463
	Dalta	404	369	338	348	214	211	100	102	12	6	155	159	4 000	4.405
	Delta Gunnison	119	369 117	338 207	348 231	214 79	82	20	24	7	8	51	44	1,223 483	1,195 506
	Hinsdale	2	2	13	12	4	62 5	0	1	0	0	8	6	27	26
7	Montrose	613	635	442	434	309	322	233	205	24	22	124	118	1.745	1,736
	Ouray	24	30	60	65	21	24	9	6	1	1	124	15	134	1,736
	San Miguel	65	73	169	171	37	44	14	17	2	2	17	16	304	323
	Total	1,227	1,226	1,229	1,261	664	688	376	355	46	39	374	358	3,916	3,927
		04	0.4	40	45	40	-	0			0	45	4.4		
8	Jackson	21	21	13	15	10	7	3	4	0	0	15	14	62	61
	Larimer <i>Total</i>	3,223 3,244	3,159 3,180	3,536 <i>3,54</i> 9	3,521 3,536	1,817 <i>1,827</i>	1,821 1,828	1,150 <i>1,15</i> 3	1,109 1,113	513 <i>513</i>	518 <i>518</i>	850 865	829 843	11,089 <i>11,151</i>	10,957 11,018
			,	,	ŕ		,		,						
	Garfield	712	521	883	878	387	400	191	167	18	20	123	116	2,314	2,102
9	Pitkin	122	91	380	384	92	96	18	18	7	5	69	73	688	667
	Rio Blanco	59	67	76	77	34	39	26	24	4	3	31	31	230	241
	Total	893	679	1,339	1,339	513	535	235	209	29	28	223	220	3,232	3,010
10	Pueblo	2,574	2,638	2,454	2,478	1,231	1,252	1,225	1,281	389	391	672	689	8,545	8,729
	Chaffee	248	269	203	203	116	110	56	65	21	20	87	85	731	752
11	Custer	62	60	62	65	32	31	27	27	3	3	19	15	205	201
	Fremont	724	645	761	562	298	287	241	240	36	40	175	175	2,235	1,949
	Park	93	96	229	235	92	91	50	44	8	9	112	102	584	577
	Total	1,127	1,070	1,255	1,065	538	519	374	376	68	72	393	377	3,755	3,479

Table 15:
District Court Filings and Terminations
Fiscal Year 2019

		Crin	ninal	Ci	vil	Domestic	Relations	Juve	enile	Mental	Health	Pro	bate	To	tal
Judicial District	Court Location	Filings	Term.	Filings	Term.	Filings	Term.	Filings	Term.	Filings	Term.	Filings	Term.	Filings	Term
	Alamosa	400	425	216	193	169	182	178	159	21	21	57	53	1,041	1,033
	Conejos	178	216	86	82	54	60	60	62	3	3	33	37	414	460
	Costilla	93	92	56	46	26	28	37	37	5	2	109	91	326	296
12	Mineral	11	6	13	13	2	3	2	1	3	3	12	13	43	39
	Rio Grande	194	161	108	112	83	82	75	80	20	19	53	53	533	507
	Saguache	70	53	76	79	36	43	24	23	10	12	26	21	242	231
	Total	946	953	555	525	370	398	376	362	62	60	290	268	2,599	2,566
	iotai	340	900	333	323	370	390	370	302	02	00	290	200	2,099	2,300
	Kit Carson	83	105	65	64	52	46	42	42	11	11	40	35	293	303
	Logan	581	429	275	248	126	107	152	136	31	33	72	69	1,237	1,022
			443	320	321	230	220	149		25	30	104			
13	Morgan	357							145				176	1,185	1,335
	Phillips	32	16	42	44	12	15	13	16	4	4	26	24	129	119
	Sedgwick	24	30	24	23	18	18	12	12	1	1	19	18	98	102
	Washington	52	37	53	52	29	30	30	23	3	6	37	41	204	189
	Yuma	77	60	112	112	41	43	29	30	3	4	50	56	312	305
	Total	1,206	1,120	891	864	508	479	427	404	78	89	348	419	3,458	3,375
	Grand	161	130	236	218	73	52	18	17	8	10	54	53	550	480
14	Moffat	251	264	185	184	97	107	70	75	3	3	71	73	677	706
	Routt	180	155	340	335	120	116	36	39	5	5	74	74	755	724
	Total	592	549	761	737	290	275	124	131	16	18	199	200	1,982	1,910
	Baca	30	36	34	32	19	19	12	9	4	4	40	35	139	135
	Cheyenne	18	20	21	24	15	14	5	1	1	1	22	23	82	83
15	Kiowa	5	8	10	8	6	6	13	14	1	1	22	22	57	59
	Prowers	350	343	102	114	111	109	104	109	5	4	63	52	735	731
	Total	403	407	167	178	151	148	134	133	11	10	147	132	1,013	1,008
	Bent	137	177	70	78	44	49	33	38	2	5	29	20	315	367
16		96	72	102	92	26	22	44	36	3	3	21		292	246
10	Crowley												21	_	
	Otero	361	342	197	188	126	127	179	175	30	27	77	76	970	935
	Total	594	591	369	358	196	198	256	249	35	35	127	117	1,577	1,548
17	Adams	5,246	4,992	8,224	8,253	2,978	2,901	1,945	1,882	558	600	1,099	1,099	20,050	19,727
	Broomfield	505	473	1,076	1,030	357	354	156	148	36	38	171	169	2,301	2,212
	Total	5,751	5,465	9,300	9,283	3,335	3,255	2,101	2,030	594	638	1,270	1,268	22,351	21,939
	Arapahoe	4,004	3,736	10,418	10,460	3,281	3,305	2,219	2,213	916	949	1,630	1,626	22,468	22,289
40	Douglas	1,304	1,306	3,706	3,636	1,578	1,586	1,076	1,032	245	241	639	577	8,548	8,378
18	Elbert	105	104	291	289	136	123	54	52	15	15	62	64	663	647
	Lincoln	154	161	79	85	29	32	41	32	6	6	37	39	346	355
	Total	5,567	5,307	14,494	14,470	5,024	5,046	3,390	3,329	1,182	1,211	2,368	2,306	32,025	31,669
19	Weld	3,204	2,947	3,978	4,028	1,913	1,980	1,961	1,687	259	249	1,100	1,073	12,415	11,964
.5	vveiu	5,204	2,371	5,370	7,020	1,313	1,300	1,301	1,007	203	<i>∟</i> ⊣3	1,100	1,010	12,413	11,304
20	Boulder	2,559	2,652	3,533	3,473	1,432	1,525	910	846	480	484	917	953	9,831	9,933
21	Mesa	2,454	2,426	1,871	1,833	1,211	1,164	1,093	1,053	370	366	592	587	7,591	7,429
	Dolores	14	12	46	48	12	15	7	9	0	0	21	21	100	105
22	Montezuma	487	454	277	271	171	159	134	121	14	13	120	119	1,203	1,137
	Total	501	466	323	319	183	174	141	130	14	13	141	140	1,303	1,137
	ate Total	56.292	54,573	87,295	87.015	33,610	33,807	22.847	21,620	7,779	7,804	16,191	16,116	224.014	220,935

Table 16: Number of Court and Jury Trials Held in District Court Fiscal Year 2019

		Crin	ninal	Ci	vil	Juve	enile	То	tal
leadinini		Court	Jury	Court	Jury	Court	Jury	Court	Jury
Judicial District	Court Location		Trials	Trials	Trials	Trials	Trials	Trials	Trials
1	Gilpin		4	1	0	1	0	3	4
	Jefferson		123	38	16	22	0	62	139
	Total	3	127	39	16	23	0	65	143
2	Denver	2	132	49	61	0	0	51	193
	Denver Juvenile	0	0	0	0	30	6	30	6
	Total	2	132	49	61	30	6	81	199
			4		0	•	0		_
3	Huerfano		1	0	0	0	0	0	1
	Las Animas <i>Total</i>	0	0 1	2 2	1 1	0 <i>0</i>	0 <i>0</i>	2 2	1 2
	iotai	U	1	2	1	U	U	2	2
4	El Paso	3	218	13	31	18	5	34	254
	Teller		7	2	0	1	0	3	7
	Total		225	_ 15	31	19	5	37	261
5	Clear Creek		2	1	0	2	0	3	2
	Eagle	0	7	1	3	1	0	2	10
	Lake	1	2	0	0	2	0	3	2
	Summit		4	2	0	0	0	2	4
	Total	1	15	4	3	5	0	10	18
6	Archuleta	0	3	1	0	0	0	1	3
· ·	La Plata		12	1	1	2	0	3	13
	San Juan		0	0	0	0	0	0	0
	Total	Ö	15	2	1	2	Ö	4	16
7	Delta	0	5	4	0	0	0	4	5
	Gunnison		1	1	1	0	0	2	2
	Hinsdale		0	0	0	0	0	0	0
	Montrose		6	3	2	0	0	4	8
	Ouray		0	1	0	0	0	1	0
	San Miguel		1	0	0	0	0	0	1
	Total	2	13	9	3	0	0	11	16
8	Jackson	0	0	0	0	0	0	0	0
	Larimer	1	37	13	16	7	1	21	54
	Total		37	13	16	7	1	21	54
	Garfield		11	1	3	2	0	4	14
9	Pitkin		1	5	3	0	0	5	4
	Rio Blanco		1	0	0	0	1	0	2
	Total	1	13	6	6	2	1	9	20
10	Pueblo	0	38	4	6	12	0	16	44
44	Chaffaa	_	1	4	4	0	0	4	F
11	Chaffee Custer		4	1 0	1 0	0	0	1 0	5 1
	Custer Fremont		0 6	3	1	0 1	1 1	4	1 8
	Park		1	3 1	1	1	0	2	2
	Total		11	5	3	2	2	7	16
	i Otai	ı	, ,	J	3	_	~	,	10

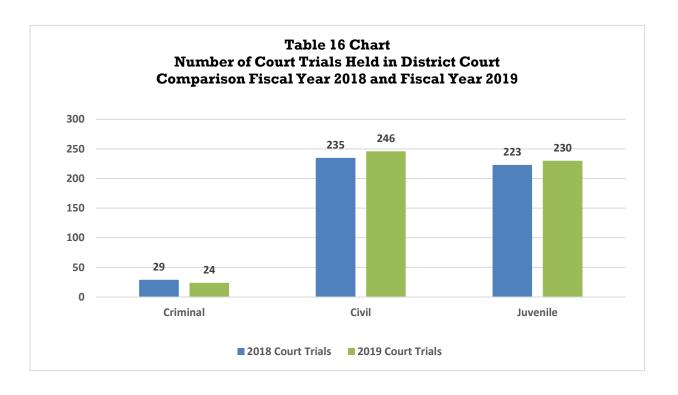
Table 16: Number of Court and Jury Trials Held in District Court Fiscal Year 2019

		_								
District										
12				_		-		_		_
Conejos	District	Court Location	Irials							
Conejos	40			_			_		_	_
Costilla	12									
Mineral 0			_					-	_	
Rio Grande 0			_							
Saguache 1			_	-						
Total 1			-	4				-		
Logan Morgan		_	1	17	0	1	10	3	11	21
Logan Morgan										
Morgan Phillips 0	13									
Phillips Sedgwick O		_								
Sedgwick Washington										
Washington O										
Yuma 70 10 0 0 1 0 1 0 1 1					-				-	
Total		_						-	-	
14			_							
Moffat Routt Routt Routt Routt Routt Route Rou										
Routt Total O 7 1 O 2 O 3 7 7 7 7 7 7 7 7 7	14				1	0	0	0	1	
Total O			_		-				=	
15			_	-						
Cheyenne Niowa N		Total	0	17	3	0	2	0	5	17
Cheyenne Niowa N	15	Raca	n	1	Λ	Λ	0	0	0	1
Nicota Prowers O O D D D D D D D D	10									
Prowers O 2 2 0 0 0 2 2 2 1 1 1 1 1 1 1										
16			_							
Crowley O O O O O O O O O		Total	0	4	3	0	0	1	3	5
Crowley O O O O O O O O O										
Otero Total 1 4 0 0 0 0 1 4 17 Adams Broomfield 0 88 16 23 25 5 41 116 Broomfield Total 0 10 0 2 0 0 0 12 Total 0 98 16 25 25 5 41 128 18 Arapahoe Douglas O 30 9 12 3 0 12 42 Elbert O 5 0 0 0 0 0 0 12 42 Elbert Douglas O 30 9 12 3 0 12 42 Elbert Lincoln O 7 1 0 0 0 0 1 7 Total 1 160 45 45 52 4 98 209 19 Weld 1 64 11 11 9 0 21 75 20 <th>16</th> <th></th> <th></th> <th></th> <th></th> <th></th> <th></th> <th></th> <th></th> <th></th>	16									
Total			_						_	
17										
Broomfield 0		lotai	,	4	1	U	U	U	2	4
Broomfield 0	17	Adams	0	88	16	23	25	5	41	116
18		Broomfield							0	
Douglas Douglas Elbert Douglas Elbert Douglas Elbert Douglas Douglas Elbert Douglas Elbert Douglas Douglas Elbert Douglas Douglas Douglas Elbert Douglas D		Total	0	98	16	25	25	5	41	128
Douglas Douglas Elbert Douglas Elbert Douglas Elbert Douglas Douglas Elbert Douglas Elbert Douglas Douglas Elbert Douglas Douglas Douglas Elbert Douglas D										
Elbert 0 5 0 0 0 0 0 5 1 7 1 0 0 0 0 1 7 7 1 1 1 1 1 1 1	18									
Lincoln 0 7 1 0 0 0 1 7 7 1 10 10										
Total 1 160 45 45 52 4 98 209 19 Weld 1 64 11 11 9 0 21 75 20 Boulder 0 35 9 15 9 2 18 52 21 Mesa 6 65 4 2 14 3 24 70 22 Dolores Montezuma Montezuma Total 0 0 0 1 0 Montezuma Total 0 5 0 0 1 0 1 5										
19 Weld 1 64 11 11 9 0 21 75 20 Boulder 0 35 9 15 9 2 18 52 21 Mesa 6 65 4 2 14 3 24 70 22 Dolores Montezuma O 5 0 1 0 0 1 0 Montezuma Total 0 5 1 0 1 0 2 5									-	
20 Boulder 0 35 9 15 9 2 18 52 21 Mesa 6 65 4 2 14 3 24 70 22 Dolores Montezuma O 5 0 1 0 0 1 0 Montezuma Total 0 5 1 0 1 0 2 5		70147	,	, 00	,0	,0	02	,		200
21 Mesa 6 65 4 2 14 3 24 70 22 Dolores Montezuma Total 0 0 1 0 0 1 0 Montezuma Total 0 5 0 0 1 0 1 5 Total 0 5 1 0 1 0 2 5	19	Weld	1	64	11	11	9	0	21	75
21 Mesa 6 65 4 2 14 3 24 70 22 Dolores Montezuma Total 0 0 1 0 0 1 0 Montezuma Total 0 5 0 0 1 0 1 5 Total 0 5 1 0 1 0 2 5										
Dolores 0 0 1 0 0 0 1 0 0 Montezuma 0 5 0 0 1 0 1 5 1 0 1 0 2 5	20	Boulder	0	35	9	15	9	2	18	52
Dolores 0 0 1 0 0 0 1 0 0 Montezuma 0 5 0 0 1 0 1 5 1 0 1 0 2 5				2-		_		_		
Montezuma 0 5 0 0 1 0 1 5 Total 0 5 1 0 1 0 2 5	21	Mesa	6	65	4	2	14	3	24	70
Montezuma 0 5 0 0 1 0 1 5 Total 0 5 1 0 1 0 2 5	22	Doloroo	0	Ω	1	0	0	0	4	0
Total 0 5 1 0 1 0 2 5										
	St	ate Total	24	1,110	246	247	230	35	500	1,392

Table 16 Chart

Number of Court and Jury Trials Held in District Court

Comparison Fiscal Year 2018 and Fiscal Year 2019



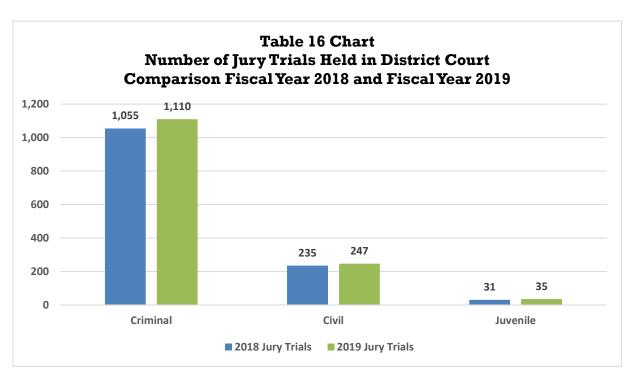


Table 17:
District Court Civil Filings by Case Type
Fiscal Year 2019

Judicial District	Court Location		Breach of Warranty	County Court Counter Claim	Condemnation	Confirm Arbitration Award	Conservation Easments	County Court or Municipal Appeal	Declaratory Judgment	Determination of Interests	Disclaimer	Distraint Warrant
	Gilpin	2	0	1	0	0	0	5	1	0	0	56
1	Jefferson	261	4	0	8	1	0	53	21	1	0	
•												5,151
	Total	263	4	1	8	1	0	58	22	1	0	5,207
2	Denver	582	9	14	1	29	0	91	119	0	0	16,472
	Huerfano	2	0	0	0	0	0	1	4	0	0	35
3	Las Animas	10	0	0	2	0	0	1	5	1	0	117
	Total	12	0	0	2	0	0	2	9	1	0	152
			-	-	_	-	-	_	-	•	-	
	El Paso	315	4	32	1	1	0	76	26	2	0	5,699
4	Teller	3	1	0	0	0	0	9	4	2	0	202
	Total	318	5	32	1	1	0	85	30	4	0	5,901
	Clear Creek	2	0	0	0	0	0	2	0	2	0	83
	Eagle	24	0	0	2	0	0	6	11	0	0	597
5		2		1	0	0	0			0	0	
5	Lake		0					2	1			65
	Summit	8	0	0	0	0	0	3	5	0	0	320
	Total	36	0	1	2	0	0	13	17	2	0	1,065
	Archuleta	6	0	0	0	0	0	1	12	0	0	110
	La Plata	20	0	0	1	0	0	5	3	0	0	402
6	San Juan	0	0	0	0	0	0	0	0	0	0	24
				0		0						
	Total	26	0	U	1	U	0	6	15	0	0	536
	Delta	9	1	0	0	0	0	2	4	0	0	211
	Gunnison	7	0	0	0	0	0	5	3	0	0	135
	Hinsdale	0	0	0	0	0	0	0	1	0	0	9
7	Montrose	7	2	0	0	0	0	10	4	0	0	269
	Ouray	1	1	0	0	0	0	1	1	0	0	30
	San Miguel	2	0	0	0	0	0	4	6	0	0	112
	Total	26	4	0	0	0	o	22	19	o	0	766
	Jackson	0	0	0	0	0	0	0	0	0	0	7
8		133		0	12	0	0	30		1	0	2,364
	Larimer		3						17			
	Total	133	3	0	12	0	0	30	17	1	0	2,371
	Garfield	22	0	0	0	0	0	6	6	0	0	641
9	Pitkin	23	0	0	2	0	0	7	4	0	0	233
9	Rio Blanco	1 1	1	0	0	0	0	1	0	0	0	52
	Total	46	1	0	2	0	0	14	10	0	0	926
				-	_	-	-			-	-	
10	Pueblo	41	0	0	0	0	0	25	4	4	0	1,571
	Chaffee	9	0	0	0	0	0	0	3	0	0	98
	Custer	1	0	0	0	0	0	2	0	0	0	32
11	Fremont	10	0	2	0	0	0	13	6	0	0	281
	Park	6	0	0	0	1	0	4	0	0	0	140
	Total	26	0	2	0	1	0	19	9	0	0	551
	iotai	l ∠o	U	2	U	7	U	19	9	U	U	557

Table 17:
District Court Civil Filings by Case Type
Fiscal Year 2019

			Foreclosure	Forcible			Goods				
Judicial		Employment	Other Than	Entry and	Foreign		Sold and	Injunctive	Landlord-		
District	Court Location	Discrimination	Rule 120	Detainer	Judgment	Fraud	Delivered	Relief	Tenant	Lien	Malpractice
	Gilpin	0	1	1	1	0	0	0	0	0	0
1	Jefferson	4	61	47	42	13	6	18	5	1	15
	Total	4	62	48	43	13	6	18	5	1	15
2	Denver	23	75	88	60	68	97	120	63	5	98
	Huerfano	0	0	3	0	1	0	0	0	0	0
3	Las Animas	0	1	0	0	1	0	2	0	0	0
	Total	0	1	3	0	2	0	2	0	0	0
	El Paso	8	73	35	62	13	15	31	3	1	16
4	Teller	0	3	2	1	0	0	5	0	0	0
	Total	8	76	37	63	13	15	36	3	1	16
	rotar	Ŭ	, •	0,	•	, ,	,,	-	Ü	,	, ,
	Clear Creek	0	1	0	0	0	0	1	0	0	0
	Eagle	0	59	4	6	2	2	6	0	0	0
5	Lake	0	0	0	0	0	0	0	0	0	0
	Summit	0	12	1	2	0	1	3	1	1	1
	Total	0	72	5	8	2	3	10	1	1	1
	Archuleta	1	27	2	2	0	0	2	0	0	0
6	La Plata	0	3	2	10	1	0	7	1	0	2
•	San Juan	0	0	0	0	0	0	0	0	0	0
	Total	1	30	4	12	1	0	9	1	0	2
	Delta	0	5	1	3	0	2	2	0	0	0
	Gunnison	0	5	0	1	1	0	2	0	0	1
	Hinsdale	0	0	0	0	0	0	0	0	0	0
7	Montrose	0	4	2	3	2	0	3	0	0	3
	Ouray	1	3	0	1	0	1	0	0	0	0
	San Miguel	0	3	0	0	2	0	3	0	0	1
	Total	0	20	3	8	5	3	10	0	0	5
	Jackson	0	0	0	0	0	0	0	0	0	0
8	Larimer	4	27	7	15	10	5	25	1	5	10
	Total	4	27	7	15	10	5	25	1	5	10
	Garfield	1	6	1	7	1	2	2	1	0	0
9	Pitkin	1	5	5	2	3	0	0	0	1	0
	Rio Blanco	0	0	0	0	1	0	0	0	0	0
	Total	2	11	6	9	5	2	2	1	1	0
10	Pueblo	1	7	5	8	4	2	16	1	1	9
	Chaffee	0	1	0	2	1	0	3	0	0	1
	Custer	1	0	0	2	0	0	2	0	0	0
11	Fremont	0	3	2	3	4	0	8	0	0	0
	Park	0	5	1	1	1	0	2	0	0	0
	Total	0	9	3	8	6	0	15	0	0	1

Table 17:
District Court Civil Filings by Case Type
Fiscal Year 2019

				Motion to Approve Transfer of					Out of		Personal Injury -
Judicial District	Court Location	Mechanics Lien	Money	Structured Settlement	Name Change	Negligence	Note	Other	State Subpoena	Personal Injury	Motor Vehicle
	Gilpin	0	3	0	0	0	0	1	0	2	2
1	Jefferson	31	395	9	38	49	9	112	37	83	326
	Total	31	398	9	38	49	9	113	37	85	328
2	Denver	131	358	20	85	109	102	154	185	225	1,072
	Huerfano	1	6	3	0	0	0	5	1	1	5
3	Las Animas	0	11	0	5	0	0	8	0	2	2
	Total	1	17	3	5	0	0	13	1	3	7
	El Paso	28	481	23	37	43	7	177	51	110	556
4	Teller	1	9	1	0	3	1	13	2	3	8
	Total	29	490	24	37	46	8	190	53	113	564
	Clear Creek	0	4	1	0	0	0	2	1	3	7
	Eagle	7	30	1	1	8	0	38	12	10	5
5	Lake	0	6	0	0	0	0	4	0	1	1
	Summit	7	30	0	0	4	0	6	4	18	8
	Total	14	70	2	1	12	0	50	17	32	21
	Archuleta	2	6	0	1	2	0	1	0	1	1
6	La Plata	0	37	4	4	7	1	18	13	10	11
•	San Juan	0	0	0	0	0	0	0	0	0	0
	Total	2	43	4	5	9	1	19	13	11	12
	Delta	0	24	1	3	2	0	1	0	1	5
	Gunnison	2	12	0	0	1	0	7	1	1	0
	Hinsdale	0	0	0	0	0	0	1	0	0	0
7	Montrose	1	32	1	3	2	2	16	2	3	4
	Ouray	1	1	0	0	0	1	1	2	1	1
	San Miguel	2	5	0	0	2 7	0	4	1	2	6
	Total	6	74	3	6	/	3	30	6	8	16
	Jackson	0	1	0	0	0	0	1	0	0	0
8	Larimer	13	184	9	37	30	5	49	20	45	182
	Total	13	185	9	37	30	5	50	20	45	182
	Garfield	5	56	3	3	5	0	7	6	3	12
9	Pitkin	5	20	0	1	7	0	12	9	9	3
Ū	Rio Blanco	0	3	0	0	0	0	0	0	0	0
	Total	10	79	3	4	12	0	19	15	12	15
10	Pueblo	7	128	4	22	8	3	34	4	33	147
	Chaffee	1	10	0	1	3	0	8	1	4	5
	Custer	0	3	0	0	1	0	5	0	0	0
11	Fremont	1	31	1	0	4	0	14	4	5	11
	Park	0	5	2	0	6	0	3	1	4	5
	Total	2	49	3	1	14	0	30	6	13	21

Table 17:
District Court Civil Filings by Case Type
Fiscal Year 2019

		Petition to	Petition to						Review -			
		Seal	Seal						Other Local		Rule 106 -	Rule 120
Judicial District	Count Lagation	Criminal Conviction	Criminal Record	Property	Protection Order	Public	Public	Danlavin	Government /		Writs /	Deed of
DISTRICT	Court Location Gilpin		2	Damage 0	0	Nuisance 0	Utilities 0	Replevin	Person 2	4	Contempt	Trust 1
1	Jefferson	II.	24	5	0	1	0	1 28	13	4 25	1 7	308
•	Total	34 34	24 26	5 5	0	1	0	20 29	15 15	25 29	8	309
	Total	34	20	3	U	,	U	29	73	29	O	309
2	Denver	97	122	2	5	138	2	54	67	24	46	376
	Huerfano	1	1	0	0	0	0	0	0	7	0	15
3	Las Animas	0	14	1	0	0	0	4	0	7	10	23
	Total	1	15	1	0	0	0	4	0	14	10	38
	El Paso	II.	38	2	0	72	0	43	12	27	26	717
4	Teller	II.	0	2	0	1	0	2	1	1	0	41
	Total	16	38	4	0	73	0	45	13	28	26	758
	Clear Creek	0	0	0	0	0	0	0	0	2	1	12
	Eagle	1	5	1	0	0	0	2	3	30	1	50
5	Lake	1	0	0	0	0	0	0	0	4	0	2
	Summit		2	0	0	0	0	1	2	4	1	20
	Total	5	7	1	0	0	0	3	5	40	3	84
	Archuleta	0	0	0	1	5	0	1	0	12	0	14
	La Plata		5	1	0	0	0	2	4	13	1	45
6	San Juan	0	0	0	0	0	0	1	0	2	0	0
	Total	7	5	1	1	5	0	4	4	27	1	77
		_				_	_	_	_	_	_	
	Delta	0	1	1	1	0	0	3	0	2	2	44
	Gunnison Hinsdale		13 0	0	0	0 0	0 0	0 0	0	3 1	0 0	3 0
7	Montrose	1	2	0	1	0	0	2	1	11	0	45
•	Ouray	1	1	0	0	0	0	0	0	1	1	8
	San Miguel	II.	5	0	1	0	0	0	0	1	0	7
	Total	6	22	1	3	0	o	5	1	19	3	107
8	Jackson		0 30	0 3	0 0	0 21	0 0	0 24	0	0	0 5	4 129
0	Larimer <i>Total</i>	19 19	30	3	0	21	0	24 24	15 15	16 16	5 5	133
	rotar	19	30	3	U	21	U	24	75	70	3	755
	Garfield	4	2	1	0	0	0	6	3	1	4	62
9	Pitkin		4	1	0	0	0	0	0	6	1	14
Ū	Rio Blanco		1	0	0	0	0	1	0	1	0	14
	Total	5	7	2	0	0	0	7	3	8	5	90
10	Pueblo	13	18	2	0	1	0	11	5	21	5	273
	Chaffee	1	4	0	0	0	0	0	0	3	12	2
	Custer	II.	0	0	0	0	0	1	0	2	0	7
11	Fremont		4	0	1	0	0	7	0	9	67	59
	Park	1	2	0	0	0	0	2	1	9	0	26
	Total	5	10	0	1	0	0	10	1	23	79	94

Table 17:
District Court Civil Filings by Case Type
Fiscal Year 2019

Judicial District	Court Location	Services Rendered	Sexual Harassment	Special District	Specific Performance	Unemployment Compensation	Wages	Workman's Compensation	Writ of Habeas Corpus	Wrongful Death	Wrongful Death – Motor Vehicle	Total	Total minus Distrant and Rule 120 Cases
District								•					
1	Gilpin	0	0	0	0	0	0	0	0	1	0	88	31
,	Jefferson	6	1	3	1	0	4	0	1	8	0	7,270	1,811
	Total	6	1	3	1	0	4	0	1	9	0	7,358	1,842
2	Denver	180	1	14	10	0	44	104	17	16	8	21,782	4,934
	Huerfano	0	0	0	0	0	1	0	0	2	0	95	45
3	Las Animas	0	0	0	0	0	0	0	11	0	1	239	99
	Total	Ö	Ö	Ö	Ö	Ö	1	Ö	11	2	1	334	144
		·	·	•	ŭ	·	•	· ·	• • •	-	•		
	El Paso	3	0	11	1	1	5	1	21	12	2	8,936	2,520
4	Teller	0	0	1	0	0	0	0	0	1	0	323	80
	Total	3	o	12	1	1	5	1	21	13	2	9,259	2,600
	Total	5	U	12	,	,	J	,	21	10	-	3,203	2,000
	Clear Creek	0	0	0	0	0	0	0	0	0	0	124	29
	Eagle	0	0	1	1	0	2	0	1	0	0	929	282
5	Lagie	0	0	0	0	0	0	0	0	0	0	90	23
J	Summit	0	0	1	0	0	0	0	0	0	0	469	129
	Total	0	0	2	1	0	2	0	1	0	0		463
	Total	U	U	2	1	U	2	U	ı	U	U	1,612	463
	Archuleta	0	0	0	0	0	1	0	0	0	0	211	87
			0										
6	La Plata	0		0	0	0	1	0	0	2	0	643	196
	San Juan	0	0	0	1	0	0	0	0	0	0	28	4
	Total	0	0	0	1	0	2	0	0	2	0	882	287
	Delta	0	0	1	0	0	0	0	4	2	0	338	83
	Gunnison	0	0	1	0	0	2	0	0	0	0	207	69
	Hinsdale	0	0	1	0	0	0	0	0	0	0	13	4
7	Montrose	0	0	0	0	0	0	0	0	0	1	442	128
	Ouray	0	0	0	0	0	0	0	0	0	0	60	22
	San Miguel	0	0	0	0	0	0	0	0	0	0	169	50
	Total	0	0	3	0	0	2	0	4	2	1	1,229	356
	Jackson	0	0	0	0	0	0	0	0	0	0	13	2
8	Larimer	2	0	13	0	1	9	0	0	4	2	3,536	1,043
	Total	2	0	13	0	1	9	0	0	4	2	3,549	1,045
	Garfield	0	0	0	0	0	0	2	2	0	0	883	180
9	Pitkin	0	0	0	0	0	0	0	1	0	0	380	133
9	Rio Blanco	0	0	0	0	0	0	0	0	0	0	76	10
	Total	0	0	0	0	0	0	2	3	0	0	1,339	323
10	Pueblo	1	0	5	0	0	2	0	0	7	1	2,454	610
	Chaffee	0	0	0	0	0	0	0	20	0	0	202	402
	Chaffee	0	0	0	0	0	0	0	30	0	0	203	103
44	Custer	0	0	0	0	0	0	0	2	0	0	62	23
11	Fremont	0	0	0	0	0	2	0	204	3	0	761	421
	Park	0	0	0	0	0	0	0	0	1	0	229	63
	Total	0	0	0	0	0	2	0	236	4	0	1,255	609

Table 17:
District Court Civil Filings by Case Type
Fiscal Year 2019

Judicial District	Court Location	Breach of Contract	Breach of Warranty	County Court Counter Claim	Condemnation	Confirm Arbitration Award	Conservation Easments	County Court or Municipal Appeal	Declaratory Judgment	Determination of Interests	Disclaimer	Distraint Warrant
	Alamosa	7	0	0	0	0	0	4	2	0	0	113
	Conejos	4	0	0	0	0	0	1	1	0	0	55
	Costilla	2	0	0	0	0	0	4	1	0	0	25
12	Mineral	2	0	0	0	0	0	0	0	0	0	5
	Rio Grande	2	0	0	0	0	0	1	1	0	0	67
	Saguache	2	0	0	0	0	0	2	0	0	0	37
	Total	19	0	0	0	0	0	12	5	0	0	302
	Kit Carson	5	0	0	0	0	0	0	0	0	0	33
	Logan	4	0	0	0	Ö	0	1	5	0	0	105
	Morgan	6	0	0	0	0	0	2	2	0	0	215
40	Phillips	2	0	0	0	0	0	1	0	0	0	28
13	Sedgwick	0	0	0	0	0	0	2	0	0	0	12
	Washington	4	0	0	0	0	0	0	0	0	0	29
	Yuma	2	0	0	0	0	0	1	2	0	0	83
	Total	23	0	0	0	0	0	7	9	0	0	505
	Grand	6	1	0	0	0	0	4	2	2	0	143
14	Moffat	1	0	0	0	0	0	3	1	0	0	137
	Routt	10	2	0	0	0	0	3	4	0	0	206
	Total	17	3	0	0	0	0	10	7	2	0	486
	Baca	1	0	0	0	0	0	2	0	0	0	13
	Cheyenne	0	0	0	0	0	0	0	0	0	0	9
15	Kiowa	0	0	0	0	0	0	0	0	0	0	4
.0	Prowers	4	0	0	0	0	0	2	1	0	0	64
	Total	5	Ö	Ö	o	ō	Ö	4	1	Ö	Ö	90
	Bent	2	0	0	1	0	0	1	0	1	0	36
16	Crowley	0	0	0	0	0	0	2	0	0	0	30
10	Otero	3	0	0	2	0	0	1	0	0	0	101
	Total	5	0	0	3	0	0	4	0	1	0	167
			_									
17	Adams	212	2	8	6	1	0	48	16	3	0	6,107
17	Broomfield Total	29 241	0 2	2 10	0 6	284 285	0 <i>0</i>	5 53	5 21	0 3	0 <i>0</i>	520 6,627
	iotai	241	2	10	б	205	U	53	21	3	U	0,027
	Arapahoe	330	10	1	2	3	0	86	33	2	0	7,231
	Douglas	135	1	0	3	3	0	13	16	1	0	2,451
18	Elbert	7	0	0	6	0	0	0	2	0	0	192
	Lincoln	3	0	0	0	0	0	0	0	0	0	41
	Total	475	11	1	11	6	0	99	51	3	0	9,915
19	Weld	108	1	4	71	1	0	37	18	1	0	2,823
0.0	5	450	4	,		,	•	47	47		•	0.004
20	Boulder	158	1	4	1	1	0	47	17	1	0	2,234
21	Mesa	38	0	2	1	1	0	26	13	0	0	1,192
	Dolores	2	0	0	1	0	0	2	0	0	0	29
22	Montezuma	6	0	0	0	0	0	6	3	0	0	174
	Total	8	0	0	1	0	Ö	8	3	o	0	203
	State Total	2,606	44	71	123	326	0	672	416	24	0	60,062
Per	rcent of State Total	3%	0.05%	0.08%	0.14%	0.37%	0.000%	1%	0.48%	0.03%	0%	69%
					,.							

Table 17:
District Court Civil Filings by Case Type
Fiscal Year 2019

Judicial		Employment	Foreclosure Other Than	Forcible Entry and	Foreign		Goods Sold and	Injunctive			
District	Court Location	Discrimination	Rule 120	Detainer	Judgment	Fraud	Delivered	Relief	Tenant	Lien	Malpractice
	Alamosa	0	0	0	1	1	0	1	0	0	0
	Conejos	0	2	1	0	0	0	1	0	0	0
40	Costilla	0	1	0	0	0	0	1	0	0	1
12	Mineral	0	0	0	0	0	0	0	0	0	0
	Rio Grande	0	1	0	2	0	0	2	0	0	1
	Saguache	0	3	1	0	0	0	0	0	0	0
	Total	0	7	2	3	1	0	5	0	0	2
	Kit Carson	0	0	0	0	0	1	0	0	0	0
	Logan	0	0	1	0	0	1	3	0	1	0
	Morgan	0	1	4	0	0	2	2	0	0	0
	Phillips	0	0	1	0	0	1	0	0	0	0
13	Sedgwick	0	0	0	2	0	0	0	0	0	0
	Washington	0	0	0	1	0	0	0	0	0	0
	Yuma	0	0	0	1	0	1	0	0	0	0
	Total	Ö	1	6	4	Ö	6	5	Ö	1	o
		-	•	-	•	-	-	-	-	-	-
	Grand	0	18	1	0	0	1	2	0	0	0
4.4	Moffat	0	2	0	0	1	1	0	0	0	1
14	Routt	0	11	1	6	2	2	1	2	0	0
	Total	0	31	2	6	3	4	3	2	0	1
	Baca	0	0	0	1	0	0	1	0	0	0
	Cheyenne	0	0	0	0	0	0	0	0	0	0
15	Kiowa	0	0	0	0	0	0	1	0	0	0
	Prowers	0	0	0	1	0	0	1	0	0	0
	Total	0	0	0	2	0	0	3	0	0	0
	Bent	0	0	1	0	1	0	0	0	0	0
16	Crowley	0	1	0	1	1	0	1	0	0	0
	Otero	0	1	0	0	2	0	1	1	0	0
	Total	0	2	1	1	4	0	2	1	0	0
			.=								
47	Adams	4	67	28	27	8	13	15	6	1	12
17	Broomfield	0 <i>4</i>	4 71	5	5	2	2	1	1 7	1 2	1
	Total	4	71	33	32	10	15	16	/	2	13
	Arapahoe	6	187	84	60	22	12	21	5	5	16
	Douglas	2	83	16	32	8	14	9	3	2	8
18	Elbert	0	10	3	2	0	0	0	1	0	0
	Lincoln	0	0	0	0	0	0	0	0	0	0
	Total	8	280	103	94	30	26	30	9	7	24
									-	•	
19	Weld	4	27	4	19	10	3	4	0	2	2
20	Boulder	6	15	12	17	9	6	23	7	0	14
21	Mesa	0	5	4	5	1	3	4	0	0	11
		_	_	_			_	_		-	_
22	Dolores	0	0	0	1	0	0	0	0	0	0
22	Montezuma	0 <i>0</i>	2 2	1 1	3 4	0 <i>0</i>	0 <i>0</i>	3 3	0 <i>0</i>	0 <i>0</i>	2 2
	Total State Total	65	831	377	421	197	196	361	102	27	226
Do	State Total rcent of State Total	0.074%	831 1%	377 0.43%	421 0.482%	0.23%	0.22%	361 0.41%	0.12%	0.03%	0.26%
Pei	iceni di State i Otai	0.074%	170	0.43%	0.402%	0.23%	U.ZZ70	0.41%	0.12%	0.03%	0.20%

Table 17:
District Court Civil Filings by Case Type
Fiscal Year 2019

Judicia Distric		Mechanics Lien	Money	Motion to Approve Transfer of Structured Settlement	Name Change	Negligence	Note	Other	Out of State Subpoena	Personal Injury	Personal Injury - Motor Vehicle
	Alamosa	1	17	2	9	3	0	8	0	6	11
	Conejos	0	1	0	1	0	0	2	0	0	1
	Costilla	0	3	0	1	2	0	1	0	0	0
12	Mineral	0	2	0	0	0	0	1	0	0	0
	Rio Grande	0	0	2	1	0	0	1	0	0	4
	Saguache	0	1	0	0	0	0	2	0	0	0
	Total	1	24	4	12	5	0	15	0	6	16
	Kit 0		2	0	0	0	0	_	0	4	0
	Kit Carson Logan	0 1	3 8	0 2	10	0 2	0	5 25	0 1	1 2	0 2
	Morgan	1	15	0	10	1	0	12	1	4	5
	Phillips	0	3	0	0	0	0	1	0	0	1
13	Sedgwick	0	3	0	0	0	0	1	0	0	0
	Washington		2	0	0	0	0	5	0	0	0
	Yuma	0	5	0	0	0	1	3	1	0	0
	Total	2	39	2	11	3	1	52	3	7	8
			40				•		4		_
	Grand Moffat	2 0	10 5	0 0	1 1	3 0	0 0	4 4	1 1	1 0	5 1
14	Routt	3	24	0	2	3	1	5	1	9	1 14
	Total	5	39	0	4	6	1	13	3	10	20
	rotar	J	33	Ü	7	Ü	,	75	3	70	20
	Baca	0	2	2	0	0	0	5	0	0	1
	Cheyenne	0	0	8	0	0	0	1	0	1	0
15	Kiowa	0	1	0	0	0	0	0	2	0	0
	Prowers	0	6	0	0	2	0	5	1	0	2
	Total	0	9	10	0	2	0	11	3	1	3
	Bent	1	0	0	0	0	0	0	1	0	0
	Crowley	0	6	0	0	0	0	5	1	0	0
16	Otero	0	15	0	4	3	0	5	1	0	7
	Total	1	21	Ö	4	3	Ö	10	3	Ö	7
	Adams		342	21	27	37	11	76	15	85	356
17	Broomfield	6	47	1	4	4	1	13	10	8	45
	Total	29	389	22	31	41	12	89	25	93	401
	Arapahoe	28	512	24	39	81	3	172	76	125	539
	Douglas	7	223	3	16	40	10	56	33	47	178
18	Elbert	1	17	0	1	1	0	4	2	1	4
	Lincoln	0	2	0	0	0	0	16	0	1	0
	Total	36	754	27	56	122	13	248	111	174	721
19	Weld	17	185	6	7	22	2	46	8	28	122
		•		-			=	• •	-	-	
20	Boulder	12	174	1	23	41	5	59	51	76	257
21	Mesa	0	125	4	26	9	2	57	12	15	51
	Dolores	0	0	0	0	1	0	2	1	0	1
22	Montezuma	0	18	1	0	1	0	6	1	4	2
	Total	0	18	1	0	2	0	8	2	4	3
	State Total	349	3,668	161	415	552	167	1,310	578	994	3,994
	Percent of State Total	0.40%	4%	0.18%	0.48%	0.63%	0.19%	1.50%	0.66%	1%	5%

Table 17:
District Court Civil Filings by Case Type
Fiscal Year 2019

Judicial District	Court Location	Seal Criminal	Petition to Seal Criminal Record	Property Damage	Protection Order	Public Nuisance	Public Utilities	Replevin	Review - Other Local Government / Person		Rule 106 - Writs / Contempt	Rule 120 Deed of Trust
	Alamosa	3	5	0	0	0	0	2	0	2	0	17
	Conejos	0	2	0	0	0	0	3	0	2	0	9
	Costilla	0	0	0	0	0	0	2	0	6	0	6
12	Mineral	0	0	0	0	0	0	0	0	2	0	1
	Rio Grande	1	1	0	0	0	0	0	1	5	1	14
	Saguache	0	0	0	0	0	0	4	0	8	0	15
	Total	4	8	0	0	0	0	11	1	25	1	62
	Kit Carson	0	0	0	0	0	0	3	0	3	0	11
	Logan	4	3	0	0	0	0	1	1	2	38	29
	Morgan	6	1	1	0	0	0	5	0	1	0	32
13	Phillips	0	0	0	0	0	0	0	0	0	0	4
	Sedgwick	0	0	0	0	0	0	0	0	0	0	4
	Washington	0	0	1	0	0	0	0	0	1	0	8
	Yuma	0	0	0	0	0	0	1	0	1	0	9
	Total	10	4	2	0	0	0	10	1	8	38	97
	Grand	1	1	0	0	0	0	0	3	10	2	10
14	Moffat	2	2	0	0	0	0	0	0	2	0	20
	Routt	6	1	1	0	0	0	0	3	3	0	13
	Total	9	4	1	0	0	0	0	6	15	2	43
	Baca	0	0	0	0	3	0	0	0	1	0	2
	Cheyenne	0	0	0	0	0	0	1	0	0	0	1
15	Kiowa	0	0	0	0	0	0	0	0	1	0	1
	Prowers	1	2	1	0	0	0	1	0	1	0	6
	Total	1	2	1	0	3	0	2	0	3	0	10
	Bent	0	0	0	0	0	0	3	0	0	7	8
16	Crowley	0	0	0	0	0	0	2	0	5	32	6
	Otero	1	1	0	0	0	0	0	1	15	0	31
	Total	1	1	0	0	0	0	5	1	20	39	45
	Adams	17	26	3	0	18	0	42	6	23	13	455
17	Broomfield	5	11	2	0	2	0	8	0	2	0	34
	Total	22	37	5	0	20	0	50	6	25	13	489
	Arapahoe	51	59	7	2	12	0	54	9	21	13	439
	Douglas	12	19	2	1	1	0	15	3	5	9	209
18	Elbert	0	1	0	0	1	0	0	0	3	0	31
	Lincoln <i>Total</i>	1 <i>64</i>	0 79	1 10	0 3	0 14	0 0	1 70	0 12	0 29	5 27	5 684
19	Weld	6	8	4	0	0	0	44	2	17	2	278
20	Boulder	32	57	5	0	10	0	15	12	13	9	87
21	Mesa	18	4	1	2	2	0	18	0	11	1	195
	Dolores	0	1	0	0	0	0	1	0	2	0	2
22	Montezuma	0	3	0	0	0	0	2	0	3	0	36
	Total	0	4	Ö	Ö	Ö	Ö	3	Ö	5	Ö	38
	State Total	375	508	51	15	288	2	424	170	420	323	4,367
Per	cent of State Total	0.43%	1%	0.06%	0.02%	0.33%	0.00%	0.49%	0.19%	0.48%	0.37%	5%

Table 17:
District Court Civil Filings by Case Type
Fiscal Year 2019

								_					
Judicial District	Court Location	Services Rendered	Sexual Harassment	Special District	Specific Performance	Unemployment Compensation	Wages	Workman's Compensation	Writ of Habeas Corpus	Wrongful Death	Wrongful Death – Motor Vehicle	Total	Total minus Distrant and Rule 120 Cases
	Alamosa	0	0	0	0	0	1	0	0	0	0	216	86
	Conejos	0	0	0	0	0	0	0	0	0	0	86	22
	Costilla	0	0	0	0	0	0	0	0	0	0	56	25
12	Mineral	0	0	0	0	0	0	0	0	0	0	13	7
	Rio Grande	0	0	0	0	0	0	0	0	0	0	108	27
	Saguache	0	0	0	0	0	0	0	0	0	1	76	24
	Total	ō	ō	Ö	ō	Ö	1	Ö	o	0	1	555	191
	Kit Carson	0	0	0	0	0	0	0	0	0	0	65	21
	Logan	0	0	0	0	0	0	0	22	0	1	275	141
		0	0	0	0	0	0	0	0	0	0	320	73
	Morgan												
13	Phillips	0	0	0	0	0	0	0	0	0	0	42	10
	Sedgwick	0	0	0	0	0	0	0	0	0	0	24	8
	Washington	0	0	0	0	0	0	0	2	0	0	53	16
	Yuma	0	0	0	0	0	0	0	0	0	1	112	20
	Total	0	0	0	0	0	0	0	24	0	2	891	289
	Grand	0	0	1	0	0	0	0	0	1	0	236	83
	Moffat	0	0	0	0	0	0	0	0	0	0	185	28
14	Routt	0	0	1	0	0	0	0	0	0	0	340	121
	Total	Ö	Ö	2	ō	Ö	o	Ö	Ö	1	Ö	761	232
	Baca	0	0	0	0	0	0	0	0	0	0	34	19
	Cheyenne	0	0	0	0	0	0	0	0	0	0	21	11
15	Kiowa	0	0	0	0	0	0	0	0	0	0	10	5
	Prowers	0	0	0	0	0	1	0	0	0	0	102	32
	Total	0	0	0	0	0	1	0	0	0	0	167	67
	Bent	0	0	0	0	0	0	0	7	0	0	70	26
	Crowley	0	0	0	0	0	0	0	8	0	1	102	66
16	Otero	0	0	0	0	0	0	0	0	1	0	197	65
	Total	Ö	Ö	Ö	Ö	Ö	ō	Ö	15	1	1	369	157
	Adams	3	3	17	1	2	2	0	6	5	5	8,224	1,662
17	Broomfield	1	0	3	0	0	1	0	1	0	0	1,076	522
• •	Total	4	3	20	1	2	3	0	7	5	5	9,300	2,184
									•				
	Arapahoe	7	3	5	2	0	9	0	0	9	1	10,418	2,748
40	Douglas	2	0	6	0	0	5	1	0	3	0	3,706	1,046
18	Elbert	0	0	1	0	0	0	0	0	0	0	291	68
	Lincoln	0	0	1	0	0	0	0	2	0	0	79	33
	Total	9	3	13	2	0	14	1	2	12	1	14,494	3,895
19	Weld	1	0	26	1	0	4	0	0	3	0	3,978	877
20	Boulder	2	1	3	2	0	4	0	2	4	3	3,533	1,212
21	Mesa	3	0	2	1	0	0	1	0	4	1	1,871	484
	Dolores	0	0	0	0	0	0	0	0	0	0	46	15
22	Montezuma	0	0	0	0	0	0	0	0	0	0	277	67
	Total	0	0	0	Ö	0	0	0	0	0	0	323	82
	State Total	211	9	118	21	4	100	109	344	89	29	87,295	22,883
D.	ercent of State Total	0.24%	0.010%	0.14%	0.02%	0.005%	0.11%	0.12%	0.39%	0.10%	0.03%	100%	22,000
Pe	ercent or state rotar	0.24%	0.010%	0.14%	0.02%	0.005%	0.17%	0.12%	0.39%	0.10%	0.03%	100%	

Table 18:
District Court Criminal Filings by Case Type
Fiscal Year 2019

										Driving					Fugitive
Judicial District	Court Location	Arson	Assault	Bail Violation	Bribery- Tampering	Burglary	Child Abuse	Criminal Mischief	Cruelty to Animals	Under the Influence	Drugs	Escape	Forgery	Fraud	from Justice
	Gilpin	0	17	0	0	5	0	5	0	18	151	0	2	10	8
1	Jefferson	8	504	17	26	242	6	77	2	135	1,608	150	91	7	131
	Total	8	521	17	26	247	6	82	2	153	1,759	150	93	17	139
2	Denver	11	741	15	25	461	15	130	5	62	3,261	322	115	61	93
	Huerfano	1	18	4	0	32	0	4	0	6	137	7	0	5	10
3	Las Animas	0	38	0	1	26	0	17	0	6	68	1	8	0	26
	Total	1	56	4	1	58	0	21	0	12	205	8	8	5	36
	El Paso	20	845	1	399	566	27	131	7	116	1,867	332	103	90	324
4	Teller	2	22	0	1	16	1	9	0	23	110	4	8	0	22
	Total	22	867	1	400	582	28	140	7	139	1,977	336	111	90	346
	Clear Creek	0	7	2	0	5	0	4	0	15	37	1	5	0	4
_	Eagle	2	36	7	1	21	0	5	0	31	96	2	12	3	18
5	Lake	0	10	0	0	6	0	1	0	3	7	0	2	2	4
	Summit	0	60	20	0 1	22 54	0	15	4	21	58	0 3	10 29	1 6	19
	Total	2	113	29	7	54	0	25	4	70	198	3	29	О	45
	Archuleta	2	14	19	1	15	0	0	1	4	11	1	2	1	14
6	La Plata	0	72	46	1	41	0	14	1	16	138	17	4	0	68
	San Juan	0	1	0	0	0	0	0	0	2	0	0	0	0	0
	Total	2	87	65	2	56	0	14	2	22	149	18	6	1	82
	Delta	3	34	29	0	24	1	11	0	16	156	1	4	3	10
	Gunnison	0	15	6	0	7	1	7	0	10	16	2	1	1	2
	Hinsdale	0	0	0	0 1	0	0	0	0	0	0	0	0 5	1	0
7	Montrose Montrose-Nucla	5 0	52 2	13 1	0	22 2	3 0	7 0	3 0	13 2	247 1	13 1	0	4 0	13 0
	Ouray	0	2	0	0	1	0	0	0	1	9	0	0	1	3
	San Miguel	0	10	0	0	10	1	1	0	2	11	1	0	0	3
	Total	8	115	49	1	66	6	26	3	44	440	18	10	10	31
	Jackson	0	4	1	0	3	0	0	0	2	1	1	0	0	0
8	Larimer	8	223	144	29	222	4	30	1	140	995	97	23	20	91
	Total	8	227	145	29	225	4	30	1	142	996	98	23	20	91
	Garfield	0	60	0	3	45	2	11	0	43	258	1	17	2	31
9	Pitkin	1	10	0	0	10	0	2	0	2	25	0	3	1	1
Ū	Rio Blanco	1	2	0	0	3	2	0	0	7	14	0	0	1	8
	Total	2	72	0	3	58	4	13	0	52	297	1	20	4	40
10	Pueblo	9	222	30	5	200	11	27	1	33	698	114	30	16	60
	Chaffee	4	36	2	0	11	0	3	0	3	70	7	14	4	11
	Custer	0	2	3	0	0	2	0	0	1	24	0	0	1	2
11	Fremont	2	97	0	0	57	1	4	0	15	267	6	14	6	24
	Park	0	15	2	0	9	0	1	0	6	8	0	0	0	2
	Total	6	150	7	0	77	3	8	0	25	369	13	28	11	39

Table 18:
District Court Criminal Filings by Case Type
Fiscal Year 2019

									Obstruction	ı		
Judicial			Habitual						of Public			
District	Court Location		Traffic		Impersonation	Incest	Kidnapping		Justice	Other	Perjury	Pornography
	Gilpin	2	0	0	2	0	0	7	0	16	0	0
1	Jefferson	0	2	40	62	0	26	147	18	207	0	0
	Total	2	2	40	64	0	26	154	18	223	0	0
•	D	0		100	40	•	E4	205	44	134	•	0
2	Denver	0	1	106	42	0	51	205	41	134	0	0
	Huerfano	0	0	5	4	0	5	12	1	16	0	0
3	Las Animas	0	0	5	4	0	1	13	0	25	1	0
	Total	ő	Ö	10	8	0	6	25	1	41	1	Ö
			·		· ·		· ·		•	• • •	•	ŭ
	El Paso	0	1	122	46	0	91	414	52	293	0	1
4	Teller	0	0	2	2	1	0	14	0	51	0	0
	Total	0	1	124	48	1	91	428	52	344	0	1
	Clear Creek		0	1	11	0	1	8	1	7	0	0
_	Eagle	0	2	3	19	0	4	13	4	15	0	1
5	Lake	0	0	2	1	0	0	4	4	7	0	0
	Summit	0	0	1	13	0	3	23	3	20	0	0
	Total	0	2	7	44	0	8	48	12	49	0	1
	Archuleta	0	0	1	3	0	2	16	2	6	0	0
	La Plata	0	0	10	34	0	3	38	2	41	1	0
6	San Juan	0	0	0	1	0	0	1	0	1	0	0
	Total	o	0	11	38	0	5	55	4	48	1	0
	7 Otur	Ů	·		00	·	Ü	00	•	70	•	Ŭ
	Delta	0	1	0	10	0	2	11	0	24	0	0
	Gunnison	0	0	0	0	0	0	6	0	5	0	0
	Hinsdale	0	0	0	0	0	0	0	0	1	0	0
7	Montrose	0	0	3	12	0	2	33	3	27	0	0
•	Montrose-Nucla	0	0	0	0	0	0	2	0	1	0	0
	Ouray	0	0	0	0	0	0	1	0	1	0	0
	San Miguel	0	0	0	0	0	0	2	0	4	0	0
	Total	0	1	3	22	0	4	55	3	63	0	0
	Jackson	0	0	0	0	0	0	0	0	4	0	0
8	Larimer	0	1	9	162	0	15	98	29	4 157	0	0
J	Total	0	1	9	162	0	15	98	29	161	0	0
	rotar	Ü	,	3	102	O	10	30	23	707	U	Ü
	Garfield	0	3	2	36	0	2	32	0	44	0	0
9	Pitkin	0	0	0	5	0	0	3	0	11	0	0
9	Rio Blanco	0	0	0	2	1	0	1	0	4	0	0
	Total	0	3	2	43	1	2	36	0	59	0	0
10	Pueblo	0	1	43	125	0	17	126	19	97	0	0
		_		_		_	_	_	_		_	_
	Chaffee	0	1	6	3	0	0	8	2	20	0	0
11	Custer	0	0	0	2	0	0	9	0	7	0	0
11	Fremont	0	0	6	4	0	1	28	2	63	0	0
	Park <i>Total</i>	0 0	0 1	1 13	0 9	0 0	0 1	13 58	0 <i>4</i>	14 104	0 <i>0</i>	0 <i>0</i>
	iotai	II 0	,	13	9	U	1	30	4	104	U	U

Table 18:
District Court Criminal Filings by Case Type
Fiscal Year 2019

Judicial			Public	Abuse of Public	Public Peace and		Sex				Vehicular	Vehicular		
District	Court Location	Prostitution	Indecency	Office	Order	Robbery	Offenses	Tampering	Theft	Trespass	Assault	Homicide	Weapon	Total
	Gilpin	0	0	0	0	3	4	0	40	10	1	0	6	307
1	Jefferson	2	0	0	44	97	218	2	746	175	23	7	76	4,896
	Total	2	0	0	44	100	222	2	786	185	24	7	82	5,203
2	Denver	2	4	0	55	251	209	0	587	150	15	5	167	7,342
	Huerfano	0	0	0	3	1	6	0	24	11	0	0	4	316
3	Las Animas	0	0	0	0	2	4	1	42	14	0	0	3	306
	Total	0	0	0	3	3	10	1	66	25	0	0	7	622
	El Paso	5	0	0	156	165	294	2	1,178	337	30	11	174	8,200
4	Teller	0	0	0	1	1	9	6	17	7	1	0	8	338
	Total	5	0	0	157	166	303	8	1,195	344	31	11	182	8,538
	Clear Creek	0	0	0	0	0	5	1	11	3	3	0	1	133
	Eagle	0	0	0	9	0	24	0	23	10	3	0	3	367
5	Lake	0	0	0	3	0	4	1	5	4	0	0	2	72
	Summit	0	0	0	3	1	10	2	33	17	2	0	1	362
	Total	0	0	0	15	1	43	4	72	34	8	0	7	934
	Archuleta	0	0	0	2	1	2	0	16	10	2	0	2	150
6	La Plata	0	0	0	2	3	13	0	59	15	3	0	12	654
_	San Juan	0	0	0	1	0	0	0	0	0	0	0	0	7
	Total	0	0	0	5	4	15	0	75	25	5	0	14	811
	Delta	0	0	0	4	2	8	0	25	16	0	0	9	404
	Gunnison	0	0	0	1	1	5	3	17	10	0	0	3	119
	Hinsdale	0	0	0	0	0	0	0	0	0	0	0	0	2
7	Montrose	0	0	0	11	4	15	0	54	19	0	0	14	598
	Montrose-Nucla	0 0	0 0	0 0	0 0	0	0	0	1 3	1 2	0 0	0	1 0	15 24
	Ouray	-						0				0		
	San Miguel <i>Total</i>	0 <i>0</i>	0 <i>0</i>	0 <i>0</i>	0 16	0 7	3 31	1 <i>4</i>	6 106	8 56	1 1	1 1	0 27	65 1,227
	TOTAL	U	U	U	10	,	31	4	106	30	ı	1	21	1,221
	Jackson	0	0	0	0	0	1	0	2	1	0	0	1	21
8	Larimer	3	0	0	52	27	103	6	390	93	15	3	33	3,223
	Total	3	0	0	52	27	104	6	392	94	15	3	34	3,244
	Garfield	0	0	0	3	3	25	3	49	23	2	1	11	712
0	Pitkin	0	0	0	0	0	10	0	30	5	2	1	0	122
9	Rio Blanco	0	0	0	0	0	4	1	5	0	0	0	3	59
	Total	0	0	0	3	3	39	4	84	28	4	2	14	893
10	Pueblo	0	0	1	37	68	73	1	331	104	8	3	64	2,574
	Chaffee	0	0	0	2	0	9	1	15	9	0	1	6	248
	Custer	0	0	0	0	0	2	0	5	0	0	0	2	62
11	Fremont	0	0	0	7	4	17	0	60	26	0	1	12	724
	Park	0	0	0	0	1	3	1	6	3	1	0	7	93
	Total	0	0	0	9	5	31	2	86	38	1	2	27	1,127

Table 18:
District Court Criminal Filings by Case Type
Fiscal Year 2019

Judicial	Count I continu	A	A 1 +	Bail	Bribery-	December	Child	Criminal	Cruelty to	Driving Under the	D	F	F	Fd	Fugitive from
District	Court Location	Arson	Assault	Violation			Abuse	Mischief	Animals	Influence	Drugs	Escape	Forgery	Fraud	Justice
	Alamosa	0	25	0	0	27	0	7	0	9	125	29	18	5	18
	Conejos	0 2	11 9	3 1	1 0	26 12	0 0	10 3	0 1	2 2	44 13	0 0	1 0	1 2	7 4
12	Costilla Mineral	0	9 1	0	0	0	0	0	0	0	3	0	0	0	0
12	Rio Grande	0	22	5	2	11	0	3	1	4	53	2	5	6	6
	Saguache	0	13	2	0	10	1	3	2	1	2	2	4	0	1
	Total	2	81	11	3	86	1	26	4	18	240	33	28	14	36
	Kit Carson	0	2	6	0	1	0	0	0	0	16	0	2	3	22
	Logan	0	55	41	13	16	0	2	0	11	157	57	10	5	38
	Morgan	2	31	46	5	21	2	5	1	11	80	0	9	2	10
13	Phillips	0	0	4	0	3	0	0	0	2	8	0	2	0	0
10	Sedgwick	0	2	1	0	1	0	0	0	0	8	1	0	0	3
	Washington	0	4	1	0	3	0	0	0	0	2	0	5	0	8
	Yuma	3	4	4	0	6	0	0	0	0	11	0	6	0	6
	Total	5	98	103	18	51	2	7	1	24	282	58	34	10	87
	Grand	2	26	0	0	19	0	7	0	7	27	2	1	1	11
14	Moffat	1	23	9	3	15	1	0	0	4	98	6	8	1	16
	Routt	1	18	5	3	18	0	4	2	7	34	0	1	1	2
	Total	4	67	14	6	52	1	11	2	18	159	8	10	3	29
	Baca	0	1	0	0	1	0	0	0	1	7	0	0	0	5
	Cheyenne	0	3	0	1	3	0	0	0	0	8	0	0	0	2
15	Kiowa	0	1	0	0	0	0	0	0	0	2	0	0	0	0
	Prowers	0	33	8	4	31	1	2	0	3	120	13	9	2	21
	Total	0	38	8	5	35	1	2	0	4	137	13	9	2	28
	Bent	1	20	1	0	7	2	1	0	1	30	28	8	0	3
16	Crowley	2	8	3	0	6	1	1	0	2	18	35	0	0	2
	Otero	4	34	9	1	46	0	1	1	1	90	6	1	15	5
	Total	7	62	13	1	59	3	3	1	4	138	69	9	15	10
	Adams	10	496	26	4	288	8	76	0	132	1,840	156	97	9	192
17	Broomfield	1	32	1	0	29	1	4	1	11	140	0	23	9	11
	Total	11	528	27	4	317	9	80	1	143	1,980	156	120	18	203
	Arapahoe	8	476	30	10	205	15	45	0	72	1,199	135	73	14	159
	Douglas	3	114	22	47	58	4	27	0	48	398	7	39	11	52
18	Elbert	0	12	3	0	7	1	3	0	3	25	1	0	0	4
	Lincoln	0	24	3	1	6	0	0	0	3	33	25	4	0	10
	Total	11	626	58	58	276	20	75	0	126	1,655	168	116	25	225
19	Weld	7	262	5	192	227	12	45	2	76	1,043	99	33	16	78
20	Boulder	6	267	59	70	266	4	35	3	65	586	35	48	15	67
21	Mesa	9	184	43	15	170	5	34	0	55	932	36	22	34	43
	Dolores	0	2	0	0	6	0	1	0	0	4	0	0	0	0
22	Montezuma	2	60	23	1	33	1	7	0	29	113	1	9	0	47
	Total	2	62	23	1	39	1	8	0	29	117	1	9	0	47
	State Total	143	5,446	726	866	3,662	136	842	39	1,316	17,618	1,757	911	393	1,855
H	Percent of State Total	0.25%	10%	1%	1.54%	7%	0.24%	1%	0.07%	2.34%	31%	3%	2%	1%	3%

Table 18:
District Court Criminal Filings by Case Type
Fiscal Year 2019

Judicial			Habitual						Obstruction of Public			
District	Court Location	Gambling	Traffic	Homicide	Impersonation	Incest	Kidnapping	Menacing	Justice	Other	Perjury	Pornography
	Alamosa	0	2	8	28	0	3	16	0	25	0	0
	Conejos	0	2	1	6	0	2	11	1	19	1	0
	Costilla	0	1	1	3	0	0	8	0	9	0	0
12	Mineral	0	0	1	1	0	0	0	0	1	0	0
	Rio Grande	0	2	1	5	0	2	9	1	1	0	0
	Saguache	0	0	1	2	0	0	6	0	0	0	0
	Total	Ö	7	13	45	Ö	7	50	2	55	1	o
	Kit Carson	0	0	1	1	0	1	0	0	1	0	0
	Logan	0	0	5	6	0	1	26	10	7	0	0
	Morgan	0	0	4	5	0	3	15	1	29	0	0
13	Phillips	0	0	1	2	0	0	2	1	1	0	0
	Sedgwick	0	0	0	0	0	0	4	0	2	0	0
	Washington	0	0	0	1	0	0	1	0	7	0	0
	Yuma	0	0	0	2	0	0	5	0	7	0	0
	Total	0	0	11	17	0	5	53	12	54	0	0
	Crond	0	0	0	1	0	3	8	2	6	0	0
	Grand					0	3 2		5	9		0
14	Moffat	0	1	1	1			10			0	
	Routt	0	0	0	1	0	0	12	2	17	0	0
	Total	0	1	1	3	0	5	30	9	32	0	0
	Baca	0	0	1	0	0	0	0	0	0	0	0
	Cheyenne	0	0	0	0	0	0	0	0	1	0	0
15	Kiowa	0	0	0	0	0	0	0	0	1	0	0
	Prowers	0	0	4	10	0	0	11	2	10	0	0
	Total	0	0	5	10	0	o	11	2	12	0	o
	Bent	0	0	3	3	0	1	7	2	4	0	0
16	Crowley	0	0	2	1	0	1	4	1	0	0	0
10	Otero	0	6	9	14	0	3	13	14	6	0	0
	Total	0	6	14	18	0	5	24	17	10	0	0
	Adams	0	2	41	104	0	39	194	13	267	0	0
17	Broomfield	0	0	3	30	0	1	194	0	207	0	0
.,												
	Total	0	2	44	134	0	40	208	13	294	0	0
	Arapahoe	0	1	69	40	0	24	148	6	150	0	0
	Douglas	0	0	2	17	0	8	38	9	53	1	0
18	Elbert	0	0	2	3	0	0	5	0	12	0	0
	Lincoln	0	0	1	1	0	0	2	5	1	0	0
	Total	Ö	1	74	61	o	32	193	20	216	1	Ö
19	Weld	0	1	22	21	0	29	134	4	183	0	0
20	Boulder	0	0	14	63	0	16	141	23	90	0	0
21	Mesa	0	2	5	84	0	16	101	21	101	0	0
	Dolores	0	0	0	0	0	0	0	0	0	0	0
22	Montezuma	0	0	2	10	0	3	21	2	23	1	0
	Total	0	0	2	10	0	3	21	2	23	1	0
	State Total	2	33	573	1,071	2	384	2,254	308	2 202	5	2
	State Total		33	0/0	1,071		304	2,204	300	2,393	0.01%	2

Table 18:
District Court Criminal Filings by Case Type
Fiscal Year 2019

12	Alamosa Conejos Costilla Mineral Rio Grande Saguache <i>Total</i> Kit Carson	0 0 0 0 0	0 0 0 0	0 0 0	1 1	6					Assault	Homicide	Weapon	Total
12	Conejos Costilla Mineral Rio Grande Saguache <i>Total</i>	0 0 0 0	0 0 0	0 0			11	4	16	11	0	0	6	400
12	Costilla Mineral Rio Grande Saguache <i>Total</i>	0 0 0	0	0		1	7	1	6	9	2	0	2	178
12	Mineral Rio Grande Saguache <i>Total</i>	0 0 0	0		5	1	0	0	11	1	2	0	2	93
12	Rio Grande Saguache <i>Total</i>	0		^		· · · · · · · · · · · · · · · · · · ·	1			0	0		0	
	Saguache <i>Total</i>	0	(1	0	0	0	•	0	3			0		11
	Total			0	12	5	9	1	9	10	1	1	5	194
		0	0	0	0	1	5	3	6	2	2	0	1	70
	Kit Carson	•	0	0	19	14	33	9	51	33	7	1	16	946
		0	0	0	0	0	6	2	12	5	0	0	2	83
	Logan	0	0	0	15	5	27	0	35	21	4	1	13	581
	Morgan	0	0	0	1	1	15	0	33	15	0	0	10	357
13	Phillips	0	0	0	0	0	3	0	1	0	0	0	2	32
	Sedgwick	0	0	0	0	0	0	0	1	1	0	0	0	24
	Washington	0	0	0	0	2	6	0	9	2	1	0	0	52
	Yuma	0	0	0	0	0	5	0	10	5	0	0	3	77
	Total	0	0	o	16	8	62	2	101	49	5	1	30	1,206
	Grand	0	0	0	4	0	8	0	17	5	1	0	3	161
	Moffat	0	0	0	0	2	1	0	18	10	1	0	5	251
14	Routt	0	0	0	4	1	11	1	23	8	1	0	3	180
	Total	0	o	0	8	3	20	1	58	23	3	0	11	592
	Baca	0	0	1	2	0	1	1	3	4	1	0	1	30
	Cheyenne	0	0	0	0	0	0	0	0	0	0	0	0	18
15	Kiowa	0	0	0	0	0	0	0	1	0	0	0	0	5
	Prowers	0	0	0	12	4	6	0	19	14	0	0	11	350
	Total	0	0	1	14	4	7	1	23	18	1	0	12	403
	Bent	0	0	1	0	0	3	0	6	1	1	0	3	137
	Crowley	0	0	0	0	0	5	1	3	0	0	0	0	96
16	Otero	0	0	0	6	0	14	0	44	12	1	0	5	361
	Total	0	o	1	6	o	22	1	53	13	2	0	8	594
	Adams	1	0	0	84	92	151	6	631	170	16	3	98	5,246
17	Broomfield	0	2	0	1	6	13	0	129	12	3	0	1	505
	Total	1	2	o	85	98	164	6	760	182	19	3	99	5,751
	Arapahoe	2	0	0	16	121	280	10	488	89	19	5	95	4,004
	Douglas	0	0	0	26	15	32	2	217	36	5	2	11	1,304
18	Elbert	0	0	0	0	0	4	1	11	6	0	0	2	105
	Lincoln	0	0	0	4	0	5	0	18	5	1	1	1	154
	Total	2	0	0	46	136	321	13	734	136	25	8	109	5,567
19	Weld	0	0	0	63	31	136	7	321	94	10	3	48	3,204
20	Boulder	0	0	0	72	38	92	5	309	135	9	2	24	2,559
21	Mesa	0	0	0	35	18	72	28	208	126	9	1	45	2,454
	Dolores	0	0	0	0	0	0	0	1	0	0	0	0	14
22	Montezuma	0	0	0	7	13	6	2	33	30	1	0	7	487
	Total	0	0	0	7	13	6	2	34	30	1	0	7	501
	State Total	15	6	3	767	998	2,015	107	6,432	1,922	203	53	1,034	56,292
Per	rcent of State Total	0.03%	0.01%	0.01%	1.36%	2%	4%	0.19%	11%	3%	0.36%	0.09%	2%	100%

Table 19:
DUI-Felony Filings by District
Fiscal Year 2016 Through Fiscal Year 2019

Judicial District	FY16	FY17	FY18	FY19
1	111	137	176	153
2	88	90	60	62
3	3	12	12	12
4	112	133	142	139
5	45	48	52	70
6	17	40	35	22
7	31	42	46	44
8	80	80	121	142
9	28	39	35	52
10	29	32	28	33
11	13	22	18	25
12	17	15	22	18
13	24	38	20	24
14	10	16	33	18
15	10	10	5	4
16	5	3	13	4
17	169	164	170	143
18	185	141	125	126
19	55	112	87	76
20	58	74	56	65
21	34	49	49	55
22	8	19	19	29
State Totals	1,132	1,316	1,323	1,316

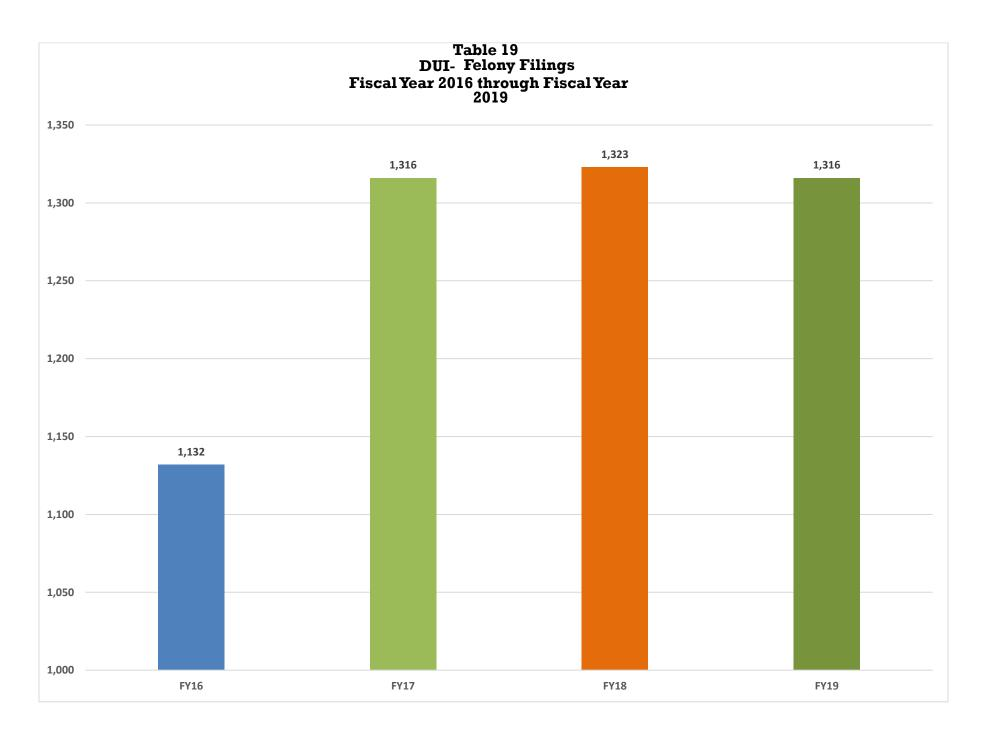


Table 20: District Court Domestic Relations Filings by Case Type Fiscal Year 2019

Judicial District	Court Location	Administrative Support Order IV-D	Child Custody Allocation of Parental Rsp	Civil Union Dissolution	Civil Union Invalidity	Civil Union Legal Separation	Dissolution of Marriage	Incoming Registration of Support	Invalidity of Marriage	Legal Separation	Other	Registration of Foreign Decree	Total
	Gilpin	0	3	1	0	0	23	0	0	1	3	4	35
1	Jefferson		577	7	0	0	2,116	79	24	101	17	38	2,975
	Total	16	580	8	0	0	2,139	79	24	102	20	42	3,010
2	Denver	0	859	14	0	0	3,254	77	66	101	119	49	4,539
	Huerfano	0	16	0	0	0	31	0	1	2	1	1	52
3	Las Animas		29	0	0	0	68	1	1	4	0	10	113
	Total		45	0	0	0	99	1	2	6	1	11	165
	El Doos	4	752	5	1	0	4,170	64	47	202	124	179	5,545
4	El Paso				-								
4	Teller		19 774	2	0	0	106	0	1	2	0	2	132
	Total	1	771	7	1	0	4,276	64	48	204	124	181	5,677
	Clear Creek	0	6	0	0	0	44	0	2	1	1	4	58
	Eagle	0	38	0	0	0	199	3	2	5	0	6	253
5	Lake		8	0	0	0	28	1	1	0	3	2	43
	Summit		13	2	0	0	97	0	1	2	0	1	118
	Total		65	2	0	0	368	4	6	8	4	13	472
	Avabulata	0	00	0	0	0	46	7	1	1	0	2	00
	Archuleta		23	0		0	46					2	80
6	La Plata		41	0	0	0	213	3	6	8	0	8	279
	San Juan	0	1	0	0	0 <i>0</i>	1	0	0 7	0	0	0	2
	Total	0	65	0	0	U	260	10	/	9	0	10	361
	Delta	0	50	2	0	0	146	1	2	7	1	5	214
	Gunnison	0	17	0	0	0	61	1	0	0	0	0	79
	Hinsdale	0	0	0	0	0	3	0	1	0	0	0	4
7	Montrose	0	77	1	0	0	211	14	1	4	0	1	309
	Ouray	0	2	0	0	0	16	0	0	3	0	0	21
	San Miguel	0	2	0	0	0	33	1	0	1	0	0	37
	Total	0	148	3	0	0	470	17	4	15	1	6	664
	Jackson	0	2	0	0	0	7	0	0	1	0	0	10
8	Larimer		313	5	0	0	1,398	1	18	55	9	18	1,817
	Total	0	315	5	0	0	1,405	1	18	56	9	18	1,827
	Garfield		62	0	0	0	279	20	7	11	0	8	387
9	Pitkin	0	13	0	0	0	72	1	2	3	0	1	92
•	Rio Blanco		3	0	0	0	27	2	1	1	0	0	34
	Total	0	78	0	0	0	378	23	10	15	0	9	513
10	Pueblo	0	353	2	0	0	781	53	12	20	1	9	1,231
	Chaffee	0	15	0	0	0	91	3	0	1	0	6	116
	Custer		4	0	0	0	19	6	0	1	2	0	32
11	Fremont		52	0	0	0	215	15	1	6	1	8	298
	Park		10	0	0	0	73	1	1	4	0	2	92
	Total		81	0	0	0	398	25	2	12	3	16	538
	lotai	II '	01	U	U	U	390	25	2	12	3	10	238

Table 20: District Court Domestic Relations Filings by Case Type Fiscal Year 2019

Judicial District	Court Location	Administrative Support Order IV-D	Child Custody Allocation of Parental Rsp	Civil Union Dissolution	Civil Union Invalidity	Civil Union Legal Separation	Dissolution of Marriage	Incoming Registration of Support	Invalidity of Marriage	Legal Separation	Other	Registration of Foreign Decree	Total
	Alamosa	0	49	1	1	0	109	0	1	2	1	5	169
	Conejos	0	18	0	0	0	30	2	2	1	0	1	54
	Costilla	0	10	0	1	0	11	0	0	1	0	3	26
12	Mineral	0	0	Ö	0	0	1	0	0	0	0	1	2
	Rio Grande	0	22	0	0	0	54	0	0	2	0	5	83
	Saguache		8	0	0	0	28	0	0	0	0	0	36
	Total	0	107	1	2	0	233	2	3	6	1	15	370
	Kit Carson	1	8	1	0	0	35	1	0	0	1	5	52
	Logan	0	35	0	0	0	85	1	0	2	0	3	126
	Morgan	0	64	0	0	0	150	0	0	4	1	11	230
13	Phillips	0	3	0	0	0	9	0	0	0	0	0	12
	Sedgwick		0	0	0	0	13	0	1	0	0	2	18
	Washington	0 0	8	0	0 0	0 0	19 29	1	0 0	0	0	1	29
	Yuma <i>Total</i>	3	10 128	0 1	0	0	340	0 3	1	1 7	1 3	0 22	41 508
	Grand	0	9	0	0	0	60	0	2	2	0	0	73
	Moffat	0	27	0	Ö	0	67	0	0	3	0	0	97
14	Routt	7	16	0	0	0	85	4	0	6	0	2	120
	Total	7	52	0	0	0	212	4	2	11	0	2	290
	Baca	0	5	0	0	0	12	0	0	2	0	0	19
	Cheyenne	0	1	0	0	0	14	0	0	0	0	0	15
15	Kiowa	0	1	0	0	0	4	1	0	0	0	0	6
	Prowers	0	29	0	0	0	77	2	1	2	0	0	111
	Total	0	36	0	0	0	107	3	1	4	0	0	151
	Bent	0	11	0	0	0	20	10	0	2	0	1	44
16	Crowley	0	3	1	0	0	18	3	0	1	0	0	26
	Otero <i>Total</i>	1 1	41 55	0 1	0 <i>0</i>	0 <i>0</i>	78 116	2 15	0 <i>0</i>	2 5	0 0	2 3	126 196
	Adams	2	781	3	0	0	2,004	40	18	52	29	49	2,978
17	Broomfield	0	35	2	0	0	280	6	3	13	12	6	357
	Total	2	816	5	0	0	2,284	46	21	65	41	55	3,335
	Arapahoe		539	5	0	0	2,437	6	29	104	8	153	3,281
	Douglas	0	141	1	0	0	1,310	14	4	83	3	22	1,578
18	Elbert	1	20	0	0	0	94	10	0	6	2	3	136
	Lincoln	0	5	0	0	0	19	2	3	0	0	0	29
	Total	1	705	6	0	0	3,860	32	36	193	13	178	5,024
19	Weld	72	427	3	0	0	1,362	0	14	24	4	7	1,913
20	Boulder	0	252	2	0	0	1,058	20	10	56	2	32	1,432
21	Mesa	0	236	1	0	0	880	0	19	21	2	52	1,211
	Dolores	0	2	0	0	0	8	1	0	1	0	0	12
22	Montezuma	0	31	0	0	0	122	5	4	5	0	4	171
	Total	0	33	0	0	0	130	6	4	6	0	4	183
Pe	State Total ercent of State Total	106 0.32%	6,207 18%	61 0.18%	3 0.01%	0 0.00%	24,410 73%	485 1%	310 1%	946 3%	348 1%	734 2%	33,610 100%

Table 21:
District Court Juvenile Filings by Case Type
Fiscal Year 2019

Judicial			Administrative	Confidential	Consent for	Dependency	D&N Expedited	C	Juvenile	Juvenile	Juvenile
District	Court Location	Adoption	Exclusion	Intermediary	Marriage	& Neglect	Placement	Grandparent Visitation	Expungement	Other	Relinguishment
	Gilpin	0	0	0	0	1	2	0	0	0	0
1	Jefferson	243	2	1	1	80	152	0	55	3	53
	Total	243	2	1	1	81	154	0	55	3	53
2	Denver Juvenile	196	0	11	0	87	140	3	0	24	4
	Huerfano	12	0	0	0	5	6	0	0	0	1
3	Las Animas		0	0	0	5	15	0	0	0	0
	Total	17	o	o	0	10	21	o	Ö	0	1
	70		· ·	· ·				ŭ	·		•
	El Paso	349	0	0	0	208	364	2	28	0	21
4	Teller	11	0	0	0	5	5	0	1	0	0
	Total	360	0	0	0	213	369	2	29	0	21
	Clear Creek	33	0	0	0	4	4	0	0	0	24
	Clear Creek Eagle		0 0	0 0	0	4 5	1 0	0 0	0	0 0	24 0
5	Lake	2	0	0	0	3	6	0	0	1	0
	Summit		0	0	0	1	0	0	0	0	2
	Total	41	o	Ö	Ö	13	7	o	Ö	1	26
			-	-	-		•	-	-	•	
	Archuleta		0	0	0	2	3	0	0	0	1
6	La Plata		0	0	2	3	4	0	0	3	0
_	San Juan		0	0	0	0	0	0	0	0	0
	Total	29	0	0	2	5	7	0	0	3	1
	Delta	16	0	0	0	12	9	1	0	0	0
	Gunnison	-	0	0	0	2	5	0	0	0	1
	Hinsdale		0	0	0	0	0	0	0	0	0
7	Montrose	26	0	0	0	11	32	0	0	1	28
	Ouray	0	0	0	0	3	0	0	0	0	0
	San Miguel		0	0	0	2	1	0	0	0	0
	Total	46	0	0	0	30	47	1	0	1	29
	Jackson	0	0	0	0	0	1	0	0	1	0
8	Larimer	119	0	0	1	59	89	0	1	1	19
	Total	119	Ö	Ö	1	59	90	ō	1	2	19
	Garfield	22	0	0	0	4	25	0	0	1	1
9	Pitkin	1	0	0	0	1	0	0	0	0	0
	Rio Blanco		0	0	0	5	0	0	0	0	0
	Total	26	0	0	0	10	25	0	0	1	1
10	Pueblo	127	0	0	0	41	75	2	2	1	3
.0	r uebio	, 2,	J	J	J	71	, ,	2	<u> </u>	,	3
	Chaffee	11	0	0	0	5	3	0	0	0	1
	Custer	2	0	0	0	2	6	0	0	0	0
11	Fremont		0	0	0	25	13	0	2	0	0
	Park		0	0	0	5	3	0	0	0	0
	Total	65	0	0	0	37	25	0	2	0	1

Table 21:
District Court Juvenile Filings by Case Type
Fiscal Year 2019

Judicial District	Court Location	Paternity	IV-D Paternity Order	Petition for Review of Need for Placement	Support	Warrant	IV-D Support Order	Truancy	Non-JD Juvenile Total	Juvenile Delinquency Total*	Non-JD+JD Total
	Gilpin	0	0	0	0	0	2	0	5	6	11
1	Jefferson	18	117	0	1	2	307	164	1,199	664	1,863
	Total	18	117	0	1	2	309	164	1,204	670	1,874
2	Denver Juvenile	41	394	0	3	0	696	432	2,031	942	2,973
	Huerfano	2	5	0	0	0	18	2	51	34	85
3	Las Animas	2	17	0	1	0	33	20	98	29	127
	Total	4	22	0	1	0	51	22	149	63	212
	El Paso	47	149	0	1	1	275	170	1,615	1,404	3,019
4	Teller	1	0	0	0	0	10	4	37	38	75
	Total	48	149	0	1	1	285	174	1,652	1,442	3,094
	Clear Creek	2	2	0	0	0	12	0	78	6	84
	Eagle	1	9	0	0	0	33	0	51	34	85
5	Lake	0	0	0	0	0	6	4	22	24	46
	Summit	1	0	0	0	0	9	2	18	35	53
	Total	4	11	0	0	0	60	6	169	99	268
	Archuleta	2	1	0	0	0	11	0	25	18	43
6	La Plata	2	6	1	0	0	24	0	69	38	107
J	San Juan	0	0	0	0	0	0	0	0	0	0
	Total	4	7	1	0	0	35	0	94	56	150
	Delta	6	5	0	0	0	14	0	63	37	100
	Gunnison	2	0	0	0	0	0	0	11	9	20
	Hinsdale	0	0	0	0	0	0	0	0	0	0
7	Montrose	0	3	0	0	0	68	0	169	64	233
	Ouray	0	0	0	0	0	1	0	4	5	9
	San Miguel	0	0	0	0	0	1	0	7	7	14
	Total	8	8	0	0	0	84	0	254	122	376
	Jackson	0	0	0	0	0	0	0	2	1	3
8	Larimer	15	48	2	1	0	148	7	510	640	1,150
	Total	15	48	2	1	0	148	7	512	641	1,153
	Garfield	10	9	1	9	0	44	0	126	65	191
9	Pitkin	1	0	0	0	0	1	0	4	14	18
•	Rio Blanco	0	1	0	2	0	2	0	13	13	26
	Total	11	10	1	11	0	47	0	143	92	235
10	Pueblo	14	115	3	0	0	393	227	1,003	222	1,225
	Chaffee	0	1	0	0	0	3	16	40	16	56
	Custer	1	0	0	0	0	4	4	19	8	27
11	Fremont	15	12	0	13	0	47	6	175	66	241
	Park	2	0	0	2	0	8	7	37	13	50
	Total	18	13	0	15	0	62	33	271	103	374

Table 21:
District Court Juvenile Filings by Case Type
Fiscal Year 2019

					Consent		D&N				
Judicial District	Court Location	Adoption	Administrative Exclusion	Confidential Intermediary	for Marriage	Dependency & Neglect	Expedited Placement	Grandparent Visitation	Juvenile Expungement	Juvenile Other	Juvenile Relinquishment
	Alamosa	33	0	0	0	15	25	0	0	0	4
	Conejos	11	0	0	0	1	8	0	0	0	0
	Costilla	5	0	0	0	5	4	0	0	0	3
12	Mineral	0	0	0	0	0	1	0	0	0	0
	Rio Grande	7	0	0	0	6	13	0	0	0	0
	Saguache	1	0	0	0	2	3	0	0	0	0
	Total	57	0	0	0	29	54	0	0	0	7
	Kit Carson	3	0	0	0	2	5	0	0	0	0
	Logan	24	0	0	0	11	24	0	0	5	10
	Morgan	21	0	0	0	25	17	2	0	2	4
13	Phillips	3	0	0	0	0	0	0	1	0	3
	Sedgwick	2	0	0	0	0	0	0	0	0	0
	Washington	5	0	0	0	6	5	0	0	0	2
	Yuma	6	0	0	0	1	5	0	0	0	0
	Total	64	0	0	0	45	56	2	1	7	19
	Grand	3	0	0	0	3	0	1	0	0	0
	Moffat	4	0	0	0	8	3	0	0	1	0
14	Routt	7	0	0	0	5	2	0	0	0	0
	Total	14	ō	Ö	ō	16	5	1	0	1	0
	Васа	2	0	0	0	0	0	0	0	0	0
	Cheyenne	1	0	0	0	1	1	0	0	0	0
15	Kiowa	1	0	0	0	1	2	0	0	0	0
	Prowers	11	0	0	0	8	9	0	0	1	1
	Total	15	0	0	0	10	12	0	0	1	1
	Bent	0	0	0	0	4	3	0	0	0	0
16	Crowley	4	0	0	0	0	7	0	0	0	0
10	Otero	21	0	0	0	10	22	0	0	0	0
	Total	25	0	0	0	14	32	0	0	0	0
	Adams	248	0	0	0	96	260	0	47	28	18
17	Broomfield	22	0	0	0	8	2	0	14	1	3
	Total	270	ō	Ö	ō	104	262	Ö	61	29	21
	Arapahoe	255	0	0	0	68	140	1	19	17	18
	Douglas	125	0	0	2	60	55	1	39	3	30
18	Elbert	10	0	0	0	4	8	0	3	0	1
	Lincoln	5	0	0	0	4	4	0	0	0	2
	Total	395	0	0	2	136	207	2	61	20	51
19	Weld	173	0	0	0	78	131	1	189	40	10
20	Boulder	55	0	0	0	28	53	0	0	139	12
21	Mesa	134	0	1	0	44	82	0	91	2	12
	Dolores	5	0	0	0	1	0	0	0	0	0
22	Montezuma	11	0	0	0	3	9	1	0	1	2
	Total	16	0	0	0	4	9	1	0	1	2
	State Total	2,487	2	13	6	1,094	1,863	15	492	276	294
Per	cent of State Total		0%	0%	0%	5%	8%	0%	2%	1%	1%

Table 21:
District Court Juvenile Filings by Case Type
Fiscal Year 2019

Judicial District	Court Location	Paternity	IV-D Paternity Order	Petition for Review of Need for Placement	Support	Warrant	IV-D Support Order	Truancy	Non-JD Juvenile Total	Juvenile Delinquency Total*	Non-JD+JD Total
	Alamosa	1	12	2	0	0	47	0	139	39	178
	Conejos	2	6	0	0	0	26	1	55	5	60
	Costilla	0	2	0	0	0	15	1	35	2	37
12	Mineral	0	0	0	0	0	0	0	1	1	2
12	Rio Grande	0	7	1	0	0	17	7	58	17	75
		1	1	0	0	0	3	3	14	10	24
	Saguache									-	
	Total	4	28 5	3	0	0	108	12	302	74	376
	Kit Carson	0		0	0	0	12	1	28	14	42
	Logan	0	6	0	2	0	33	1	116	36	152
40	Morgan	3	5	0	2	0	18	19	118	31	149
13	Phillips	0	0	0	0	0	1	0	8	5	13
	Sedgwick	0	0	1	0	0	0	0	3	9	12
	Washington	0	0	0	0	0	3	0	21	9	30
	Yuma	0	1	0	0	0	6	0	19	10	29
	Total	3	17	1	4	0	73	21	313	114	427
	Grand	1	0	0	1	0	2	0	11	7	18
4.4	Moffat	2	3	0	1	0	11	6	39	31	70
14	Routt	1	0	0	1	0	9	0	25	11	36
	Total	4	3	0	3	0	22	6	75	49	124
	Baca	1	1	0	1	0	5	0	10	2	12
	Cheyenne	0	0	0	0	0	0	0	3	2	5
15	Kiowa	0	0	0	0	0	7	0	11	2	13
	Prowers	10	4	0	11	0	31	1	87	17	104
	Total	11	5	0	12	0	43	1	111	23	134
	Bent	0	1	0	0	0	11	5	24	9	33
16	Crowley	7	3	0	7	0	11	3	42	2	44
16	Otero	18	4	0	55	0	9	24	163	16	179
	Total	25	8	0	62	0	31	32	229	27	256
	Adams	39	90	0	7	0	339	239	1,411	534	1,945
17	Broomfield	2	7	0	0	0	41	7	107	49	156
	Total	41	97	0	7	0	380	246	1,518	583	2,101
	Arapahoe	118	117	1	49	2	405	99	1,309	910	2,219
	Douglas	9	8	0	1	0	119	70	522	554	1,076
18	Elbert	1	2	0	1	0	6	0	36	18	54
	Lincoln	2	0	1	2	0	13	0	33	8	41
	Total	130	127	2	53	2	543	169	1,900	1,490	3,390
19	Weld	11	37	0	5	0	413	218	1,306	655	1,961
20	Boulder	6	35	0	0	3	156	46	533	377	910
21	Mesa	11	58	0	0	6	241	26	708	385	1,093
	Dolores	0	0	0	0	0	0	0	6	1	7
22	Montezuma	2	0	0	4	3	2	0	38	96	134
	Total	2	0	0	4	3	2	0	44	97	141
	State Total Percent of State Total	433 2%	1,309 6%	13 0%	183 1%	17 0%	4,182 18%	1,842 8%	14,521 64%	8,326 36%	22,847 100%

Table 22:
District Court Juvenile
Delinquency Filings by Case Type
Fiscal Year 2019

District Court Location Arson Assaut Violation Burglary Tampering Abuse Mischier Animals Court Influence Drugs Escape	Judicial				Bail		Bribery -	Child	Criminal	Cruelty to	Delinquent Case Remand from District	Driving Under the		
1	DISTRICT						<u> </u>							-
Total 5	4													
Puerfano	•				-		-							
Huerfano		Iotai	5	156	7	33	7	0	41	3	Ü	Ü	33	2
S	2	Denver Juvenile	0	113	0	74	0	0	44	1	0	0	40	2
S		Huerfano	0	8	0	0	0	0	2	0	0	1	8	0
### El Paso 12 279 0 150 14 0 91 2 0 2 477 5 5 701 15 288 0 153 15 0 91 2 0 0 0 7 0 0 0 0 0 0	3	Las Animas	0	10	0	3	0	0	2	0	0	0	0	0
Total Total 15 288		Total	0	18	0	3	0	0	4	0	0	1	8	0
Total Total 15 288														
Total 15 288 0 153 15 0 91 2 0 2 54 5														
Clear Creek Clear Creek Eagle 1	4													
Eagle		Total	15	288	0	153	15	0	91	2	0	2	54	5
Eagle														
Summit														
Summit Total T T T T T T T T T	_													
Total	5							-						
Archuleta														
Charles		Total	1	15	0	3	0	1	1	0	0	1	20	0
Charles		A l l . 4 -	0		0	0	0	•	0	0			0	0
San Juan Total T														
Delta O 9 1 5 O O 4 O O 2 5 O O	6				-									
Delta O 3 O O O O O O O O														
Gunison Hinsdale O O O O O O O O O		rotar	U	9	,	5	U	U	4	U	U	2	5	U
Gunison Hinsdale O O O O O O O O O		Delta	0	3	0	3	0	0	4	0	٥	0	4	1
Thinsdale No No No No No No No N														
The following content of the following conte														
Ouray San Miguel O	7													
San Miguel Total 2														
Total 2 13 0 6 0 0 14 0 0 1 11 3		•												
Section Sect														
Solution Solution														
Total 0 84 0 34 0 0 44 1 1 12 96 0		Jackson	0	0	0	0	0	0	0	0	0	0	0	0
g Garfield Pitkin No. 0 13 0 4 0 0 0 2 0 0 9 0 Pitkin Rio Blanco 2 0 0 4 0 0 0 0 0 0 0 0 0 0 0 0 0 0 0 0 0 0 0 0 0 0 0 0 0 0 0 0 0 0 0 0 0 0 0 0 0 0 0 0 0 0 0 0 0 0 0 0 0 0 0 0 0 0 0 0 0 0 0 0 0 0 0 0 0 0 0 0 0 0 0 0 0 0 0 0 0 0 0 0 0 0 0 0 0	8	Larimer	0	84	0	34	0	0	44	1	1	12	96	0
9		Total	0	84	0	34	0	0	44	1	1	12	96	0
9		0.5.1	•	40				•			•	•	•	•
Rio Blanco 2 0 0 4 0 0 2 0 0 0 1 0 0 1 0 0 1 0 0														
Total 2 14 0 11 0 0 2 2 0 0 0 10 0 10 Pueblo 3 39 1 23 0 0 23 0 0 0 9 4 Chaffee 0 2 0 0 0 0 0 0 0 0 0 0 3 0 Custer 0 4 0 0 0 0 0 0 0 0 0 0 1 0 0 Fremont 0 27 0 5 0 0 2 0 0 0 1 2 0 Park 0 3 0 1 0 0 0 2 0 0 1 2 0	9													
10														
Chaffee 0 2 0 0 0 0 0 0 0 0 0 3 0 Custer 0 4 0 0 0 0 0 0 0 1 0 0 0 1 0 0 0 0 1 1 0 0 0 1 1 0 0 0 0 0 0 0 0 0 0 0 0 0 0 0 0 0 0 0 0		iotal	2	14	U	11	U	U	2	2	U	U	10	U
Custer 0 4 0 0 0 0 0 0 0 1 0 0 0 0 1 1 1 0 0 1 1 1 0 0 1 1 1 0 0 1 1 0 0 1 1 0 0 1 1 0 0 1 1 0 0 1 1 0 0 1 1 1 1 1 1 1 1 1 1 1 1 1 1 1 1 1 1 1 1	10	Pueblo	3	39	1	23	0	0	23	0	0	0	9	4
Custer 0 4 0 0 0 0 0 0 0 1 0 0 0 0 1 1 1 0 0 1 1 1 0 0 1 1 1 0 0 1 1 0 0 1 1 0 0 1 1 0 0 1 1 0 0 1 1 0 0 1 1 1 1 1 1 1 1 1 1 1 1 1 1 1 1 1 1 1 1		Chaffee	0	2	0	0	0	0	0	0	0	0	3	0
11 Fremont 0 27 0 5 0 0 2 0 0 0 5 0 Park 0 3 0 1 0 0 2 0 0 1 2 0														
Park 0 3 0 1 0 0 2 0 0 1 2 0	11													
Total 0 36 0 6 0 0 4 0 0 2 10 0		Total	0	36	0	6	0	0	4	0	0	2	10	0

Table 22:
District Court Juvenile
Delinquency Filings by Case Type
Fiscal Year 2019

Judicial											Municipal Charge other than
District	Court Location	Forgery	Fraud	Gambling	Harassment	Homicide	Impersonation	Incest	Kidnapping	Menacing	Curfew
1	Gilpin	0	0	0	0	0	0	0	0	1	0
•	Jefferson <i>Total</i>	1 1	0 <i>0</i>	0 <i>0</i>	16 <i>16</i>	1 1	7 7	4 4	1 1	24 25	0 <i>0</i>
2	Denver Juvenile	1	0	0	12	17	2	2	3	41	0
	Huerfano	0	0	0	5	2	0	0	0	1	0
3	Las Animas	0	0	0	2	0	0	0	0	1	0
	Total	0	0	0	7	2	0	0	0	2	0
	El Paso	1	2	0	75	17	5	1	5	34	1
4	Teller	0	0	1	3	1	0	0	0	1	0
	Total	1	2	1	78	18	5	1	5	35	1
	Clear Creek	0	0	0	0	0	0	0	0	0	0
	Eagle	0	0	0	1	0	0	0	0	0	0
5	Lake	0	0	0	6	0	0	0	1	1	0
	Summit	0	0	0	1	0	0	0	0	1	0
	Total	0	0	0	8	0	0	0	1	2	0
	Archuleta	0	1	0	2	0	0	0	0	1	0
6	La Plata	0	0	0	1	0	0	0	0	1	0
	San Juan	0 0	0 1	0 <i>0</i>	0	0 <i>0</i>	0 <i>0</i>	0 0	0 <i>0</i>	0	0 <i>0</i>
	Total	U	7	U	3	U	U	U	U	2	U
	Delta	0	0	0	1	0	0	0	0	1	0
	Gunnison	0	0	0	0	0	0	0	0	1	0
_	Hinsdale	0	0	0	0	0	0	0	0	0	0
7	Montrose	0	0 0	0	1 1	0 0	1 0	0	0 0	4 0	0 0
	Ouray San Miguel	0	0	0	1	0	0	0	0	0	0
	Total	0	o	Ö	4	0	1	o	Ö	6	0
	11	0	0	0	4	0	0	0	0	0	0
8	Jackson Larimer	0	0 1	0	1 34	3	0 9	0	0 0	0 14	0
J	Total	0	1	0	35	3	9	0	0	14	0
	0	0	0	0	5	0	0	0	0	4	0
	Garfield Pitkin	0	0	0	0	0 0	0	2	0	1 1	0 0
9	Rio Blanco	0	0	0	0	0	0	0	0	0	0
	Total	o	Ö	ō	5	0	Ö	2	Ö	2	Ö
10	Pueblo	1	0	0	13	0	2	0	1	17	0
	Chaffee	0	0	0	1	0	0	0	0	0	0
	Custer	0	0	0	0	0	0	0	0	0	0
11	Fremont	0	0	0	8	0	0	0	0	6	0
	Park	0	0	0	0	0	0	0	0	1	0
	Total	0	0	0	9	0	0	0	0	7	0

Table 22:
District Court Juvenile
Delinquency Filings by Case Type
Fiscal Year 2019

					Possession		Public		
Judicial District	Court Location	Other	Perjury	Pornography	of Alcohol by Minor	Prostitution	Peace and Order	Robbery	Runaway
District	Gilpin	0	0	0	0	0	0	0	0
1	Jefferson	141	0	0	0	0	2	17	0
	Total	141	Ö	Ö	o	Ö	2	17	ō
2	Denver Juvenile	158	0	0	0	1	1	95	10
	Huerfano	4	0	0	1	0	0	0	0
3	Las Animas	3	0	0	0	0	1	0	0
	Total	7	Ö	Ö	1	Ö	1	Ö	ō
	El Paso	102	0	0	10	0	24	49	0
4	Teller <i>Total</i>	2 104	0 0	0 <i>0</i>	1 11	0 0	0 24	0 49	0 <i>0</i>
	iotai	104	U	U	11	U	24	49	U
	Clear Creek	0	0	0	0	0	0	0	0
	Eagle	1	0	0	0	0	1	0	1
5	Lake	5	0	0	0	0	1	1	0
	Summit	4	1 1	0	1	0 <i>0</i>	0 2	0	0
	Total	10	7	0	1	U	2	1	1
	Archuleta	1	0	0	2	0	0	0	0
6	La Plata	7	0	0	0	0	0	1	0
· ·	San Juan	0	0	0	0	0	0	0	0
	Total	8	0	0	2	0	0	1	0
	Delta	1	0	0	1	0	1	1	0
	Gunnison	1	0	0	0	0	0	0	0
	Hinsdale	0	0	0	0	0	0	0	0
7	Montrose	8	0	0	0	0	0	0	0
	Ouray	1	0	0	0	0	0	0	0
	San Miguel <i>Total</i>	0 11	0 <i>0</i>	0 <i>0</i>	0 1	0 <i>0</i>	0 1	0 1	0 <i>0</i>
	rotar	''	· ·	v	,	Ü	,	,	Ü
	Jackson	0	0	0	0	0	0	0	0
8	Larimer	94	0	0	6	0	19	2	0
	Total	94	0	0	6	0	19	2	0
	Garfield	12	0	0	0	0	0	0	0
	Pitkin	5	0	0	Ö	0	Ö	0	0
9	Rio Blanco	2	0	0	0	0	0	0	0
	Total	19	0	0	0	0	0	0	0
10	Durbb	40	0	0	0	0	-	6	•
10	Pueblo	18	U	U	U	0	5	6	0
	Chaffee	1	0	0	0	0	0	0	0
	Custer	0	0	0	0	0	0	0	0
11	Fremont	5	0	0	0	0	0	0	0
	Park	0	0	0	0	0	0	1	0
	Total	6	0	0	0	0	0	1	0

Table 22:
District Court Juvenile
Delinquency Filings by Case Type
Fiscal Year 2019

									l
Judicial		Sex				Vehicular	Vehicular		
District	Court Location	Offenses	Tampering	Theft	Trespass	Assault	Homicide	Weapon	Total
	Gilpin	0	0	0	0	0	0	0	6
1	Jefferson	45	2	79	26	0	0	28	664
	Total	45	2	79	26	0	0	28	670
2	Denver Juvenile	52	1	142	36	0	0	94	942
	Huerfano	2	0	0	0	0	0	0	34
3	Las Animas	1	0	4	1	0	0	1	34 29
ŭ	Total	3	0	4	1	0	0	1	63
	, otar		Ü	,	,	•	Ŭ		- 00
	El Paso	98	0	224	86	0	0	68	1,404
4	Teller	3	1	1	0	0	0	1	38
	Total	101	1	225	86	0	0	69	1,442
			_				_		
	Clear Creek	1 8	0	0 5	0 2	0	0 0	1 0	6 34
5	Eagle Lake	1	0	2	1	0	0	0	34 24
J	Summit	1	0	6	1	0	0	1	24 35
	Total	11	0	13	4	0	0	2	99
	rotar	''	Ü	75	4	Ü	Ü	2	33
	Archuleta	1	0	1	1	0	0	0	18
6	La Plata	3	0	6	1	0	0	0	38
· ·	San Juan	0	0	0	0	0	0	0	0
	Total	4	0	7	2	0	0	0	56
	D-14-	_	1	6	4	0	0		37
	Delta Gunnison	4 0	0	4	1	0 0	0	1 0	9
	Hinsdale	0	0	0	0	0	0	0	0
7	Montrose	5	0	6	7	0	1	3	64
	Ourav	Ö	0	0	0	0	0	0	5
	San Miguel	0	0	1	3	0	0	0	7
	Total	9	1	17	15	0	0	4	122
	Jackson	0	0	0	0	0	0	0	1
8	Larimer	19	4	110	35 35	0	0 <i>0</i>	18	640
	Total	19	4	110	35	0	U	18	641
	Garfield	5	2	8	0	0	0	2	65
	Pitkin	2	0	1	1	0	0	0	14
9	Rio Blanco	1	0	0	0	0	0	1	13
	Total	8	2	9	1	0	0	3	92
10	Pueblo	7	0	26	10	0	0	14	222
	0h. "		4			0	0	0	40
	Chaffee Custer	3 0	1 0	4	1 0	0	0 0	0	16 8
11	Fremont	2	0	3 5	0	0	0	0 1	8 66
	Park	1	0	0	0	1	0	0	13
	Total		1	12	1	1	0	1	103
	iotai		,	. 4	,	,	J	,	, ,,,,

Table 22:

District Court Juvenile Delinquency Filings by Case Type Fiscal Year 2019

Judicial District	Court Location	Arson	Assault	Bail Violation	Burglary	Bribery - Tampering	Child Abuse	Criminal Mischief	Cruelty to Animals	Delinquent Case Remand from District Court	Driving Under the Influence	Drugs	Escape
	Alamosa	0	4	0	4	0	0	3	0	0	0	1	5
	Conejos	0	1	0	0	0	0	0	0	0	0	0	0
40	Costilla	0	0	0	0	0	0	0	0	0	0	0	0
12	Mineral	0 0	0 3	0	0	0	0 0	0	0	0	0	0	0
	Rio Grande Saguache	0	2	0 0	3 3	0 0	0	1 0	1 1	0 0	0 0	1 1	0 0
	Total	0	10	0	10	Ö	0	4	2	0	Ö	3	5
	7000			ŭ	, ,	· ·	•	•	-	·	· ·	ŭ	ū
	Kit Carson	0	0	0	3	0	0	1	0	0	0	0	0
	Logan	2	6	0	0	0	0	1	0	0	0	3	0
	Morgan	0	10	0	2	0	0	1	0	0	0	1	0
13	Phillips	0 0	1 0	0 0	0 2	0 0	0 0	0	0 0	0 0	0 0	2 2	0
	Sedgwick Washington	0	1	0	3	0	0	1	0	0	0	1	0
	Yuma	0	2	0	0	0	0	2	0	0	0	0	0
	Total	2	20	0	10	Ö	0	6	0	0	Ö	9	0
	Grand	0	0	0	0	0	0	0	0	0	0	1	0
14	Moffat	0	5	0	7	0	0	3	0	0	0	0	0
	Routt	0	0	0	1	0	0	0	0	0	2	3	0
	Total	0	5	0	8	0	0	3	0	0	2	4	0
	Baca	0	0	0	0	0	0	0	0	0	0	1	0
	Cheyenne	0	0	0	1	0	0	1	0	0	Ö	0	Ö
15	Kiowa	0	0	0	0	0	0	0	0	0	0	0	0
	Prowers	0	2	1	1	0	0	2	0	0	1	0	0
	Total	0	2	1	2	0	0	3	0	0	1	1	0
	Bent	0	6	0	0	0	0	0	0	0	0	1	0
	Crowley	0 0	6 2	0	0	0	0	0	0	0 0	0 0	0	0
16	Otero	0	5	0	2	0	0	1	0	0	0	0	0
	Total	Ö	13	ō	2	Ö	Ö	1	Ö	0	ō	1	Ö
	Adams	4	81	0	41	0	2	18	1	0	0	34	3
17	Broomfield	0	7	0	2	0	0	0	0	0	0	9	0
	Total	4	88	0	43	0	2	18	1	0	0	43	3
	Arapahoe	4	162	2	82	0	1	43	0	0	0	37	52
	Douglas	1	70	0	17	1	0	32	0	0	1	122	0
18	Elbert	0	2	0	0	0	0	0	0	0	0	2	0
	Lincoln	0	0	0	0	0	0	0	0	0	0	0	0
	Total	5	234	2	99	1	1	75	0	0	1	161	52
19	Weld	9	123	0	41	0	3	48	0	0	5	52	0
20	Boulder	6	45	3	17	1	1	29	0	0	0	22	0
21	Mesa	2	92	3	6	1	1	28	0	0	0	34	11
	Dolores	0	1	0	0	0	0	0	0	0	0	0	0
22	Montezuma	1	15	0	3	0	0	11	0	0	0	8	0
	Total	1 57	16	0	3	0	0	11	0	0	0	8	0
Per	State Total cent of State Total	57 1%	1,433 17%	12 0.14%	592 7%	19 0.23%	9 0.11%	498 6%	12 0.14%	1 0.01%	30 0%	634 8%	87 1%

Table 22:
District Court Juvenile
Delinquency Filings by Case Type
Fiscal Year 2019

Judicial											Municipal Charge other than
District	Court Location	Forgery	Fraud	Gambling	Harassment	Homicide	Impersonation	Incest	Kidnapping	Menacing	Curfew
	Alamosa	0	0	0	0	1	0	0	0	0	0
	Conejos	0	0	0	2	0	0	0	0	0	0
	Costilla	0	0	0	0	0	0	0	0	1	0
12	Mineral	0	0	0	0	0	0	0	0	0	0
	Rio Grande	0	0	0	1	1	0	0	0	0	0
	Saguache	0	0	0	0	0	0	0	0	1	0
	Total	0	0	0	3	2	0	0	0	2	0
	Kit Carson	1	0	0	1	0	0	0	0	1	0
	Logan	0	0	0	2	2	0	0	0	3	0
	Morgan	0	0	0	3	0	0	0	0	3	0
13	Phillips	0	0	0	0	0	0	0	0	0	0
.5	Sedgwick	0	0	0	0	0	0	0	0	0	0
	Washington	0	0	0	0	0	0	0	0	0	0
	Yuma	0	0	0	0	0	0	0	0	0	0
	Total	1	0	0	6	2	0	0	0	7	0
				_					_		_
	Grand	0	0	0	1	0	0	1	0	0	0
14	Moffat	0	0	0	2	0	1	0	0	0	0
	Routt	0	0	0	0	0	0	0	0	0	0
	Total	0	0	0	3	0	1	1	0	0	0
	B	0	0	0	0	0	•	•	0		0
	Baca	0	0	0	0	0	0	0	0	0	0
15	Cheyenne	0	0	0	0	0	0	0	0	0	0
15	Kiowa	0	0	0	0	0	0	0	0	0	0
	Prowers	0 <i>0</i>	0 <i>0</i>	0 <i>0</i>	2 2	0 <i>0</i>	0 <i>0</i>	0 0	0 <i>0</i>	1 1	0 <i>0</i>
	Total	U	U	U	2	U	U	U	U	,	U
	Bent	0	0	0	0	1	0	0	0	0	0
	Crowley	0	0	0	0	0	0	0	0	0	0
16	Otero	0	0	0	1	1	0	0	0	0	0
	Total	0	0	0	1	2	0	0	o	0	0
	70147	Ŭ	Ü	Ŭ	,	-	Ü	·	Ü	Ü	Ŭ
	Adams	0	0	0	17	6	4	1	4	15	0
17	Broomfield	0	0	0	1	0	0	0	0	4	0
	Total	0	0	0	18	6	4	1	4	19	0
	Arapahoe	0	0	0	18	5	1	1	3	25	0
	Douglas	3	0	0	33	1	1	2	0	6	0
18	Elbert	0	0	0	0	0	0	0	0	0	0
	Lincoln	0	0	0	2	0	0	0	0	0	0
	Total	3	0	0	53	6	2	3	3	31	0
40			_	^		_	•	•		00	_
19	Weld	1	0	0	20	2	3	0	4	22	0
20	Davidston	2		0	11	1	•	•	5	16	0
20	Boulder	3	1	0	14	1	2	0	5	16	0
21	Mesa	0	2	0	17	0	6	2	0	18	1
41	iviesa	J	2	U	17	U	U	2	U	10	,
	Dolores	0	0	0	0	0	0	0	0	0	0
22	Montezuma	0	1	0	3	0	0	0	Ö	5	0
	Total	Ö	1	Ö	3	Ö	Ö	Ö	Ö	5	Ö
	State Total	12	8	1	330	62	44	16	27	274	2
Per	rcent of State Total	0.14%	0.10%	0.01%	4%	0.74%	1%	0.19%	0.32%	3%	0%

Table 22:
District Court Juvenile
Delinquency Filings by Case Type

Fiscal Year 2019

					Possession		Public		
Judicial District	Court Location	Other	Danis	B	of Alcohol	Prostitution	Peace and Order	Robbery	D
DISTRICT			Perjury	Pornography	by Minor				Runaway
	Alamosa Conejos	1 0	0 0	0	0	0 0	0 0	0 0	0 0
	Costilla	0	1	0	0	0	0	0	0
12	Mineral	0	0	0	0	0	1	0	0
	Rio Grande	0	0	0	0	0	2	0	0
	Saguache	0	0	0	0	0	0	1	0
	Total	1	1	0	0	0	3	1	0
	Kit Carson	2	0	0	0	0	2	0	0
	Logan	1	0	0	0	0	1	0	0
	Morgan	6	0	0	0	0	0	0	0
13	Phillips	0	0 0	0	0	0 0	0	0 0	0 0
	Sedgwick Washington	1 0	0	0	0	0	0 1	0	0
	Yuma	2	0	0	0	0	0	0	0
	Total	12	Ö	o	o	Ö	4	ō	o
	Grand	0	0	0	0	0	0	0	0
14	Moffat	3	0	0	1	0	2	0	0
	Routt	0	0	0	0	0	0	0	0
	Total	3	0	0	1	0	2	0	0
	Baca	0	0	0	0	0	0	0	0
	Cheyenne	0	0	0	0	0	0	0	0
15	Kiowa	1	0	0	0	0	0	0	0
	Prowers	2	0	0	0	0	0	0	0
	Total	3	0	0	0	0	0	0	0
	Bent	0	0	0	1	0	0	0	0
16	Crowley	0	0	0	0	0	0	0	0
	Otero	0	0	0	0	0	0	1	0
	Total	0	0	0	1	0	0	1	0
45	Adams	44	0	0	0	0	11	40	0
17	Broomfield	2 46	0 <i>0</i>	0 <i>0</i>	0 <i>0</i>	0 <i>0</i>	2 13	1 <i>41</i>	0 <i>0</i>
	Total								
	Arapahoe	107	0	0	0	0	22	85	0
18	Douglas	63	0	0	29	0	5	7	0
18	Elbert	6	0	0	0	0	0	0	0
	Lincoln <i>Total</i>	1 177	0 <i>0</i>	0 <i>0</i>	0 29	0 <i>0</i>	1 28	0 92	0 <i>0</i>
19	Weld	94	0	0	5	0	8	8	0
20		26	0	0	1	0	22	20	0
20	Boulder	36						20	
21	Mesa	36	0	0	1	0	5	3	0
	Dolores	0	0	0	0	0	0	0	0
22	Montezuma	9	0	0	2	0	5	5	0
	Total	9	0	0	2	0	5	5	0
Pero	State Total cent of State Total	993 12%	2 0.02%	0 0.00%	62 1%	1 0.01%	145 2%	344 4%	11 0.13%

Table 22:
District Court Juvenile
Delinquency Filings by Case Type
Fiscal Year 2019

Judicial District	Court Location	Sex Offenses	Tampering	Theft	Trespass	Vehicular Assault	Vehicular Homicide	Weapon	Total
	Alamosa	8	0	11	1	0	0	0	39
	Conejos	2	Ö	0	0	0	0	0	5
	Costilla	0	0	0	0	0	0	0	2
12	Mineral	0	0	0	0	0	0	0	1
	Rio Grande	3	0	0	1	0	0	0	17
	Saguache	1	0	0	0	0	0	0	10
	Total	14	0	11	2	0	0	0	74
	Kit Carson	0	0	1	0	0	1	1	14
	Logan	11	0	2	0	0	1	1	36
	Morgan	1	0	3	0	0	0	1	31
13	Phillips	1	0 0	1 0	0 2	0 0	0 0	0	5 9
	Sedgwick Washington	2 1	0	0 1	0	0	0	0	9
	wasnington Yuma	3	0	1	0	0	0	0	10
	Total	19	0	9	2	0	0	3	114
	Grand	2	0	1	0	0	0	1	7
14	Moffat	1	0	2	3	1	0	0	31
	Routt	4	0	1	0	0	0	0	11
	Total	7	0	4	3	1	0	1	49
	Baca	0	0	1	0	0	0	0	2
15	Cheyenne	0	0	0	0	0	0	0	2
15	Kiowa Prowers	1 2	0 0	0 1	0 2	0 0	0 0	0 0	2 17
	Total	3	0	2	2	0	0	0	23
	Bent	0	0	0	0	0	0	0	9
	Crowley	0	Ö	0	0	0	Ö	0	2
16	Otero	3	0	1	0	0	0	1	16
	Total	3	0	1	0	0	0	1	27
47	Adams	51	1	67	41	3	0	45	534
17	Broomfield	3	0 1	8	8	0	0 <i>0</i>	2	49
	Total	54		75	49	3		47	583
	Arapahoe	32	0	126	56	0	0	46	910
40	Douglas	33	1	94	22	2	0	8	554
18	Elbert	4	0	4	0	0	0	0	18
	Lincoln	3	0	1	0	0	0 <i>0</i>	0	8 1 400
	Total	72	1	225	78	2		54	1,490
19	Weld	43	0	108	39	1	0	16	655
20	Boulder	28	0	76	20	0	0	8	377
21	Mesa	21	5	35	33	3	0	19	385
	Dolores	0	0	0	0	0	0	0	1
22	Montezuma	2	0	20	6	0	0	0	96
	Total	2	0	20	6	0	0	0	97
Pero	State Total cent of State Total	531 6%	19 0.23%	1,210 15%	451 5%	11 0.13%	0 0.00%	383 5%	8,326 100%

Table 23:
District Court Mental Health
Filings by Case Type
Fiscal Year 2019

ludialal		Alaahal	Davida mandalli.		Involuntary	Land	Laws Tarre	Long Term		Chart	Short	70 !!	
Judicial District	Court Location	Alcohol /Drugs	Developmentally Disabled	Evaluation	Medication Procedure	Legal Disability	Long Term Certification	Change of Venue	Other	Short Term	Term COV	72 Hour Hold	Total
	Gilpin	0	0	0	0	0	0	0	0	6	0	1	7
1	Jefferson	40	4	7	0	0	6	0	0	625	0	0	682
	Total	40	4	7	0	0	6	0	0	631	0	1	689
2	Denver Probate	28	5	22	37	0	32	11	0	1,332	1	0	1,468
	Huerfano	0	0	0	0	0	0	0	0	3	0	1	4
3	Las Animas	0	0	0	0	0	0	0	0	11	0	0	11
	Total	0	0	0	0	0	0	0	0	14	0	0	15
	El Paso	16	3	3	0	0	7	3	0	603	0	669	1,304
4	Teller	0	0	0	0	0	0	0	0	22	0	20	42
	Total	16	3	3	0	0	7	3	0	625	0	689	1,346
	Clear Creek	0	0	0	0	0	0	0	0	8	0	0	8
	Eagle	0	0	0	0	0	0	0	0	26	0	0	26
5	Lake	0	0	0	0	0	0	0	0	2	0	0	2
	Summit	0	0	0	0	0	0	0	0	19	0	0	19
	Total	0	0	0	0	0	0	0	0	55	0	0	55
	Archuleta	0	0	0	0	0	0	0	0	5	0	1	6
6	La Plata	0	0	0	0	0	0	0	0	50	1	3	54
	San Juan	0	0	0	0	0	0	0	0	0	0	0	0
	Total	0	0	0	0	0	0	0	0	55	1	4	60
	Delta	0	1	0	0	0	0	0	0	11	0	0	12
	Gunnison	0	0	0	0	0	0	0	0	7	0	0	7
_	Hinsdale	0	0	0	0	0	0	0	0	0	0	0	0
7	Montrose	0	1	0	0	0	0	0	0	23	0	0	24
	Ouray	0	0	0	0	0	0	0	0	1	0	0	1
	San Miguel	0 0	0	0	0 <i>0</i>	0	0 <i>0</i>	0	0 <i>0</i>	2	0	0	2
	Total		2	0		0		0		44	0	0	46
	Jackson	0	0	0	0	0	0	0	0	0	0	0	0
8	Larimer	1	1	2	0	0	0	0	3	486	0	20	513
	Total	1	1	2	0	0	0	0	3	486	0	20	513
	Garfield	0	0	0	0	0	0	0	0	18	0	0	18
9	Pitkin	0	0	0	0	0	0	0	0	3	0	4	7
Ī	Rio Blanco	1	0	0	0	0	0	0	0	1	0	2	4
	Total	1	0	0	0	0	0	0	0	22	0	6	29
10	Pueblo	4	13	16	141	0	5	1	0	203	0	6	389
	Chaffee	2	0	0	0	0	0	0	0	19	0	0	21
	Custer	0	0	0	0	0	1	0	0	1	0	1	3
11	Fremont		0	0	0	0	0	0	0	36	0	0	36
	Park	0	0	0	0	0	0	0	0	3	0	5	8
	Total	2	0	0	0	0	1	0	0	59		6	68

Table 23:
District Court Mental Health
Filings by Case Type
Fiscal Year 2019

					iscai i	Car D	713						
Judicial District	Court Location	Alcohol /Drugs	Developmentally Disabled	Evaluation	Involuntary Medication Procedure	Legal Disability	Long Term Certification	Long Term Change of Venue	Other	Short Term	Short Term COV	72 Hour Hold	Total
	Alamosa	0	0	0	0	0	0	0	0	11	0	10	21
	Conejos	0	0	0	0	0	0	0	0	0	0	3	3
	Costilla	0	0	0	0	0	0	0	0	0	0	5	5
12	Mineral	0	0	0	0	0	0	0	0	1	0	2	3
	Rio Grande	0	0	0	0	0	0	0	0	12	0	8	20
	Saguache		0	0	0	0	0	0	0	4	0	6	10
	_												
	Total	0	0	0	0	0	0	0	0	28	0	34	62
	Kit Carson	0	0	0	0	0	0	0	0	4	0	7	11
	Logan	0	0	0	0	0	0	0	1	18	0	12	31
	Morgan	0	1	0	0	0	0	0	0	18	0	6	25
	Phillips	-	0	0	0	0	0	Ö	0	0	0	4	4
13	Sedgwick		0	0	0	0	0	0	0	1	0	0	1
		-	0	0				0		2		-	
	Washington				0	0	0		0		0	1	3
	Yuma	0	0	0	0	0	0	0	1	0	0	2	3
	Total	0	1	0	0	0	0	0	2	43	0	32	78
	Grand	0	0	0	0	0	0	0	0	8	0	0	8
	Moffat	0	0	0	0	0	0	0	0	2	0	1	3
14	Routt		0	0	0	0	0	Ö	0	5	0	0	5
	Total	o	0	0	0	0	0	Ö	o	15	o	1	16
	Basa		0	0	0	0	0	0	0	1	0	2	
	Baca	0	0	0	0	0	0	0	0		0	3	4
	Cheyenne	0	0	0	0	0	0	0	0	1	0	0	1
15	Kiowa	0	0	0	0	0	0	0	0	1	0	0	1
	Prowers	0	0	0	0	0	0	0	0	5	0	0	5
	Total	0	0	0	0	0	0	0	0	8	0	3	11
	Bent	0	0	0	0	0	1	0	0	1	0	0	2
16	Crowley	0	0	0	0	0	0	0	0	3	0	0	3
10	Otero	0	0	2	0	0	0	1	0	27	0	0	30
	Total	0	0	2	0	0	1	1	0	31	0	0	35
	Adams	8	3	1	0	0	7	0	0	539	0	0	558
17	Broomfield	0	0	0	0	Ö	1	0	0	35	0	0	36
	Total	8	3	1	o	Ö	8	0	0	574	Ö	Ö	594
	Arapahoe	12	5	7	0	2	18	1	0	870	1	0	916
	Douglas	9	0	4	2	0	9	3	0	216	0	2	245
18	Elbert	0	0	0	0	0	0	0	0	14	0	1	15
	Lincoln	0	0	0	0	0	0	0	0	6	0	0	6
	Total	21	5	11	2	2	27	4	0	0 1,106	1	3	1,182
19	Weld	11	1	0	0	0	1	0	0	246	0	0	259
20	Boulder	1	1	1	0	0	2	4	0	469	2	0	480
21	Mesa	0	11	0	0	0	1	0	0	358	0	0	370
20	Dolores	0	0	0	0	0	0	0	0	0	0	0	0
22	Montezuma	0	0	1	0	0	0	0	0	9	0	4	14
	Total	0	0	1	0	0	0	0	0	9	0	4	14
	State Total	133	50	66	180	2	91	24	5	6,413	5	809	7,779
	Percent State Total	2%	1%	1%	2%	0%	1%	0.31%	0.06%	82%	0.06%	10%	100%

Table 24:
District Court Probate
Filings by Case Type
Fiscal Year 2019

Judicial District	Court Location	Ancillary Proceedings	Conservatorship/ Adult	Conservator/ Guardian- Adult	Conservatorship/ Minor	Conservatorship/ Guardian-Minor	Determination of Heirship	Foreign Protective Proceeding
	Gilpin		0	0	0	0	0	0
1	Jefferson	15	26	55	13	1	9	0
	Total	19	26	55	13	1	9	0
2	Denver Probate	16	38	60	7	2	4	1
	Huerfano	14	1	0	0	0	0	0
3	Las Animas	8	0	1	1	1	2	0
	Total	22	1	1	1	1	2	0
	El Paso	22	21	51	51	4	2	0
4	Teller	7	1	0	2	0	1	0
	Total	29	22	51	53	4	3	0
	Clear Creek	4	0	1	2	0	0	0
	Eagle		1	0	1	1	0	0
5	Lake	2	0	1	0	0	1	0
	Summit	22	0	0	0	0	0	0
	Total	54	1	2	3	1	1	0
	Archuleta	12	0	0	1	0	1	0
•	La Plata	30	3	4	0	0	2	0
6	San Juan	0	0	0	0	0	0	0
	Total	42	3	4	1	0	3	0
	Delta	0	4	4	1	0	0	0
	Gunnison	6	0	0	1	0	1	0
	Hinsdale	2	0	0	0	0	1	0
7	Montrose	2	1	4	1	2	1	0
	Ouray	2	0	0	0	0	0	0
	San Miguel	3	0	0	1	0	0	0
	Total	15	5	8	4	2	3	0
	Jackson	0	0	0	0	0	1	0
8	Larimer	14	16	24	13	4	6	0
	Total	14	16	24	13	4	7	0
	Garfield	2	1	0	2	0	0	1
	Pitkin	14	2	2	1	0	0	0
9	Rio Blanco		0	1	1	0	3	0
	Total	23	3	3	4	0	3	1
10	Pueblo	20	7	20	17	0	7	0
	Chaffee	5	0	6	0	0	1	1
	Custer	3	0	0	1	0	1	0
11	Fremont		2	2	2	0	3	0
	Park	22	0	0	0	0	2	0
	Total	37	2	8	3	o	7	1

Table 24:
District Court Probate
Filings by Case Type
Fiscal Year 2019

							Public		
Judicial		Guardianship/	Guardianship/	Intestate	Intestate		Administrator	Registration of	Single*
District	Court Location		Minor	Formal	Informal	Other	Statement	Foreign Order	
	Gilpin	0	0	1	4	0	0	1	0
1	Jefferson	73	106	31	274	4	29	0	56
	Total	73	106	32	278	4	29	1	56
2	Denver Probate	123	51	64	353	21	39	2	83
	Huerfano	2	0	3	11	0	0	0	0
3	Las Animas	5	1	3	14	0	0	0	0
	Total	7	1	6	25	0	0	0	0
	El Paso	148	169	40	296	0	0	0	63
4	Teller	8	3	0	13	0	0	0	0
	Total	156	172	40	309	0	0	0	63
	Clear Creek	0	0	1	10	0	0	0	0
	Eagle	4	8	1	15	1	0	1	1
5	Lake	0	1	0	3	0	0	0	0
_	Summit	2	0	0	8	0	0	0	0
	Total	6	9	2	36	1	ō	1	1
	Archuleta	4	2	0	8	0	0	2	1
	La Plata	9	8	1	18	0	0	0	6
6	San Juan	0	0	0	1	0	0	0	0
	Total	13	10	1	27	0	0	2	7
	Delta	14	5	8	31	0	1	0	5
	Gunnison	1	3	2	9	1	0	0	1
	Hinsdale	0	0	0	1	0	0	0	0
7	Montrose	4	4	4	33	0	0	0	2
	Ouray	0	0	0	5	0	0	0	0
	San Miguel	0	1	0	4	0	0	0	0
	Total	19	13	14	83	1	1	0	8
	Jackson	0	0	0	8	1	0	0	0
8	Larimer	53	24	7	142	1	20	0	20
	Total	53	24	7	150	2	20	o	20
	Garfield	5	9	1	21	0	0	1	1
	Pitkin	2	2	1	7	0	0	0	2
9	Rio Blanco	0	5	0	4	1	0	0	1
	Total	7	16	2	32	1	0	1	4
10	Pueblo	48	52	39	146	0	0	1	14
	Chaffee	3	5	0	10	0	0	0	4
	Custer	1	0	0	6	0	0	0	0
11	Fremont	11	12	3	49	1	0	0	0
	Park	0	4	1	42	1	0	0	1
	Total	15	21	4	107	2	0	0	5

Table 24:
District Court Probate
Filings by Case Type
Fiscal Year 2019

Judicial		Special Administrator	Special Administrator	Testate	Testate		Trust	Uniform Veterans Guardianship	Will	
District	Court Location	Formal	Informal	Formal	Informal	Trust		Act	Transfer	Total
	Gilpin	0	0	3	7	3	1	0	0	24
1	Jefferson	10	1	71	824	28	155	0	2	1,783
	Total	10	1	74	831	31	156	0	2	1,807
2	Denver Probate	16	2	115	660	67	222	0	11	1,957
	Huerfano	0	0	1	20	1	0	0	0	53
3	Las Animas	0	0	2	19	0	1	0	0	58
	Total	0	0	3	39	1	1	0	0	111
									-	
	El Paso	8	0	79	648	26	109	0	4	1,741
4	Teller	0	0	5	33	1	3	0	0	77
	Total	8	Ö	84	681	27	112	Ö	4	1,818
		_	*					*		,
	Clear Creek	0	0	2	21	0	1	0	0	42
	Eagle	0	0	4	38	5	18	0	0	125
5	Lake	0	0	0	10	2	0	0	0	20
	Summit	-	0	6	21	2	2	0	0	63
	Total	o	Ö	12	90	9	21	Ö	Ö	250
									-	
	Archuleta		0	4	23	0	6	0	0	64
6	La Plata	0	0	5	55	3	12	0	0	156
	San Juan	0	0	0	1	0	0	0	0	2
	Total	0	0	9	79	3	18	0	0	222
	Delta	0	0	10	70	0	2	0	0	155
	Gunnison	1	0	2	19	0	4	0	0	51
	Hinsdale	0	0	1	3	0	0	0	0	8
7	Montrose	0	1	4	55	2	4	0	0	124
	Ouray	0	0	3	7	0	2	0	0	19
	San Miguel	0	0	1	6	0	1	0	0	17
	Total	1	1	21	160	2	13	0	0	374
	Jackson	0	0	0	5	0	0	0	0	15
8	Larimer	3	1	25	394	20	62	0	1	850
	Total	3	1	25	399	20	62	0	1	865
	Garfield	1	0	7	64	1	6	0	0	123
9	Pitkin	0	0	3	26	0	7	0	0	69
	Rio Blanco	0	0	0	8	0	0	0	0	31
	Total	1	0	10	98	1	13	0	0	223
10	Pueblo		3	32	234	2	22	0	1	672
	Chaffee	1	0	1	42	0	8	0	0	87
	Custer	0	0	0	6	0	1	0	0	19
11	Fremont		0	5	68	1	8	0	0	175
	Park	0	0	3	30	2	4	0	0	112
	Total	2	0	9	146	3	21	0	0	393

Table 24:
District Court Probate
Filings by Case Type
Fiscal Year 2019

				Conservator/				Foreign
Judicial District	Court Location	Ancillary Proceedings	Conservatorship/ Adult	Guardian- Adult	Conservatorship/ Minor	Conservatorship/ Guardian-Minor	Determination of Heirship	Protective Proceeding
	Alamosa	2	4	0	0	0	0	0
	Conejos	7	0	0	0	0	0	0
	Costilla	34	3	0	0	0	2	0
12	Mineral	3	1	0	0	0	0	0
	Rio Grande	8	2	0	0	0	0	0
	Saguache	6	1	0	0	0	0	0
	Total	60	11	0	0	0	2	0
	Kit Carson	3	1	0	0	0	5	0
	Logan	5	2	1	2	1	1	0
	Morgan	4	3	5	1	0	4	0
13	Phillips	0	0	2	1	0	1	0
13	Sedgwick	2	0	0	0	0	0	0
	Washington		0	0	1	0	6	0
	Yuma	4	0	2	3	0	0	0
	Total		6	10	8	1	17	0
	Grand	10	0	1	0	0	3	0
	Moffat	12	0	0	0	0	8	0
14	Routt		0	1	1	0	1	0
	Total	36	0	2	1	0	12	0
	Baca	4	0	0	1	0	5	0
	Cheyenne		0	0	0	0	1	0
15	Kiowa	8	0	0	0	0	2	0
	Prowers		2	1	1	0	3	0
	Total	23	2	1	2	Ö	11	ō
	Bent	4	1	1	0	0	0	0
	Crowley	2	0	0	1	0	2	0
16	Otero		1	0	4	0	5	0
	Total		2	1	5	o	7	o
	Adams	10	8	51	40	2	11	2
17	Broomfield	10	0	4	6	1	0	0
"	Total	11	8	55	46	3	11	2
						7	7	
	Arapahoe	10 4	42 9	51 30	37 40	0	0	1 1
18	Douglas	ll .						
10	Elbert		0	6	0	1	4	0
	Lincoln Total	1 18	0 51	0 87	1 78	0 8	2 13	0 2
19	Weld	41	5	19	23	3	108	0
20	Boulder	15	7	39	24	3	5	0
21	Mesa	6	17	29	12	0	4	1
	Dolores	1	0	2	0	0	1	0
22	Montezuma	9	2	2	0	2	4	0
	Total	10	2	4	0	2	5	0
	State Total	538	235	483	318	35	244	8
Perc	ent of State Total	3%	1%	3%	2%	0.22%	2%	0.05%

Table 24:
District Court Probate
Filings by Case Type
Fiscal Year 2019

							Public		
Judicial District	Court Location	Guardianship/ Adult	Guardianship/ Minor	Intestate Formal	Intestate Informal	Other	Administrator Statement	Registration of Foreign Order	Single* Transaction
	Alamosa	5	2	5	9	0	0	0	3
	Conejos	4	1	7	3	0	0	0	0
	Costilla	4	0	21	15	0	0	0	0
12	Mineral	2	0	1	2	0	0	0	0
	Rio Grande	4	2	5	12	0	0	1	2
	Saguache	1	1	3	5	0	0	0	0
	Total	20	6	42	46	0	0	1	5
	Kit Carson	3	3	0	6	1	0	0	2
	Logan	3	2	2	10	1	0	0	0
	Morgan	2	14	5	19	2	0	0	3
13	Phillips	0	1	0	4	1	0	0	0
13	Sedgwick	0	0	0	3	0	0	0	0
	Washington	0	0	2	6	0	0	0	0
	Yuma	2	2	1	8	0	0	2	0
	Total	10	22	10	56	5	0	2	5
	Grand	1	3	1	11	0	0	0	0
14	Moffat	2	5	0	12	0	0	0	1
1-4	Routt	1	1	1	11	0	0	0	1
	Total	4	9	2	34	0	0	0	2
	Васа	2	4	0	13	0	0	0	1
	Cheyenne	1	0	0	2	0	0	0	0
15	Kiowa	0	0	0	2	0	0	0	0
	Prowers	4	12	2	15	1	0	0	0
	Total	7	16	2	32	1	0	0	1
	Bent	2	0	0	6	0	0	0	0
	Crowley	1	0	0	6	0	0	0	0
16	Otero	3	4	2	14	0	0	0	6
	Total	6	4	2	26	o	o	Ö	6
	Adams	60	88	40	222	7	18	1	49
17	Broomfield	10	8	3	23	0	2	1	5
	Total	70	96	43	245	7	20	2	54
	Arapahoe	94	94	45	267	7	6	1	85
	Douglas	41	34	16	53	0	2	0	28
18	Elbert	3	3	2	9	0	0	0	1
	Lincoln	1	4	1	8	0	0	0	0
	Total	139	135	64	337	7	8	1	114
19	Weld	49	66	20	255	2	6	1	48
20	Boulder	51	28	11	112	3	0	1	19
21	Mesa	50	77	27	77	2	8	1	9
	Dolores	1	2	0	5	0	0	0	0
22	Montezuma <i>Total</i>	7 8	14 16	1 1	30 35	2 2	0 0	1 1	1 1
Perc	State Total ent of State Total	934 6%	950 6%	435 3%	2,801 17%	61 0.38%	131 1%	18 0.11%	525 3%

Table 24:
District Court Probate
Filings by Case Type
Fiscal Year 2019

Judicial			Special Administrator	Testate	Testate		Trust	Uniform Veterans Guardianship	Will	
District	Court Location	Formal	Informal	Formal	Informal	Trust	Registrations	Act	Transfer	Total
	Alamosa	0	0	8	18	0	1	0	0	57
	Conejos	0	0	3	8	0	0	0	0	33
	Costilla	0	0	17	13	0	0	0	0	109
12	Mineral	0	0	0	3	0	0	0	0	12
	Rio Grande		0	3	13	0	1	0	0	53
	Saguache	0	0	1	8	0	0	0	0	26
	Total	0	0	32	63	0	2	0	0	290
	Kit Carson		0	1	12	0	3	0	0	40
	Logan	0	0	9	29	0	3	0	1	72
	Morgan	0	0	5	33	1	3	0	0	104
13	Phillips	0	0	2	11	0	3	0	0	26
	Sedgwick		0	0	12	0	2	0	0	19
	Washington	0	0	1	17	1	1	0	0	37
	Yuma	0	0	1	21	1	3	0	0	50
	Total	0	0	19	135	3	18	0	1	348
	Grand	0	0	2	19	0	3	0	0	54
14	Moffat	0	0	2	21	1	7	0	0	71
	Routt	1	0	0	29	2	10	0	0	74
	Total	1	0	4	69	3	20	0	0	199
	Baca	0	0	0	9	0	1	0	0	40
	Cheyenne	0	0	3	3	1	3	0	0	22
15	Kiowa	0	0	3	4	2	1	0	0	22
	Prowers	0	0	1	16	0	2	0	0	63
	Total	0	0	7	32	3	7	0	0	147
	Bent	0	0	3	12	0	0	0	0	29
16	Crowley	0	0	0	9	0	0	0	0	21
10	Otero	0	0	4	32	0	1	0	0	77
	Total	0	0	7	53	0	1	0	0	127
	Adams	7	1	59	364	11	47	0	1	1,099
17	Broomfield	0	0	12	75	3	15	0	2	171
	Total	7	1	71	439	14	62	0	3	1,270
	Arapahoe	8	1	84	628	38	116	0	1	1,630
	Douglas	2	0	28	253	14	84	0	0	639
18	Elbert	0	0	4	24	0	2	0	0	62
	Lincoln	0	0	2	16	0	1	0	0	37
	Total	10	1	118	921	52	203	0	1	2,368
19	Weld	4	3	60	358	8	21	0	0	1,100
20	Boulder	5	1	48	415	41	86	0	3	917
21	Mesa	0	0	49	176	6	41	0	0	592
	Dolores	0	0	2	6	0	1	0	0	21
22	Montezuma	0	0	2	40	1	2	0	0	120
	Total	0	0	4	46	1	3	0	0	141
	State Total	75	14	813	6,124	297	1,125	0	27	16,191
Perce	ent of State Total	0.46%	0.09%	5%	38%	2%	7%	0.00%	0.17%	100%



County Court Judges

*This list contains the names of Judges that served during FY2019.

First Judicial District

Gilpin: David C. Taylor
Jefferson: Bradley A. Burback
Verna L. Carpenter
Susan L. Fisch
Corinne Magid
Karolyn (KJ) Moore
Mark M. Randall
Harold Sargent
Ryan Stuart
Thomas E. Vance
Jean Woodford

Denver County Court

Theresa Spahn, Presiding Judge Johnny Barajas Brian T. Campbell Andrea Eddy Adam Espinoza Beth Faragher Olympia Fay Clarisse M. Gonzales-Magnall Gary Jackson Kerri Lombardi Chelsea Malone Isabel Pallares Nicole Rodarte Andre L. Rudolph Barry Schwartz Fran Simonet **Judith Smith**

Third Judicial District

John "Clay" McKisson Las Animas: Bruce Billings Las Animas: John Mochel Huerfano: Dawn Mann

Fourth Judicial District

El Paso: Christopher E. Acker
Meredith Patrick Cord
Jessica Curtis
Samuel Evig
Laura Findorff
Shannon Gerhart
Karla J. Hansen
Larry D. Martin
Douglas J. Miles
D. Denise Peacock
Ann M. Rotolo
Stephen J. Sletta
Regina Walter
Daniel S. Wilson
Teller: Theresa Kilgore

Fifth Judicial District

Clear Creek: Cynthia Jones Eagle: Rachel Fresquez Lake: Johnathan Shamis Summit: Edward J. Casias

Sixth Judicial District

Archuleta: Justin Fay La Plata: Dondi Osborne San Juan: Anthony D. Edwards

Seventh Judicial District

Delta: Jin Ho Pak Gunnison: Ashley M. Burgemeister Hinsdale: Alvin K. Lutz Montrose: Bennett A. Morris Ouray: Zachary Martin San Miguel: Susanne Ross

Eighth Judicial District

Jackson: Cindy L. Wilson Larimer: Mary Joan Berenato Kraig S. Ecton Joshua B. Lehman Thomas L. Lynch Peter E. Schoon, Jr.

Ninth Judicial District

Garfield: Paul Metzger Jonathan B. Pototsky Pitkin: Erin Fernandez-Ely Rio Blanco: Laurie A. Noble

Tenth Judicial District

Pueblo: Steve Fieldman David Lobato Roberto Silva

Eleventh Judicial District

Chaffee: William P. Alderton Custer: Amanda Hunter Fremont: Alexandra Robak Park: Brian L. Green

Twelfth Judicial District

Alamosa: Daniel Walzl
Conejos: Kimberly Cortez-Rodriguez
Costilla: Kimberly Wood
Mineral: Ruth M. Acheson
Rio Grande: Barbara A. Zollars
Saguache: Anna N. Ulrich

<u>Thirteenth Judicial District</u> Kit Carson: Michael Grinnan

Logan: Ray Ann Brammer
Morgan: Michael K. Schingle
Morgan: Dennis Brandenburg
Phillips: Kimbra Killin
Sedgwick: James Craig Dolezal
Washington: Kelly Hansen
Yuma: Kristei Jones

Fourteenth Judicial District

Grand: Nicholas Catanzarite Moffat: Sandra Gardner Routt: James H. Garrecht

Fifteenth Judicial District

Baca: Debra M. Gunkel Cheyenne: Gerald Keefe Kiowa: Gary W. Davis Prowers: Lane Porter

Sixteenth Judicial District

Bent: Samuel S. Vigil Crowley: Richard Medina Otero: Douglas R. Manley

Seventeenth Judicial District

Adams: Brian N. Bowen
Michael A. Cox
Martin (M.J.) Flaum
Cindy Hoang-Ha Thi Dang
Bryon L. Howell
Leroy D. Kirby
Sabino E. Romano
Dianna Roybal
Broomfield: Amy Bockman

Eighteenth Judicial District

Arapahoe: Colleen Clark
Chantel E. Contiguglia
Kelly LaFave
Anne M. Ollada
Michael Roche
Cheryl Rowles-Stokes
John Scipione
Don J. Toussaint
Darren L. Vahle
Joshua Williford
Douglas: Lawrence R. Bowling
Monica J. Gomez
Susanna Meissner-Cutler
Elbert: Palmer L. Boyette
Lincoln: Truston Lee Fisher

Nineteenth Judicial District

Weld: John J. Briggs Michele L. Meyer Dana J. Nichols Charles S. Unfug

Twentieth Judicial District

Boulder: David A. Archuleta Noel Blum Elizabeth Brodsky Zachary Malkinson Jonathon Martin Kristy Martinez Karolyn Moore

Twenty-First Judicial District

Mesa: Michael J. Grattan Craig P. Henderson Bruce R. Raaum

Twenty-Second Judicial District

Dolores: E. Dale Boyd

Montezuma: JenniLynn E. Lawrence

County Court

Colorado's county courts serve the citizens of each of the state's 64 counties. Every county has a county court served by one or more judges. County judges handle cases involving serious public safety issues such as misdemeanor cases, felony advisements, setting bonds, and preliminary hearings. County judges also issue search warrants and protection orders in cases involving domestic violence, preside over traffic cases, civil actions involving no more than \$25,000 (increased from \$15,000 on January 1, 2019), and conduct jury trials. Appeals from the county court may be made to the district court.

Small claims courts are divisions of county court. Individuals are allowed to argue their own cases and have speedy decisions on civil matters involving no more than \$7,500. Court sessions are held during the day or evening to accommodate the public. There are no jury trials in small claims courts, and magistrates sometimes hear these cases rather than a judge. No plaintiff may file more than two claims per month or eighteen claims per year in small claims court.

In Fiscal Year 2019, there were 412,806 case filings at the county court level. Compared to Fiscal Year 2018, county court filings in Fiscal Year 2019 have decreased by 0.26 percent to the current level of filings. The greatest area of decrease was in Small Claims filings, which decreased by 4.79 percent. The greatest area of growth was in Felony Complaints, which increased by 6.99 percent.

Specific information regarding each county court is available at http://www.courts.state.co.us/Courts/County/Choose.cfm.

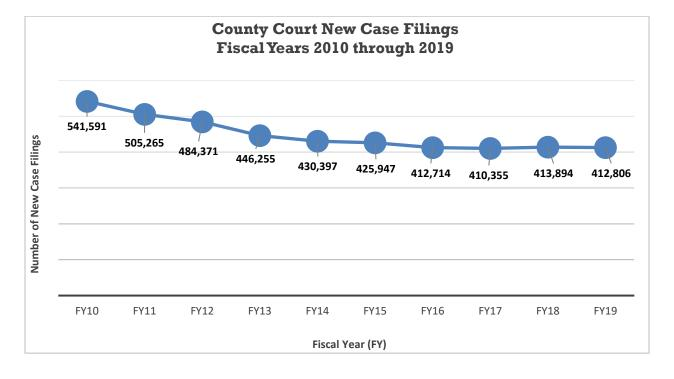
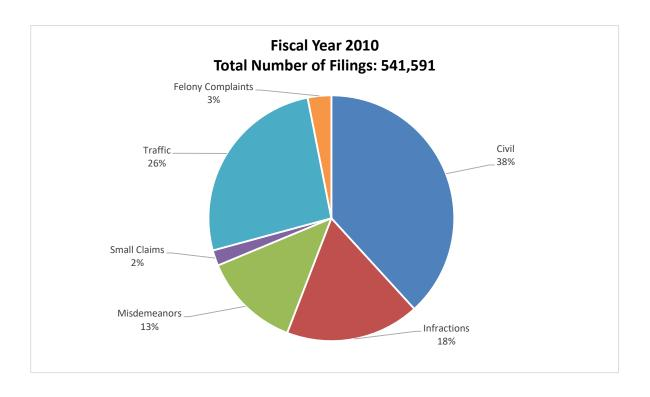


Chart 3 and Chart 4: County Court Case Filings -- Proportion of Cases by Type Ten Year Comparison



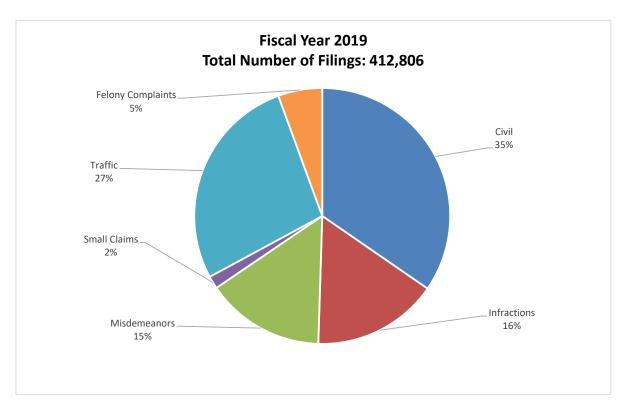


Table 25: County Court Filings, Terminations and Percent Change Fiscal Years 2018 and 2019 (Numbers do not include Denver County Court)

Filings	s Compared to P	revious Year	
Case Class	FY18	FY19	Percent Change
Civil	143,591	142,877	-0.50%
Infractions	65,344	65,572	0.35%
Misdemeanors	62,589	61,951	-1.02%
Small Claims	6,990	6,655	-4.79%
Traffic	113,865	112,733	-0.99%
Felony Complaints	21,515	23,018	6.99%
Total	413,894	412,806	-0.26%

Terminati	ons Compared t	o Previous Year	
Case Class	FY18	FY19	Percent Change
Civil	142,319	142,038	-0.20%
Infractions	65,996	65,343	-0.99%
Misdemeanors	60,748	60,108	-1.05%
Small Claims	6,713	6,935	3.31%
Traffic	113,648	110,139	-3.09%
Felony Complaints	21,515	23,018	6.99%
Total with Felony Complaints	410,939	407,581	-0.82%
Total without Felony Complaints	389,424	384,563	-1.25%

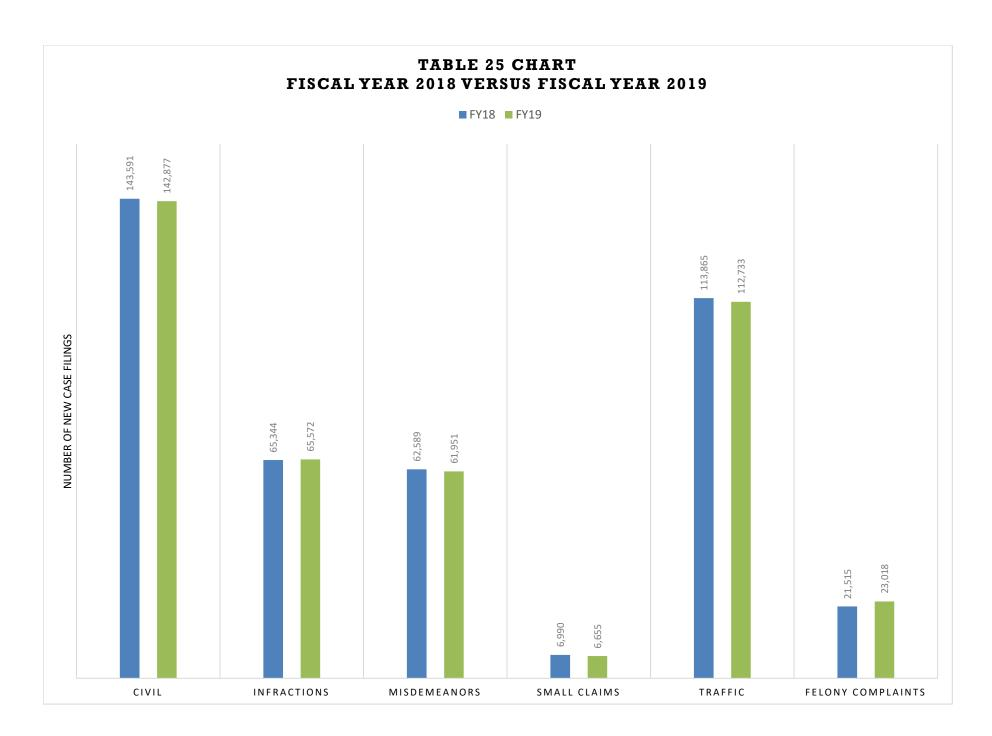


Table 26:
County Court Caseload
Fiscal Year 2010 to Fiscal Year 2019

(Numbers do not include Denver County Court)

Case Class	FY10	FY11	FY12	FY13	FY14	FY15	FY16	FY17	FY18	FY19
CIVIL	FIIU	FIII	FIIZ	FIIS	F114	FIIS	FIIO	ЕПИ	F110	FIIS
New Cases Filed	206,954	200,250	193,282	174.466	158,525	144,868	138,631	140,462	143,591	142,877
Cases Terminated	205,545	199,308	192,635	174,554	132,170	144,018	137,744	138,286	142,319	142,038
Cases Terrimated	200,010	100,000	102,000	11 1,00 1	102,170	111,010	101,111	100,200	112,010	1 12,000
INFRACTIONS										
New Cases Filed	95,557	84,610	75,464	67,581	69,515	70,375	69,782	66,561	65,344	65,572
Cases Terminated	95,786	87,072	76,228	68,033	67,854	71,664	70,107	66,823	65,996	65,343
MISDEMEANORS										
New Cases Filed	69,695	67,137	70,068	62,740	60,585	62,131	60,682	61,298	62,589	61,951
Cases Terminated	69,232	68,187	67,482	65,310	57,193	59,852	59,799	59,396	60,748	60,108
SMALL CLAIMS										
New Cases Filed	11,097	9,629	9,117	8,171	7,589	7,404	7,309	7,118	6,990	6,655
Cases Terminated	11,010	9,707	9,244	8,357	6,710	7,245	7,266	6,896	6,713	6,935
TRAFFIC										
New Cases Filed	141,493	126,788	121,112	115,465	117,389	124,922	118,215	115,370	113,865	112,733
Cases Terminated	146,373	135,046	124,842	115,706	114,112	114,989	116,252	114,885	113,648	110,139
EEL ONLY COMPLIAINTS (-)	16 705	16 0E1	45 220	17 022	16 704	16 047	10.005	40.540	04 545	22.040
FELONY COMPLAINTS (a)	16,795	16,851	15,328	17,832	16,794	16,247	18,095	19,546	21,515	23,018
TOTAL			40.4.0=4		400 00=			440.000	440.004	440.000
New Cases Filed	541,591	505,265	484,371	446,255	430,397	425,947	412,714	410,355	413,894	412,806
Cases Terminated (b)	527,946	499,320	470,431	431,960	378,039	397,768	391,168	386,286	389,424	384,563

⁽a) Felony complaints represent the number of criminal cases, docketed as (CR), that begin in county court. The processing of felony cases varies between locations. The counties processing CR cases hear advisements. Some counties do preliminary hearings in county court before moving the case to district court for completion of the felony process. The case can also be reduced to a misdemeanor and remain in county court. The cases retain the same docket number in either county or district court.

⁽b) Does not include felony complaints.

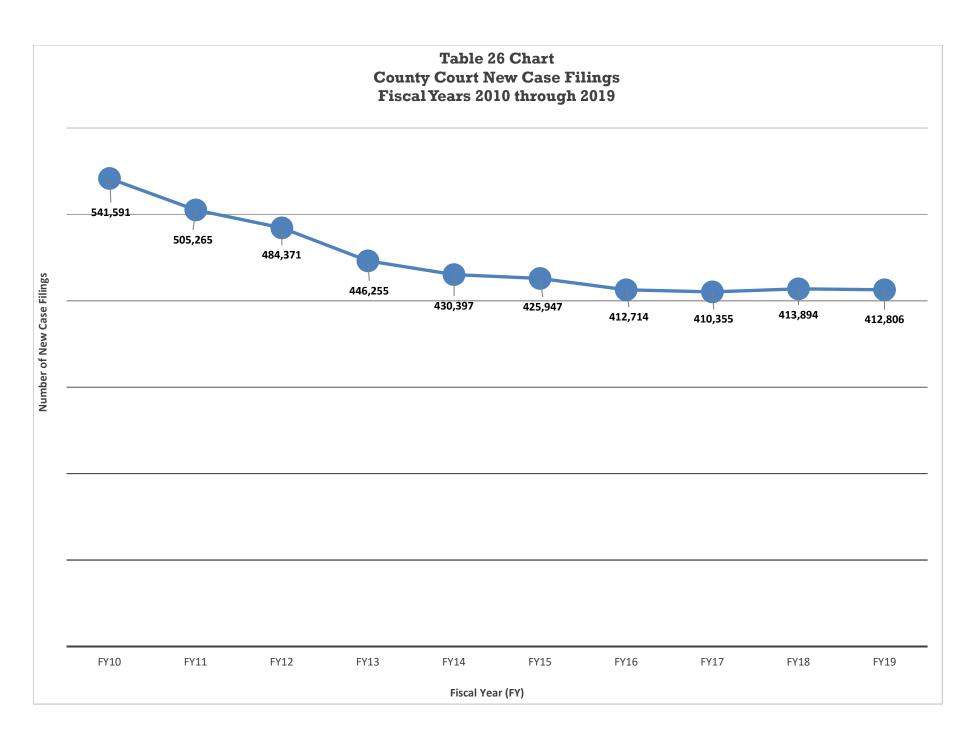


Table 27:
County Court Filings, Terminations and Percent Change
Fiscal Year 2018 and Fiscal Year 2019

Judicial District		Filings		Ter	minations ^(a)	
			Percent			Percent
	FY18	FY19	Change	FY18	FY19	Change
1	48,707	47,049	-3.40%	44,444	41,815	-5.92%
2	141,307	121,502	-14.02%	n/a	n/a	n/a
3	4,370	3,595	-17.73%	4,063	3,541	-12.85%
4	58,063	60,346	3.93%	57,299	57,493	0.34%
5	11,808	11,461	-2.94%	10,927	10,220	-6.47%
6	6,232	5,642	-9.47%	5,672	5,383	-5.10%
7	10,274	9,454	-7.98%	9,387	8,397	-10.55%
8	23,544	22,500	-4.43%	22,754	22,660	-0.41%
9	7,959	7,569	- 4.90%	7,681	7,220	-6.00%
10	15,384	14,677	- 4.60%	14,802	14,421	-2.57%
11	8,230	7,760	-5.71%	7,980	7,642	-4.24%
12	7,836	7,892	0.71%	6,470	6,994	8.10%
13	7,987	7,736	-3.14%	7,303	7,514	2.89%
14	5,815	5,604	-3.63%	5,213	5,085	-2.46%
15	3,805	4,038	6.12%	3,505	3,686	5.16%
16	3,356	3,734	11.26%	3,332	3,581	7.47%
17	54,562	56,817	4.13%	50,284	51,110	1.64%
18	73,242	74,474	1.68%	69,056	69,297	0.35%
19	27,247	25,935	-4.82%	26,447	25,350	-4.15%
20	17,184	17,901	4.17%	14,777	15,052	1.86%
21	15,053	15,404	2.33%	15,237	15,323	0.56%
22	3,236	3,218	-0.56%	2,791	2,779	-0.43%
State Total Without Denver						
County Court (a)	413,894	412,806	-0.26%	389,424	384,563	-1.25%
State Total	555,201	534,308	-3.76%	n/a	n/a	n/a

⁽a) Does not include felony complaints.

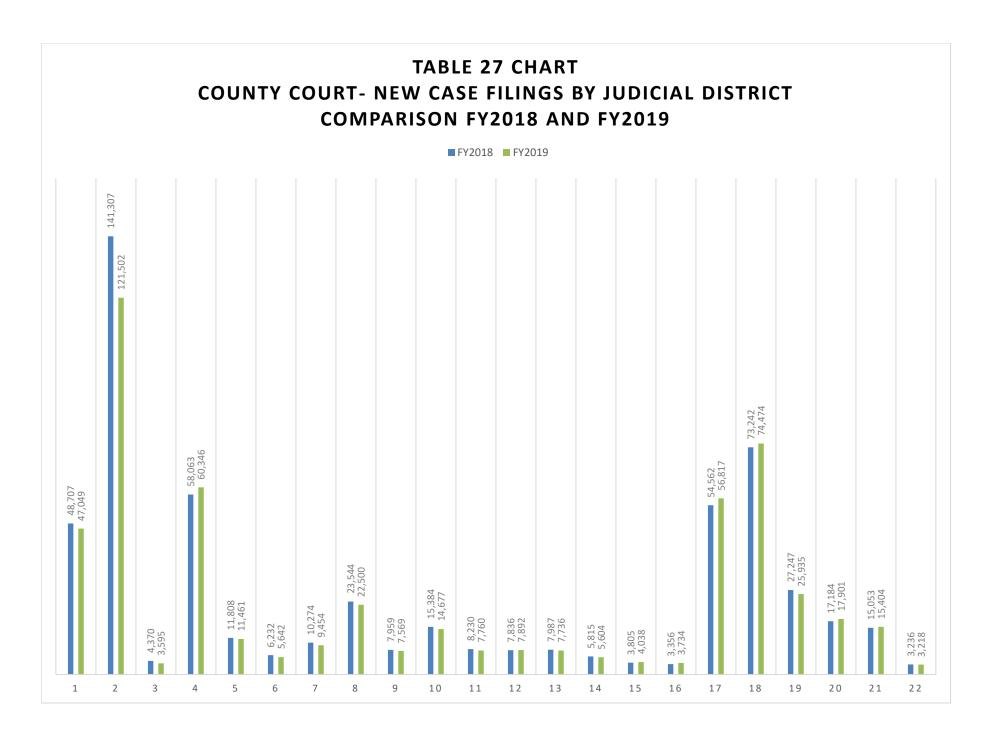


Table 28: County Court Filings and Terminations Fiscal Year 2019

		Ci	ivil	Fel	ony	Misder	meanor	Infrac	ctions	Small	Claims	Tra	iffic	To	otal
Judicial District	Court Location	Filings	Term.	Filings	Term.	Filings	Term.	Filings	Term.	Filings	Term	Filings	Term.	Filings	Term. (c)
District	Gilpin	113	112	283	283	688	652	320	318	7	7	785	754	2,196	1,843
1	Jefferson	16,291	16,200	4,561	4,561	6,206	5,943	5,943	5,923	703	809	11,149	11,097	44,853	39,972
	Total	16,404	16,312	4,844	4,844	6,894	6,595	6,263	6,241	710	816	11,934	11,851	47,049	41,815
2	Denver ^(a)	24,587	n/a ^(b)	9,613	n/a ^(b)	11,383	n/a ^(b)	n/a ^(c)	n/a ^(b)	1,128	n/a ^(b)	74,791	n/a ^(b)	121,502	n/a ^(b)
	Huerfano	158	148	4	4	212	199	445	436	9	7	586	598	1,414	1,388
3	Las Animas	400	390	13	13	426	440	643	656	31	37	668	630	2,181	2,153
	Total	558	538	17	17	638	639	1,088	1,092	40	44	1,254	1,228	3,595	3,541
4	El Paso	23,382	23,111	744	744	8,334	7,520	8,773	8,484	1,064	1,339	15,812	14,807	58,109	55,261
4	Teller <i>Total</i>	413 23,795	386 23,497	50 794	50 794	564 8,898	524 8.044	432 9,205	521 9, <i>005</i>	36 1,100	39 1,378	742 16,554	762 15,569	2,237 60,346	2,232
	rotar	23,793	23,497	194	794	0,090	0,044	9,200	9,005	1,100	1,376	10,554	15,509	00,340	57,493
	Clear Creek	160	159	139	139	379	367	585	584	5	8	834	854	2,102	1,972
	Eagle	423	428	307	307	621	592	1,378	1,319	119	92	1,624	1,370	4,472	3,801
5	Eagle-Basalt	26	22	0	0	65	57	72	75	14	11	135	114	312	279
	Lake	212	220	75	75	175	201	155	154	12	12	199	250	828	837
	Summit Total	276 1,097	275 1,104	297 818	297 818	528 1,768	498 1,715	1,169 3,359	1,166 3,298	74 224	66 189	1,403 <i>4</i> ,195	1,326	3,747	3,331
	rotar	1,097	1,104	010	010	1,700	1,715	3,309	3,290	224	109	4,190	3,914	11,461	10,220
	Archuleta	223	228	132	132	320	284	230	233	18	13	293	245	1,216	1,003
6	La Plata	1,010	1,053	80	80	708	754	878	930	79	88	1,574	1,471	4,329	4,296
·	San Juan	15	12	2	2	22	22	28	27	1	1	29	22	97	84
	Total	1,248	1,293	214	214	1,050	1,060	1,136	1,190	98	102	1,896	1,738	5,642	5,383
	Delta	717	734	411	411	604	569	492	505	41	56	687	682	2.952	2,546
	Gunnison	166	195	98	98	330	340	306	316	29	32	343	334	1,272	1,217
	Hinsdale	9	10	2	2	23	14	12	13	0	0	32	31	78	68
7	Montrose	850	853	549	549	773	828	518	542	73	76	1,040	1,025	3,803	3,324
,	Montrose-Nucla	36	35	17	17	45	44	19	18	6	5	43	40	166	142
	Ouray	28	36	30	30	77	73	242	270	10	10	210	231	597	620
	San Miguel	94	79	66	66	132	118	90	91	16	15	188	177	586	480
	Total	1,900	1,942	1,173	1,173	1,984	1,986	1,679	1,755	175	194	2,543	2,520	9,454	8,397
	Jackson	11	12	1	1	78	69	16	17	3	3	71	70	180	171
8	Larimer	5,101	5,157	105	105	3,199	3,277	3,044	3,019	299	308	3,747	3,882	15,495	15,643
	Larimer-Loveland Total	2,103	2,082	0 106	0 106	1,751 5.028	1,743 5.089	3	2 3.038	97 399	100	2,871 6.689	2,919	6,825	6,846
	Iotai	7,215	7,251	106	106	5,028	5,089	3,063	3,038	399	411	6,689	6,871	22,500	22,660
	Garfield	445	444	57	57	468	450	553	554	80	77	1,109	1,106	2,712	2,631
	Garfield-Rifle	810	848	48	48	784	661	462	465	41	43	1,062	986	3,207	3,003
9	Pitkin	167	154	5	5	242	223	187	190	52	42	398	366	1,051	975
	Rio Blanco-Meeker	55	53	2	2	62	68	177	181	4	4	128	128	428	434
	Rio Blanco-Rangely	24	25	0 112	0	54	49	27	31	7	7	59	65	171	177
	Total	1,501	1,524	112	112	1,610	1,451	1,406	1,421	184	173	2,756	2,651	7,569	7,220
10	Pueblo	6,141	6,066	148	148	2,565	2,708	1,741	1,754	233	227	3,849	3,666	14,677	14,421
	Chaffee	287	309	9	9	674	600	474	460	35	31	386	361	1,865	1,761
	Custer	78	79	6	6	91	98	180	190	6	6	177	160	538	533
11	Fremont	951	966	46	46	751	711	819	859	79	85	987	1,027	3,633	3,648
	Park	284	277	5	5	341	336	539	561	19	20	536	506	1,724	1,700
	Total	1,600	1,631	66	66	1,857	1,745	2,012	2,070	139	142	2,086	2,054	7,760	7,642

Table 28: **County Court Filings and Terminations** Fiscal Year 2019

		Ci	vil	Fel	ony	Misde	meanor	Infrac	ctions	Small	Claims	Tra	iffic	To	otal
Judicial District	Court Location	Filings	Term.	Filings	Term.	Filings	Term.	Filings	Term.	Filings	Term.	Filings	Term.	Filings	Term. (c)
Diotriot	Alamosa	570	586	417	417	355	309	649	683	31	32	730	813	2,752	2,423
	Conejos	162	151	192	192	149	176	283	285	9	9	289	322	1,084	943
	Costilla	100	93	87	87	121	109	389	392	5	4	329	279	1,031	877
12	Mineral	12	12	5	5	18	15	355	337	0	0	126	110	516	474
	Rio Grande	296	308	151	151	284	222	345	353	9	9	463	443	1,548	1,335
	Saguache	151	161	73	73	94	134	354	363	15	17	274	267	961	942
	Total	1,291	1,311	925	925	1,021	965	2,375	2,413	69	71	2,211	2,234	7,892	6,994
	Kit Carson	135	140	18	18	132	135	237	293	24	25	186	182	732	775
	Logan	504	530	26	26	446	365	838	822	45	39	647	578	2,506	2,334
	Morgan	734	810	32	32	562	579	555	540	52	51	836	784	2,771	2,764
13	Phillips	96	91	1	1	74	76	66	65	15	16	117	97	369	345
	Sedgwick	51	49	2	2	49	47	132	115	4	4	72	54	310	269
	Washington	87	90	5	5	70	62	188	193	7	9	130	125	487	479
	Yuma	142	155	1	1	114	106	99	94	13	13	192	180	561	548
	Total	1,749	1,865	85	85	1,447	1,370	2,115	2,122	160	157	2,180	2,000	7,736	7,514
	Grand	158	153	137	137	362	329	636	634	26	30	603	569	1,922	1,715
14	Moffat	310	338	247	247	296	305	307	317	24	22	341	342	1,525	1,324
1-7	Routt	229	239	165	165	468	474	643	654	31	35	621	644	2,157	2,046
	Total	697	730	549	549	1,126	1,108	1,586	1,605	81	87	1,565	1,555	5,604	5,085
	Baca	60	53	0	0	49	47	181	172	5	5	122	104	417	381
	Cheyenne	36	35	2	2	16	15	441	414	3	2	95	68	593	534
15	Kiowa	13	15	0	0	22	28	264	267	4	5	111	75	414	390
	Prowers	324	320	20	20	372	348	955	954	30	30	913	729	2,614	2,381
	Total	433	423	22	22	459	438	1,841	1,807	42	42	1,241	976	4,038	3,686
	Bent	115	130	18	18	172	174	272	261	8	10	161	161	746	736
16	Crowley	90	95	4	4	58	72	116	114	18	15	109	80	395	376
	Otero	626	632	37	37	475	446	826	795	38	34	591	562	2,593	2,469
	Total	831	857	59	59	705	692	1,214	1,170	64	59	861	803	3,734	3,581
	Adams	22,368	22,192	4,592	4,592	5,486	5,494	5,283	5,038	604	545	14,060	14,081	52,393	47,350
17	Broomfield		1,531	434	434	585	546	502	495	56	63	1,289	1,125	4,424	3,760
	Total	23,926	23,723	5,026	5,026	6,071	6,040	5,785	5,533	660	608	15,349	15,206	56,817	51,110
	Arapahoe-Centennial	1,143	1,108	3,526	3,526	4,111	4,061	5,398	5,530	0	0	11,185	11,366	25,363	22,065
	Arapahoe-Littleton	24,253	23,999	0	0	0	14	0	0	913	915	0	33	25,166	24,961
18	Douglas	6,081	5,844	1,215	1,215	2,989	3,001	4,467	4,449	310	312	6,079	6,088	21,141	19,694
10	Elbert	339	313	79	79	160	167	711	742	33	33	461	461	1,783	1,716
	Lincoln	85	85	122	122	167	145	279	305	12	13	356	313	1,021	861
	Total	31,901	31,349	4,942	4,942	7,427	7,388	10,855	11,026	1,268	1,273	18,081	18,261	74,474	69,297
19	Weld	8,841	8,919	110	110	3,762	3,495	4,254	4,325	352	317	8,616	8,294	25,935	25,350
	Boulder	4,156	4,201	2,440	2,440	2,260	2,138	923	871	397	390	2,768	2,763	12,944	10,363
20	Boulder-Longmont		1,816	0	0	1,080	1,007	467	425	0	1	1,585	1,440	4,957	4,689
	Total	5,981	6,017	2,440	2,440	3,340	3,145	1,390	1,296	397	391	4,353	4,203	17,901	15,052
21	Mesa	5,101	5,012	112	112	3,601	3,719	2,704	2,657	221	214	3,665	3,721	15,404	15,323
	Dolores	24	28	11	11	18	16	79	76	3	3	30	28	165	151
22	Montezuma	643	26 646	445	445	682	700	422	449	36	37	825	26 796	3,053	2,628
	Total	667	674	456	456	700	716	501	525	39	40	855	824	3,218	2,779
	otal Without Denver County Court	142.877	142.038	23.018	23.018	61.951	60.108	65.572	65.343	6.655	6.935	112.733	110,139	412.806	384.563
State	Total With Denver	,	,	.,	.,	,,,,,,,,,,,,,,,,,,,,,,,,,,,,,,,,,,,,,,,	,	,.	,	.,	.,	,	·	,	,
	County Court	167,464	n/a ^(a)	32,631	n/a ^(a)	73,334	n/a ^(a)	n/a ^(a)	n/a ^(b)	7,783	n/a ^(a)	187,524	n/a ^(b)	534,308	n/a ^(a)

 ⁽a) Termination numbers are not available.
 (b) Denver County Traffic and Infractions are combined.
 (c) Termination totals do not include Felony Complaints.

Table 29: Court and Jury Trials for County Court Fiscal Year 2019

		С	ivil	Misde	meanor	Small Claims	Tra	ffic	Infractions	To	tal**
Judicial		Court	Jury	Court	Jury		Court	•	Final	Court	Jury
District	Court Location	Trials	Trials	Trials	Trials	Court Trials	Trials	Trials	Hearings*	Trials	Trials
	Gilpin	3	0	1	4	3	1	6	7	8	10
1	Jefferson	86	3	12	119	165	8	93	35	271	215
	Total	89	3	13	123	168	9	99	42	279	225
				_		_	_				
_	Huerfano	1	0	0	1	1	0	1	14	2	2
3	Las Animas	4	0	0	2	14	0	0	7	18	2
	Total	5	0	0	3	15	0	1	21	20	4
				_		400		40	0.0		
	El Paso	75	2	7	83	126	4	46	30	212	131
4	Teller	19	0	3	6	29	2	12	37	53	18
	Total	94	2	10	89	155	6	58	67	265	149
	Class Crask		0	2	4	0		2	0	_	•
	Clear Creek	0	0	3 2	4 3	0	2	2	9	5	6
	Eagle Baselt	2	0	0		35 5	0	-	36	41	6
5	EagleBasalt Lake	2 0	0 0	1	0 4	3	0	0 2	0 0	7 4	0 6
	Summit	2		0	4	21	6	3	1	29	7
	Total	6	0 <i>0</i>	6	4 15	64	10	3 10	46	86	25
	i Otai	0	U	0	15	04	10	10	40	00	20
	Archuleta	1	0	7	3	5	0	1	35	13	4
	La Plata	8	0	2	11	28	0	9	61	38	20
6	San Juan	0	0	0	0	0	0	1	0	0	1
	Total	9	0	9	14	33	0	11	96	51	25
	rotar		U	3	17	33	"	,,	30	3,	20
	Delta	3	0	0	4	5	0	3	4	8	7
	Gunnison	Ö	0	2	1	6	1	3	23	9	4
	Hinsdale	ő	0	0	0	0	0	2	1	Ō	2
_	Montrose	3	0	3	7	50	2	9	24	58	16
7	Montrose-Nucla	1	0	0	2	5	0	0	0	6	2
	Ouray	0	0	0	1	8	1	1	3	9	2
	San Miguel	0	0	0	2	5	1	1	7	6	3
	Total	7	0	5	17	79	5	19	62	96	36
	Jackson	0	0	0	0	2	0	0	0	2	0
8	Larimer	17	1	2	17	59	3	9	14	81	27
0	Larimer-Loveland	3	0	0	17	21	0	6	0	24	23
	Total	20	1	2	34	82	3	15	14	107	50
	Garfield	18	0	0	6	37	1	10	9	56	16
	Garfield-Rifle	3	0	0	2	10	0	0	4	13	2
9	Pitkin	5	0	0	1	22	0	3	23	27	4
	Rio Blanco-Meeker	-	0	0	0	0	0	0	2	0	0
	Rio Blanco-Rangely	0	0	0	0	3	0	0	1	3	0
	Total	26	0	0	9	72	1	13	39	99	22
10	Pueblo	104	0	2	35	66	1	17	24	173	52
10	Fueblo	104	U		30	00	'	17	4 4	1/3	JZ
	Chaffee	0	0	1	4	2	0	3	1	3	7
	Custer		0	Ó	0	4	0	0	5	5	0
11	Fremont		0	1	6	8	2	7	19	21	13
	Park		Ö	3	7	10	1	3	6	17	10
	Total	14	0	5	17	24	3	13	31	46	30
	, otar		•	, ,	.,			, 0	٠,	,,,	00

Table 29: **Court and Jury Trials for County Court** Fiscal Year 2019

loodiatal		C Court	ivil Jury	Misde Court	meanor Jury	Small Claims	Tra Court	ffic	Infractions	Tot Court	tal** Jury
Judicial District	Court Location		Trials	Trials	Trials	Court Trials		Trials	Final Hearings*	Trials	Trials
Diotriot	Alamosa		0	0	5	5	1	4	2	6	9
	Conejos		0	1	0	2	2	1	4	6	1
	Costilla	0	0	0	1	2	2	1	1	4	2
12	Mineral	0	0	0	0	0	1	0	3	1	0
	Rio Grande	0	0	0	2	2	0	0	3	2	2
	Saguache	2	0	0	2	6	1	0	5	9	2
	Total	3	0	1	10	17	7	6	18	28	16
	Kit Carson	1	0	0	0	7	0	1	0	8	1
	Logan	16	2	0	5	18	0	4	0	34	11
	Morgan	25	1	1	8	32	1	0	13	59	9
13	Phillips	0	0	0	0	6	0	1	2	6	1
	Sedgwick		0	0	1	3	1	0	0	6	1
	Washington		0	1	2	5	0	0	1	6	2
	Yuma	2	0	0	1	1	0	0	0	3	1
	Total	46	3	2	17	72	2	6	16	122	26
	Grand		0	0	2	15	2	2	8	18	4
14	Moffat		0	0	6	14	0	1	2	26	7
	Routt		0	4	7	18	1	9	5	26	16
	Total	16	0	4	15	47	3	12	15	70	27
	Baca	2	0	0	0	4	0	0	0	6	0
	Cheyenne	0	0	0	0	1	0	0	2	1	0
15	Kiowa	0	0	0	0	2	0	0	14	2	0
	Prowers	3	0	0	1	16	3	2	6	22	3
	Total	5	0	0	1	23	3	2	22	31	3
	Bent	1	0	1	2	5	0	1	3	7	3
16	Crowley	1	0	0	0	8	0	0	2	9	0
	Otero	5	0	1	7	22	2	1	10	30	8
	Total	7	0	2	9	35	2	2	15	46	11
	Adams	125	2	1	91	107	5	58	17	238	151
17	Broomfield	4	0	1	21	18	0	6	2	23	27
	Total	129	2	2	112	125	5	64	19	261	178
	Arapahoe	0	0	2	59	0	2	70	118	4	129
	Arapahoe-Littleton	90	3	0	1	124	0	0	0	214	4
18	Douglas	28	0	6	29	50	4	19	56	88	48
	Elbert		0	0	2	3	0	1	9	3	3
	Lincoln		0	0	0	4	0	1	5	6	1
	Total	120	3	8	91	181	6	91	188	315	185
19	Weld	24	1	0	65	50	3	21	80	77	87
0.0	Boulder	20	0	2	19	77	0	15	7	99	34
20	Boulder-Longmont		0	1	6	0	1	2	3	6	8
	Total		0	3	25	77	1	17	10	105	42
24	14	22	0		26	20	2	20	150	60	40
21	Mesa	33	0	4	26	29	3	22	153	69	48
	Dolores	1	0	0	1	2	1	0	0	4	1
22	Montezuma		0	1	3	7	0	2	5	10	5
	Total	3	0	1	4	9	1	2	5	14	6
	State Total	784	15	79	731	1,423	74	501	983	2,360	1,247

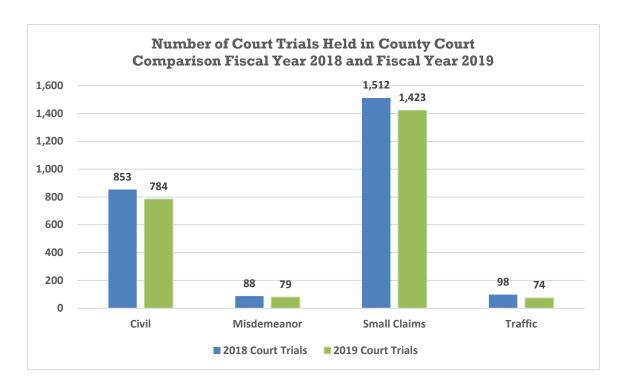
^{*}Infractions Final Hearing numbers will show a decrease in totals compared to prior years due to a change in the method for calculating the total numbers.

**Does not include Infractions Final Hearings..

Table 29 Charts

Number of Court and Jury Trials Held in County Court

Comparison Fiscal Year 2018 and Fiscal Year 2019



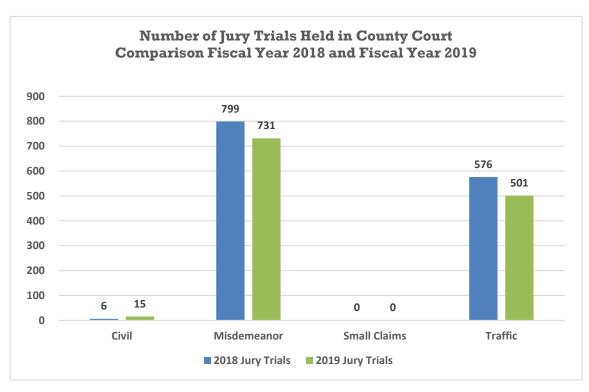


Table 30:
DUI/DWAI Filings by District
Fiscal Year 2010 to Fiscal Year 2019

Judicial District	FY10	FY11	FY12	FY13	FY14	FY15	FY16	FY17	FY18	FY19
1	2,218	2,152	1,902	1,982	2,054	2,068	1,997	1,987	2,110	1,941
Denver County ^(a)	3,249	3,064	2,932	2,692	2,371	2,597	2,612	1,940	1,940	1,828
3	242	219	147	164	155	137	137	127	116	152
4	3,530	3,067	2,871	2,757	2,572	2,768	2,390	2,381	2,597	2,847
5	936	910	927	869	874	889	963	884	888	907
6	504	475	477	473	458	472	585	547	454	450
7	697	572	532	522	504	509	557	562	502	503
8	2,008	1,656	1,623	1,811	1,778	1,539	1,464	1,419	1,502	1,753
9	672	654	687	584	604	494	653	647	672	641
10	887	828	671	629	634	542	559	432	483	464
11	377	328	319	344	340	357	344	350	396	427
12	391	550	420	336	320	300	269	203	239	237
13	415	325	376	388	378	361	298	269	266	273
14	531	469	403	360	399	372	405	392	496	387
15	127	136	151	128	101	107	146	79	80	93
16	178	195	137	128	168	177	89	114	141	127
17	3,252	3,121	3,164	3,021	3,029	2,718	2,487	2,267	2,264	2,241
18	3,930	3,547	3,605	4,053	4,016	3,866	3,298	3,023	2,428	2,130
19	1,533	1,334	1,139	1,118	1,205	1,178	1,067	1,077	1,252	1,122
20	1,587	1,364	1,341	1,518	1,250	1,204	1,117	951	909	883
21	987	866	651	587	775	751	638	550	520	484
22	188	178	212	212	139	138	143	196	169	147
State Totals Without Denver										
County Court	25,190	22,946	21,755	21,984	21,753	20,947	19,606	18,457	18,484	18,209
State Totals	28,439	31,442	24,687	31,055	30,958	31,472	22,218	20,397	20,424	20,037

⁽a) Filings do not include DUI charges filed with Misdemeanor or Criminal Case classes

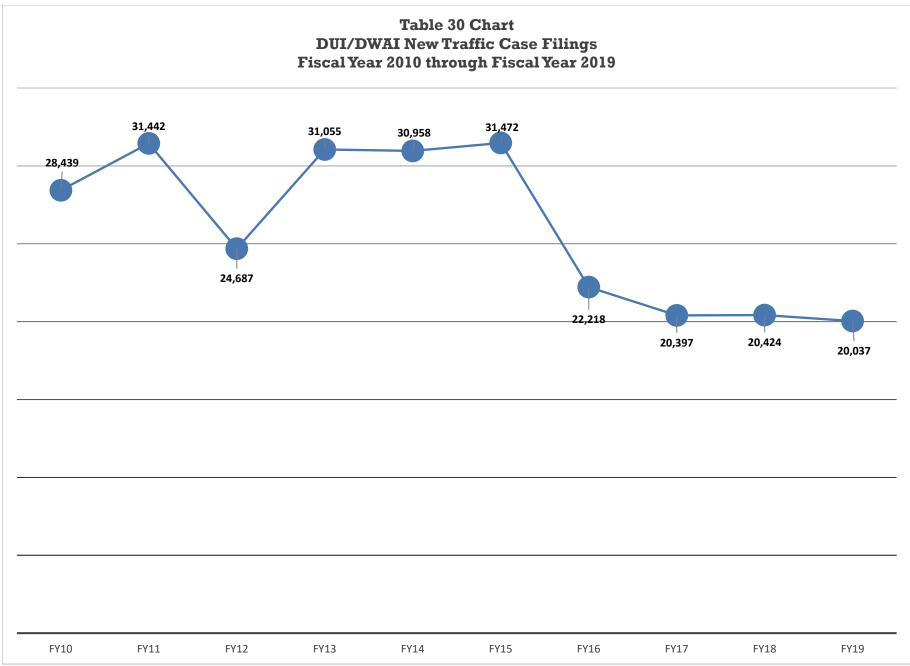


Table 31: County Court Civil Filings by Case Type Fiscal Year 2019

		Forcible Entry						Protection Order		
Judicial		and	Foreign		Name		Protection	Domestic		
District	Court Location	Detainer	Judgment	Money	Change	Other	Order	Abuse	Replevin	Total
	Gilpin		0	80	0	1	9	5	0	113
1	Jefferson	,	6	10,220	292	122	1,010	386	42	16,291
	Total	4,231	6	10,300	292	123	1,019	391	42	16,404
	Huerfano	41	0	71	3	0	27	14	2	158
3	Las Animas		1	193	4	2	131	4	4	400
	Total		1	264	7	2	158	18	6	558
			•		•	_			-	
	El Paso	6,715	17	13,723	380	25	451	2,029	42	23,382
4	Teller	57	1	264	5	1	59	25	1	413
	Total	6,772	18	13,987	385	26	510	2,054	43	23,795
	6.				_		4-			4.6.5
	Clear Creek		0	71	5	4	47	0	2	160
	Eagle Eagle Baselt		3	201	14	3	121	0	0	423
5	Eagle-Basalt Lake		0 0	5 119	3 7	0 3	9 11	0 0	1 0	26 212
	Summit		0	141	6	0	56	6	1	276
	Total		3	537	35	10	244	6	4	1,097
	70147	200	J	007	00	, 0	2	Ü	,	1,001
	Archuleta	39	2	74	9	20	50	29	0	223
6	La Plata	132	4	640	18	3	181	29	3	1,010
6	San Juan	2	0	4	3	1	5	0	0	15
	Total	173	6	718	30	24	236	58	3	1,248
	Delta		2	443	15	2	113	35	7	717
	Gunnison		0	102	5	0	34	6	2	166
	Hinsdale Montrose		0	2	1	0	5	0	0	9
7	Montrose Montrose-Nucla		0 1	485 8	8 1	2 0	43 11	62 7	8 1	850 36
	Ouray		1	12	1	1	8	3	0	28
	San Miguel		0	51	5	0	31	0	0	94
	Total		4	1,103	36	5	245	113	18	1,900
				.,						1,000
	Jackson	1	0	4	1	0	5	0	0	11
8	Larimer	990	2	3,559	151	17	196	172	14	5,101
· ·	Larimer-Loveland	282	3	1,689	28	2	32	62	5	2,103
	Total	1,273	5	5, 252	180	19	233	234	19	7,215
	٠	47	•	044	40	-	5 0	4.4	,	4.5-
	Garfield Garfield-Rifle		0	311 630	18 5	5 5	52 30	11 44	1	445
	Garrieid-Riffe Pitkin		0 1	630 97	5 11	5 2	30 18	44 12	3 0	810 167
9	Rio Blanco-Meeker		0	46	0	1	1	3	0	55
	Rio Blanco-Rangely		0	14	0	2	6	1	0	24
	Total		1	1,098	34	15	107	71	4	1,501
				-						
10	Pueblo	1,082	1	4,210	81	18	517	200	32	6,141
	Chaffee		0	208	2	2	31	8	1	287
44	Custer		0	39	2	2	24	1	0	78
11	Fremont		0	557	15	5	114	100	5	951
	Park Total		1	187	6	12	32	13	4	284
	Total	229	1	991	25	21	201	122	10	1,600

Table 31: County Court Civil Filings by Case Type Fiscal Year 2019

		Forcible Entry						Protection		
Judicial District	Count Location	and	Foreign	Manay	Name	Othor	Protection	Order Domestic	Danlavia	Total
DISTRICT	Court Location Alamosa		Judgment 4	Money 352	Change 9	Other 0	Order 108	Abuse 14	Replevin 1	Total 570
	Conejos		2	332 115	6	1	24	2	1	162
	Costilla		0	49	1	6	33	2	2	100
12	Mineral		0	9	0	0	3	0	0	12
	Rio Grande		0	216	6	0	30	8	0	296
	Saguache		0	76	4	4	32	20	0	151
	Total		6	817	26	11	230	46	4	1,291
	Kit Carson	16	0	92	2	2	21	1	1	135
	Logan	103	0	339	3	2	47	6	4	504
	Morgan	108	1	539	12	2	65	5	2	734
13	Phillips		0	87	0	0	1	5	1	96
.0	Sedgwick		3	35	2	0	4	6	0	51
	Washington	8	0	67	1	0	4	7	0	87
	Yuma	_	0	117	3	1	12	0	0	142
	Total	247	4	1,276	23	7	154	30	8	1,749
	Grand		0	61	6	0	41	9	0	158
14	Moffat	_	1	201	6	1	9	14	0	310
	Routt		0	141	12	1	42	4	3	229
	Total	145	1	403	24	2	92	27	3	697
	Baca		1	44	3	0	8	3	0	60
	Cheyenne	1	0	22	1	1	11	0	0	36
15	Kiowa	_	0	9	0	0	3	1	0	13
	Prowers		0	178	1	2	74	33	0	324
	Total	38	1	253	5	3	96	37	0	433
	Bent	_	0	55	1	1	25	14	0	115
16	Crowley		0	51	0	2	11	10	0	90
	Otero		0	403	6	0	39	75	3	626
	Total		0	509	7	3	75	99	3	831
	Adams		8	13,319	230	253	457	906	60	22,368
17	Broomfield		1	879	52	12	48	35	1	1,558
	Total	7,665	9	14,198	282	265	505	941	61	23,926
	Arapahoe-Centennial	1	0	0	0	7	934	201	0	1,143
	Arapahoe-Littleton		17	13,286	345	48	303	32	39	24,253
18	Douglas		9	4,148	167	43	171	95	14	6,081
	Elbert		1	265	14	1	25	11	0	339
	Lincoln		0	41	1	0	15	14	0	85
	Total		27	17,740	527	99	1,448	353	53	31,901
19	Weld	1,274	4	6,479	134	94	330	506	20	8,841
	Boulder		6	2,351	168	30	321	186	6	4,156
20	Boulder-Longmont		1	1,358	48	15	164	97	7	1,825
	Total	1,223	7	3,709	216	45	485	283	13	5,981
21	Mesa	894	1	3,279	55	4	394	450	24	5,101
	Dolores	4	0	6	0	0	14	0	0	24
22	Montezuma		2	413	10	0	104	26	2	643
	Total		2	419	10	0	118	26	2	667
	State Total	38,183	108	87,542	2,414	796	7,397	6,065	372	142,877
	Percent of State Total	27%	0.08%	61%	2%	0.56%	5%	4%	0.26%	100%

Table 32: County Court Misdemeanor Filings by Case Type Fiscal Year 2019

Judicial District	Court Location	Alcohol	Animal Violation	Arson	Assault	Bail Violation	Child Abuse	Criminal Mischief	Cruelty to Animals	Curfew Violation
	Gilpin	5	26	0	19	0	2	11	0	0
1	Jefferson	70	241	11	247	2	261	129	17	31
	Total	75	267	11	266	2	263	140	17	31
		•			40			_		•
3	Huerfano Las Animas	3 10	8 2	1 1	19 28	1 0	2 23	5 20	1 0	0 0
3	Las Animas Total	10	2 10	2	28 47	1	23 25	20 25	1	0
	Total	13	10	2	47	,	25	25	,	U
	El Paso	275	128	10	434	0	249	237	279	0
4	Teller	3	14	1	33	0	15	10	1	0
	Total	278	142	11	467	0	264	247	280	0
								_	_	
	Clear Creek	25	42	6	10	1	0	3	2	0
	Eagle	63	24	0	40	2	5	14	1	0
5	Eagle-Basalt Lake	4 6	6 16	2 0	4 11	0 7	1 1	2 4	0 1	0 0
	Lake Summit	6 37	24	0	11 44	7 17	1 5	4 20	1	0
	Total	135	112	8	109	27	12	43	5	0
	70.07	700	,,,_	·	700			70	Ü	Ü
	Archuleta	13	28	1	7	20	2	7	3	0
6	La Plata	13	57	2	53	20	21	20	5	0
·	San Juan	2	0	0	0	0	0	1	0	0
	Total	28	85	3	60	40	23	28	8	0
	Delta	9	16	0	37	2	17	22	0	0
	Gunnison	12	9	0	12	10	6	6	1	0
	Hinsdale	0	1	0	0	0	0	0	0	0
7	Montrose	38	29	0	31	1	22	13	2	0
	ntrose-Nucla	1	2	0	6	0	0	1	3	0
	Ouray San Miguel	2 4	3 1	0 0	6 6	1 0	2 3	3 3	0 1	0 0
	Total	66	61	0	98	14	50	3 48	7	0
	Jackson	2	0	0	1	13	3	3	0	0
8	Larimer	202	73	0	174	22	45	120	1	0
	ner-Loveland <i>Total</i>	130 334	50 123	3 3	72 247	13 <i>4</i> 8	22 70	36 1 <i>5</i> 9	0 1	0 <i>0</i>
	iotai	334	123	3	247	46	70	159	1	U
	Garfield	41	20	1	27	0	13	13	0	0
	Garfield-Rifle	51	70	0	25	0	15	10	2	0
9	Pitkin	12	8	0	8	1	3	3	0	0
,	lanco-Meeker	3	3	0	4	0	1	0	0	0
	inco-Rangely	2	0	0	1	0	2	0	0	0
	Total	109	101	1	65	1	34	26	2	0
10	Pueblo	12	87	2	112	1	62	27	3	21
	Chaffee	39	11	1	20	1	5	9	0	0
	Custer	1	3	0	10	3	0	1	0	0
11	Fremont	13	24	1	77	0	13	20	4	0
	Park	7	38	2	6	4	8	2	0	0
	Total	60	76	4	113	8	26	32	4	0

Table 32: County Court Misdemeanor Filings by Case Type Fiscal Year 2019

Judicial	Court	Domestic			Fare				Habitual	
District	Location	Violence	Drugs	Escape	Evasion	Forgery	Fraud	Gambling	Traffic	Harassment
	Gilpin	70	30	0	0	5	171	102	33	10
1	Jefferson	,	485	79	0	5	9	0	362	123
	Total	1,561	515	79	0	10	180	102	395	133
	Huerfano	32	24	0	0	0	1	0	8	19
3	Las Animas	-	37	0	0	0	0	0	6	20
	Total	88	61	ō	0	Ö	1	o	14	39
	El Paso	,	477	15	0	2	40	0	185	239
4	Teller		38	0	0	1	17	88	12	52
	Total	2,965	515	15	0	3	57	88	197	291
	Clear Creek	44	15	0	0	0	0	0	12	10
	Eagle	122	48	0	0	3	2	0	11	23
5	Eagle-Basalt		2	0	0	0	0	0	0	1
3	Lake	40	16	1	0	0	0	0	0	16
	Summit		20	0	0	0	2	0	5	29
	Total	317	101	1	0	3	4	0	28	79
	Archuleta	65	7	0	0	0	3	0	2	30
	La Plata	140	7 16	1	0	0	0	0	4	30
6	San Juan		0	0	0	0	0	0	0	1
	Total	205	23	1	Ö	Ö	3	Ö	6	61
	Delta		57	1	0	1	1	0	30	27
	Gunnison		2	0	0	0	1	0	5	16
	Hinsdale	-	1 28	0 0	0	0 0	0	0 0	3 32	1
7	Montrose ntrose-Nucla	-	28 0	0	0	0	0	0	32 2	13 2
	Ouray		7	1	0	0	0	0	3	0
	San Miguel		2	0	0	0	0	0	2	13
	Total	402	97	2	0	1	2	0	77	72
	Jackson		0	1	0	0	0	0	1	3
8	Larimer	483	262	3	0	5 0	8	0	99	110
	ner-Loveland Total	301 791	187 <i>44</i> 9	0 <i>4</i>	0 <i>0</i>	0 5	4 12	0 <i>0</i>	101 201	42 155
	iolai	/3/	פדד	7	U	3	12	U	201	100
	Garfield	86	20	0	0	1	1	0	27	30
	Garfield-Rifle	202	24	0	0	0	0	0	19	22
9	Pitkin		1	0	0	0	0	0	1	19
	lanco-Meeker		1	0	0	0	0	0	0	2
	inco-Rangely	13 349	4	0	0 <i>0</i>	1 2	1 2	0 <i>0</i>	0 <i>47</i>	4
	Total	349	50	0	U	2	2	U	47	77
10	Pueblo	818	48	1	0	0	2	0	80	38
	Chaffee		34	1	0	0	1	0	1	44
44	Custer	2	0	0	0	0	1	0	0	2
11	Fremont Park	113 44	26 22	0 0	0 0	0 0	7 0	0 0	22 10	37 6
	Total	215	82	1	0	0	9	0	33	89
	rotar	2.0	<i>52</i>	,	•	•	•	J		33
		-								

Table 32: County Court Misdemeanor Filings by Case Type Fiscal Year 2019

Judicial Court (Court Not District Location Menacing of Record) Other Perjury	Prostitution 0	Order Violation	Public	
	0	violation	Indecency	Peace and Order
Gilpin 0 0 48 0		68	0	0
1 Jefferson 14 0 519 0	4	616	11	93
Total 14 0 567 0	4	684	11	93
Huerfano 0 0 16 0	0	9	0	4
Huerfano 0 0 16 0 3 Las Animas 2 0 15 0	0	9 46	1	4 40
Total 2 0 31 0	0	55	1	40 44
10tai 2 0 31 0	U	55	1	44
El Paso 43 0 572 0	16	270	33	179
4 Teller 4 0 87 0	0	59	2	5
Total 47 0 659 0	16	329	35	184
Clear Creek 0 0 16 0	0	51	0	61
Eagle 3 0 34 0	0	72	0	22
Fords Booott	0	9	0	0
Lake 2 0 16 0	0	12	0	9
Summit 6 0 47 0	0	48	1	31
Total 11 0 122 0	0	192	1	123
Archuleta 4 0 39 0	2	49	0	4
La Plata	0	168	0	5
6 San Juan 1 0 11 0	0	1	0	0
Total 7 0 102 0	2	218	0	9
Delta 1 0 44 0	0	102	0	29
Gunnison 0 0 41 0	0	83	1	14
Hinsdale 0 0 8 0	0	1	0	1
Montroco 9	2	143	3	18
7 Introse-Nucla 0 0 1 0	0	7	0	3
Ouray 1 0 3 0	0	4	0	0
San Miguel 1 0 16 0	0	20	0	0
Total 11 2 160 0	2	360	4	65
Jackson 0 0 5 0	0	3	0	2
8 Larimer 6 0 348 0	18	277	16	120
ner-Loveland 6 0 134 1	6	126	6	76
Total 12 0 487 1	24	406	22	198
Garfield 3 0 22 1	1	77	3	18
Garfield-Rifle 3 0 22 0	0	110	3	15
9 Pitkin 1 0 23 0	0	46	1	0
lanco-Meeker 1 0 6 0	0	8	0	0
anco-Rangely 0 0 3 0	0	12	0	1
Total 8 0 76 1	1	253	7	34
10 Pueblo 10 0 89 1	2	616	2	29
Chaffee 5 0 246 0	0	42	0	9
Custer 6 0 14 0	0	9	0	0
11 Fremont 6 0 45 0	2	132	5	29
Park 0 0 72 0	0	25	0	4
Total 17 0 377 0	2	208	5	42

Table 32: County Court Misdemeanor Filings by Case Type Fiscal Year 2019

					Under Age			
Judicial District	Court Location	Sex Offenses	Theft	Trespass	Alcohol Offense	Meanan	Wildlife	Total
DISTRICT		2	44		2	Weapon		
1	Gilpin Jefferson	94	44 676	24 199	112	11 107	5 198	688 6,206
•	Total	96	720	223	114	118	203	6,206
	Total	90	720	225	714	770	203	0,034
	Huerfano	1	16	12	3	3	24	212
3	Las Animas	0	45	22	8	8	36	426
	Total	1	61	34	11	11	60	638
	El Paso	103	977	287	207	116	30	8,334
4	Teller	1	41	16	2	17	11	564
	Total	104	1,018	303	209	133	41	8,898
	Clear Creek	2	6	3	1	5	64	379
	Eagle	9	25	3 37	53	6	2	621
	Eagle-Basalt	0	25 1	4	5 5	0	0	65
5	Lake	1	5	3	0	2	6	175
	Summit	6	27	27	26	3	6	528
	Total	18	64	74	85	16	78	1,768
								.,. 00
	Archuleta	0	6	9	5	4	10	320
6	La Plata	5	42	15	11	19	7	708
v	San Juan	0	2	1	0	1	1	22
	Total	5	50	25	16	24	18	1,050
	Delta	2	39	22	29	15	18	604
	Gunnison	2	13	2	16	3	17	330
	Hinsdale	0	0	4	0	0	3	23
7	Montrose	8	28	17	46	13	11	773
	ntrose-Nucla	0	3	3	4	0	0	45
	Ouray	1	3	4	5	4	12	77
	San Miguel	0	8 94	4	18 <i>118</i>	2 37	4	132
	Total	13	94	56	118	3/	65	1,984
	Jackson	0	0	1	3	0	30	78
8	Larimer	49	409	234	66	38	11	3,199
	ner-Loveland	9	221	42	31	13	119	1,751
	Total	58	630	277	100	51	160	5,028
	Garfield	5	15	7	28	6	2	468
	Garfield-Rifle	2	26	27	85	10	41	784
9	Pitkin	1	18	14	42	2	0	242
· ·	lanco-Meeker	2	5	2	0	5	9	62
	inco-Rangely	0	3	1	2	2	2	54
	Total	10	67	51	157	25	54	1,610
10	Pueblo	31	210	44	66	28	123	2,565
	Chaffee	1	65	17	45	4	17	674
	Custer	1	7	4	14	3	10	91
11	Fremont	9	89	41	5	12	19	751
	Park	1	9	3	0	9	69	341
	Total	12	170	65	64	28	115	1,857

Table 32: County Court Misdemeanor Filings by Case Type Fiscal Year 2019

Judicial District	Court Location	Alcohol	Animal Violation	Arson	Assault	Bail Violation	Child Abuse	Criminal Mischief	Cruelty to Animals	Curfew Violation
	Alamosa	4	12	0	11	0	8	15	0	0
	Conejos	1	2	0	12	0	5	4	0	0
4.0	Costilla	6	1	0	10	0	7	2	0	0
12	Mineral	3	8	0	0	0	0	0	0	0
	Rio Grande	5	10	0	19	0	6	3	0	0
	Saguache	2	8	0	6	0	1	7	0	0
	Total	21	41	0	58	0	27	31	0	0
	Kit Carson	6	13	0	5	1	7	2	0	0
	Logan	30	9	0	30	1	24	11	0	0
	Morgan	27	13	0	31	3	14	5	0	0
13	Phillips	1	0	0	2	1	4	0	0	0
	Sedgwick	1	2	0	2	2	0	1	1	0
	Washington	4	4	0	2	0	3	2	0	0
	Yuma	6	1	0	9	1	0	3	0	0
	Total	75	42	0	81	9	52	24	1	0
	Grand	10	11	0	22	2	8	9	0	0
14	Moffat	0	14	0	19	5	12	6	1	0
	Routt	9	10	0	13	4	8	8	1	0
	Total	19	35	0	54	11	28	23	2	0
	Baca	2	1	0	3	0	0	1	0	0
	Cheyenne	0	0	0	2	0	1	0	0	0
15	Kiowa	0	1	0	5	0	0	0	0	0
	Prowers	14	1	1	19	1	8	11	0	0
	Total	16	3	1	29	1	9	12	0	0
	Bent	4	5	0	12	2	2	4	0	0
16	Crowley	0	1	0	3	0	0	1	0	0
10	Otero	25	3	1	20	3	10	8	1	0
	Total	29	9	1	35	5	12	13	1	0
	Adams	359	135	6	191	0	203	77	2	0
17	Broomfield	7	0	0	35	0	7	13	0	0
	Total	366	135	6	226	0	210	90	2	0
	Arapahoe	235	66	4	207	1	180	66	2	7
	Douglas	87	77	0	99	4	75	46	13	60
18	Elbert	0	9	0	8	0	7	2	1	0
	Lincoln	2	0	0	16	0	4	2	2	0
	Total	324	152	4	330	5	266	116	18	67
19	Weld	52	84	2	197	2	118	75	8	0
	Boulder	83	27	0	121	14	36	78	8	0
20	er-Longmont	26	18	7	47	7	26	23	0	0
	Total	109	45	7	168	21	62	101	8	Ö
04										
21	Mesa	79	124	4	125	4	58	91	2	0
	Dolores	1	1	0	1	0	1	0	0	0
22	Montezuma	29	21	0	51	19	16	13	2	0
	Total	30	22	0	52	19	17	13	2	0
Percen	State Total t of State Total	2,230 4%	1,756 3%	70 0.11%	2,939 5%	219 0%	1,688 3%	1,364 2%	372 1%	119 0.19%

Table 32:
County Court Misdemeanor Filings by Case Type
Fiscal Year 2019

Judicial	Court	Domestic			Fare				Habitual	
District	Location	Violence	Drugs	Escape	Evasion	Forgery	Fraud	Gambling	Traffic	Harassment
	Alamosa	82	9	0	0	0	14	0	43	10
	Conejos	33	4	1	0	0	6	0	7	8
40	Costilla	20	1	0	0	0	3	0	9	8
12	Mineral	0	0	0	0	0	0	0	0	0
	Rio Grande	51 16	17	0	0 0	2	19 0	0	14	8
	Saguache Total	16 202	2 33	0 1	0	0 2	42	0 <i>0</i>	2 75	7 41
	Total	202	33	,	U	2	72	O	73	71
	Kit Carson	19	2	0	0	0	0	0	3	5
	Logan	76	14	0	0	0	0	0	14	8
	Morgan	142	13	1	0	0	1	0	20	13
13	Phillips	6	17	0	0	1	0	0	4	1
	Sedgwick	15	0	0	0	0	0	0	0	0
	Washington	8	3	0	0	0	1	0	2	2
	Yuma	17	3	0	0	0	2	0	6	4
	Total	283	52	1	0	1	4	0	49	33
	Grand	69	6	0	0	0	2	0	7	20
	Moffat	39	9	0	0	0	0	0	2	8
14	Routt	95	9	0	0	0	0	0	6	24
	Total	203	24	Ō	Ö	Ō	2	0	15	52
	Baca	13	1	0	0	0	0	0	2	3
	Cheyenne	1	0	0	0	0	1	0	3	4
15	Kiowa	3	0	0	0	0	0	0	2	2
	Prowers	79	4	2	0	0	6	0	15	22
	Total	96	5	2	0	0	7	0	22	31
	Bent	35	0	0	0	0	1	0	4	20
	Crowley	13	1	0	0	0	0	0	4	6
16	Otero	95	20	1	0	0	2	0	34	11
	Total	143	21	1	Ö	ō	3	Ö	42	37
	Adams	1,134	622	3	0	6	6	0	620	82
17	Broomfield	148	25	1	0	0	0	0	58	20
	Total	1,282	647	4	0	6	6	0	678	102
	A	040	400	00	•	4	4	0	000	0.4
	Arapahoe	612 493	120 169	38 0	0 0	1 1	4 1	0 0	322 118	94 67
18	Douglas Elbert	493 36	8	0	0	0	0	0	7	10
.0	Lincoln	43	12	1	0	0	1	0	3	3
	Total	1,184	309	39	Ö	2	6	Ö	450	174
		,								
19	Weld	878	151	44	0	3	5	0	467	92
00	Boulder	379	52	15	0	0	3	0	55	91
20	er-Longmont	288	34	3	0	0	2	0	37	34
	Total	667	86	18	0	0	5	0	92	125
21	Mesa	545	217	1	0	8	4	0	96	113
			• •	-	-		•	-	- -	
	Dolores	1	1	0	0	1	1	0	1	0
22	Montezuma	121	48	0	0	1	0	0	13	24
	Total	122	49	0	0	2	1	0	14	24
	04-4 7 4 1	40.040	0.505	0.45		40	0	400	0.670	4.650
Porcon	State Total t of State Total	13,316 21%	3,535 6%	215 0.35%	0 0.00%	48 0.08%	357 1%	190 0.31%	3,078 5%	1,858 3%
rercen	t of State Fotal	2170	0%	0.33%	0.00%	0.00%	170	0.31%	3/0	370

Table 32: County Court Misdemeanor Filings by Case Type Fiscal Year 2019

Judicial	Court		Municipal Appeal (Court Not				Protection Order	Public	Public Peace and
District	Location	Menacing	of Record)	Other	Perjury	Prostitution	Violation	Indecency	Order
	Alamosa	1	0	37	0	0	78	0	3
	Conejos	1	0	11	0	0	31	0	2
	Costilla	3	0	17	0	0	15	0	5
12	Mineral	0	0	2	0	0	0	0	3
	Rio Grande	2	0	3	0	0	44	0	24
	Saguache	0	0	3	0	0	14	0	7
	Total	7	0	73	0	0	182	0	44
	Kit Carson	1	0	22	0	0	22	0	2
	Logan	4	0	61	0	0	86	1	1
	Morgan	3	0	50	0	0	114	0	4
	Phillips	0	0	3	0	0	10	0	3
13	Sedgwick	Ö	0	10	0	0	8	0	0
	Washington	1	0	11	0	0	12	0	0
	Yuma	4	0	15	0	0	23	0	0
	Total	13	0	15 172	0	0	23 275	1	10
	Grand	4	0	28	0	0	59	0	18
14	Moffat	2	0	29	1	0	54	0	8
	Routt	3	0	15	0	0	63	0	9
	Total	9	0	72	1	0	176	0	35
	Baca	0	0	0	0	0	9	1	5
	Cheyenne	0	0	1	0	0	3	0	0
15	Kiowa	0	0	2	0	0	4	0	0
	Prowers	1	0	11	0	0	24	0	47
	Total	1	0	14	0	0	40	1	52
	Bent	4	0	7	0	0	28	1	1
	Crowley	0	0	11	0	0	9	0	0
16	Otero	0	0	18	0	0	77	0	12
	Total	4	0	36	0	0	114	1	13
	Adams	7	0	406	1	0	816	31	186
17	Broomfield	1	0	25	0	1	119	3	6
.,	Total	8	0	431	1	1	935	34	192
	Avenaha	15	0	265	•	4	700	4.4	00
	Arapahoe	15	0	365	0	4	706	14	93
40	Douglas	7	0	455	0	0	395	4	62
18	Elbert	1	0	20	0	0	30	0	0
	Lincoln	0	0	8	0	0	28	0	6
	Total	23	0	848	0	4	1,159	18	161
19	Weld	9	0	270	0	2	535	3	57
	Boulder	18	0	118	0	4	249	6	100
20	ler-Longmont	5	0	85	0	0	221	4	28
	Total	23	0	203	0	4	470	10	128
21	Mesa	16	0	234	1	3	458	4	138
	Dolores	0	0	0	0	0	1	0	3
22	Montezuma	3	0	47	0	1	183	1	12
	Total	3	0	47	0	1	184	1	15
2	State Total	255	2	5,070	6	68	7,849	161	1,666
Percer	nt of State Total	0.41%	0.003%	8%	0.01%	0.11%	13%	0.26%	3%

Table 32: County Court Misdemeanor Filings by Case Type Fiscal Year 2019

					Under Age			
Judicial	Court	Sex			Alcohol			
District	Location	Offenses	Theft	Trespass	Offense	Weapon	Wildlife	Total
	Alamosa	6	14	2	3	3	0	355
	Conejos	0	8	9	1	2	1	149
12	Costilla Mineral	0 0	1 0	4 0	0 0	0 0	9 2	121 18
12	Rio Grande	3	31	6	7	3	7	284
	Saguache	1	5	3	2	2	6	94
	Total	10	59	24	13	10	25	1,021
	Kit Carson	0	10	6	1	4	1	132
	Logan	5	29	10	7	3 3	22	446
	Morgan Phillips	4 1	20 2	16 3	26 11	3 1	39 3	562 74
13	Sedgwick	0	2	0	2	0	3	49
	Washington	0	3	1	4	1	6	70
	Yuma	0	2	2	12	1	3	114
	Total	10	68	38	63	13	77	1,447
							_	
	Grand	2	25	16	12	6	26	362
14	Moffat	1	37	2	26	3	18	296
	Routt <i>Total</i>	2 5	26 88	9 27	102 <i>140</i>	11 20	41 85	468 1,126
	iotai	3	00	21	140	20	85	1,120
	Baca	0	3	3	0	1	1	49
	Cheyenne	0	0	0	0	0	0	16
15	Kiowa	0	0	1	0	0	2	22
	Prowers	1	58	25	14	1	7	372
	Total	1	61	29	14	2	10	459
	Pont	2	0	7	4	3	17	470
	Bent Crowley	0	9 4	3	2	0	17 0	172 58
16	Otero	5	59	17	45	6	2	475
	Total	7	72	27	51	9	_ 19	705
	Adams	84	235	118	84	51	21	5,486
17	Broomfield	5	95	6	5	5	0	585
	Total	89	330	124	89	56	21	6,071
	Arapahoe	53	463	99	194	40	106	4,111
	Douglas	27	408	56	185	22	58	2,989
18	Elbert	1	10	6	1	2	1	160
	Lincoln	1	8	8	16	2	1	167
	Total	82	889	169	396	66	166	7,427
19	Weld	51	340	78	165	48	26	3,762
	Boulder	46	449	91	162	18	37	2,260
20	er-Longmont		93	9 i 15	46	6	37 5	1,080
	Total	66	542	106	208	24	42	3,340
		-						
21	Mesa	50	357	429	374	30	36	3,601
	. .		_	•	_	6	6	40
22	Dolores Montezuma	1	2 31	0	0 23	0	2	18
	Wontezuma Total	7 8	33	6 6	23 23	8 8	2 4	682 700
	, otar		55	Ü		J	r	, , ,
	State Total	727	5,923	2,209	2,476	757	1,428	61,951
Percent	t of State Total	1%	10%	4%	4%	1%	2%	100%

Table 33: County Court Small Claims Filings by Case Type Fiscal Year 2019

Judicial District	Court Location	Breach of	Covenant	Landlord Tenant	Manay	Other	Total
DISTRICT					Money		
1	Gilpin		0	0	7	0	7
•	Jefferson		0	4	695	3	703
	Total	1	0	4	702	3	710
	Huerfano	0	0	0	9	0	9
3	Las Animas	4	0	1	9 26	0	31
J	Total	4	0	1	35	0	40
	i Otai	7	U	,	30	U	40
	El Paso	0	0	3	1,059	2	1,064
4	Teller	1	0	1	34	0	36
•	Total	1	0	4	1,093	2	1,100
	70147	,	Ū	-7	1,000	_	1,100
	Clear Creek	0	0	0	5	0	5
	Eagle	_	0	22	88	0	119
_	Eagle-Basalt		0	3	10	0	14
5	Lake		0	0	12	0	12
	Summit		0	0	74	0	74
	Total	10	0	25	189	o	224
	,			-			
	Archuleta	0	0	0	18	0	18
c	La Plata	4	1	20	54	0	79
6	San Juan	0	0	0	1	0	1
	Total	4	1	20	73	0	98
	Delta	0	0	0	41	0	41
	Gunnison	0	0	0	29	0	29
	Hinsdale	0	0	0	0	0	0
7	Montrose	1	0	9	63	0	73
•	Montrose-Nucla	0	0	0	6	0	6
	Ouray		0	1	9	0	10
	San Miguel	0	0	2	14	0	16
	Total	1	0	12	162	0	175
	Jackson	0	0	0	3	0	3
8	Larimer	28	0	40	224	7	299
	Larimer-Loveland	4	0	8	84	1	97
	Total	32	0	48	311	8	399
	0	_	•	00	0.0	00	0.5
	Garfield		0	20	33	20	80
	Garfield-Rifle		0	3	38	0	41
9	Pitkin	0	0	17	34	1	52
	Rio Blanco-Meeker		0	0	4	0	4
	Rio Blanco-Rangley <i>Total</i>	0 7	0 <i>0</i>	0 <i>40</i>	7 116	0	7
	iotai	_ ′	U	40	116	21	184
10	Pueblo	15	0	14	197	7	233
	Chaffee	0	0	0	35	0	35
	Custer		0	0	4	2	6
11	Fremont		0	0	77	2	79
	Park		1	5	6	4	19
	Total	3	1	5	122	8	139

Table 33: County Court Small Claims Filings by Case Type Fiscal Year 2019

Judicial District	Court Location	Breach of	Covenant	Landlord Tenant	Money	Other	Total
DISTRICT							
	Alamosa Conejos		0 0	0 0	30 9	0	31 9
	Costilla		0	0	5	0	5
12	Mineral	_	0	0	0	0	0
	Rio Grande	_	0	0	8	1	9
	Saguache		0	0	15	0	15
	Total	1	Ö	Ö	67	1	69
		-				•	
	Kit Carson	0	0	0	24	0	24
	Logan	25	0	9	9	2	45
	Morgan	0	0	0	52	0	52
13	Phillips	0	0	1	14	0	15
13	Sedgwick	0	0	0	4	0	4
	Washington	0	0	0	7	0	7
	Yuma	0	0	0	13	0	13
	Total	25	0	10	123	2	160
	Grand	0	0	1	24	1	26
14	Moffat		0	2	21	0	24
	Routt		0	2	26	0	31
	Total	4	0	5	71	1	81
		_		_	_	_	_
	Baca	0	0	0	5	0	5
4-	Cheyenne	0	0	0	3	0	3
15	Kiowa	_	0	0	4	0	4
	Prowers	0	0	0	30	0	30
	Total	0	0	0	42	0	42
	Danie		0	0	0	0	
	Bent	-	0	0	8	0	8
16	Crowley		0	1	16	0	18
	Otero	0 1	0	0 1	38	0	38
	Total	7	0	7	62	0	64
	Adams	44	0	29	527	4	604
17	Broomfield	0	0	0	56	0	56
••	Total	44	0	29	583	4	660
	Total	77	Ū	23	505	7	
	Arapahoe-Centennial	0	0	0	0	0	0
	Arapahoe-Littleton		1	107	619	61	913
40	Douglas		0	20	262	14	310
18	Elbert		0	0	33	0	33
	Lincoln	0	0	0	11	1	12
	Total	139	1	127	925	76	1,268
19	Weld	33	11	34	274	0	352
	Boulder	41	1	78	260	17	397
20	Boulder-Longmont		0	0	0	0	0
	Total	41	1	78	260	17	397
21	Mesa	0	0	0	221	0	221
		_	_	_	_	_	
00	Dolores	0	0	0	3	0	3
22	Montezuma	0	0	0	36	0	36
	Total	0	0	0	39	0	39
	Otata Total	000	4-	45-	- co-	450	0.655
	State Total		15	457 70/	5,667	150	6,655
	Percent of State Total	5%	0.23%	7%	85%	2%	100%

Table 34: County Court Traffic Filings by Case Type Fiscal Year 2019

Judicial		Driving Under Suspension, Revocation	Driving Under the	Driving While Ability	Motor	Municipal Appeal (Court Not	
District	Court Location		Influence	Impaired	Vehicle	of Record)	Total
	Gilpin	243	142	6	394	0	785
1	Jefferson	2,169	1,743	50	7,187	0	11,149
	Total	2,412	1,885	56	7,581	0	11,934
	Huerfano	146	56	2	382	0	586
3	Las Animas	115	90	4	459	0	668
	Total	261	146	6	841	Ö	1,254
		4.505	0.000		0.555		4= 040
4	El Paso	4,567	2,626	62	8,557	0	15,812
4	Teller	178	143	16 70	405	0	742
	Total	4,745	2,769	78	8,962	0	16,554
	Clear Creek	223	102	12	497	0	834
	Eagle	289	307	16	1,012	0	1,624
5	Eagle-Basalt	44	41	1	49	0	135
	Lake	45	35	2	117	0	199
	Summit	268	380	11	743	1 1	1,403
	Total	869	865	42	2,418	7	4,195
	Archuleta	87	53	1	152	0	293
6	La Plata	438	381	14	741	0	1,574
·	San Juan	0	1	0	28	0	29
	Total	525	435	15	921	0	1,896
	Delta	211	104	3	369	0	687
	Gunnison	57	113	10	163	0	343
	Hinsdale	0	2	0	30	0	32
7	Montrose	396	174	9	461	0	1,040
•	Montrose-Nucla	21	3	0	19	0	43
	Ouray	44	38	1	127	0	210
	San Miguel	29	43	3	113	0	188
	Total	758	477	26	1,282	0	2,543
	Jackson	11	12	0	48	0	71
8	Larimer	821	1,034	38	1,854	0	3,747
J	Larimer-Loveland	926	645	24	1,276	0	2,871
	Total	1,758	1,691	62	3,178	0	6,689
	Garfield	205	312	11	581	0	1,109
	Garfield-Rifle	389	158	5	510	0	1,062
9	Pitkin	99	126	1	171	1	398
•	Rio Blanco-Meeker	29	17	3	79	0	128
	Rio Blanco-Rangely	17	8	0	34	0	59
	Total	739	621	20	1,375	1	2,756
10	Pueblo	1,516	447	17	1,869	0	3,849
	Chaffee	0	125	2	259	0	386
	Custer	32	44	0	101	0	177
11	Fremont	257	172	3	555	0	987
	Park	90	79	2	365	0	536
	Total		420	7	1,280	0	2,086

Table 34: County Court Traffic Filings by Case Type Fiscal Year 2019

Judicial District	Court Location	Driving Under Suspension, Revocation or Denial	Driving Under the Influence	Driving While Ability Impaired	Motor Vehicle	Municipal Appeal (Court Not of Record)	Total
	Alamosa		99	4	319	0	730
	Conejos		36	2	145	0	289
	Costilla	98	18	2	211	0	329
12	Mineral	12	7	0	107	0	126
	Rio Grande	156	51	4	252	0	463
	Saguache	58	14	0	201	1	274
	Total	738	225	12	1,235	1	2,211
	Kit Carson	52	20	0	114	0	186
	Logan	158	96	4	389	0	647
	Morgan	261	98	4	473	0	836
13	Phillips	22	16	0	79	0	117
10	Sedgwick	9	9	0	54	0	72
	Washington	27	6	0	97	0	130
	Yuma	46	20	0	126	0	192
	Total	575	265	8	1,332	0	2,180
	Grand	121	150	1	331	0	603
14	Moffat	108	59	1	173	0	341
14	Routt	81	170	6	364	0	621
	Total	310	379	8	868	0	1,565
	Baca	8	9	0	105	0	122
	Cheyenne	15	1	1	78	0	95
15	Kiowa	9	4	0	98	0	111
	Prowers	182	73	5	653	0	913
	Total	214	87	6	934	0	1,241
	Bent	34	25	4	98	0	161
16	Crowley	27	4	2	76	0	109
10	Otero	173	84	8	326	0	591
	Total	234	113	14	500	0	861
	Adams	5,440	2,051	9	6,560	0	14,060
17	Broomfield	639	176	5	469	0	1,289
	Total	6,079	2,227	14	7,029	0	15,349
	Arapahoe	3,371	1,382	16	6,416	0	11,185
	Douglas		632	16	4,072	0	6,079
18	Elbert	87	54	0	320	0	461
	Lincoln	48	28	2	278	0	356
	Total	4,865	2,096	34	11,086	0	18,081
19	Weld	3,317	1,096	26	4,177	0	8,616
	Boulder	703	550	23	1,492	0	2,768
20	Boulder-Longmont		300	10	730	0	1,585
	Total	1,248	850	33	2,222	0	4,353
21	Mesa	1,281	479	5	1,900	0	3,665
	Dolores	6	4	0	20	0	30
22	Montezuma	259	138	5	423	0	825
	Total	265	142	5	443	Ö	855
	State Total	33,088	17,715	494	61,433	3	112,733
Pe	ercent of State Total		16%	0%	54%	0.00%	100%



Water Court Judges

Water Division One - Greeley

South Platte River Basin James Hartmann, Jr.

Water Division Two - Pueblo

Arkansas River Basin Larry C. Schwartz

Water Division Three - Alamosa

Rio Grande River Basin
Pattie P. Swift

Water Division Four - Montrose

Gunnison River Basin
J. Steven Patrick

Water Division Five - Glenwood Springs

Colorado River Basin James B. Boyd

Water Division Six – Steamboat Springs

White River Basin Michael A. O'Hara, III

Water Division Seven - Durango

San Juan River Basin Jeffrey R. Wilson

Water Court

The Water Right Determination and Administration Act of 1969 created seven water divisions based upon the drainage patterns of major rivers in Colorado: The South Platte, Arkansas, Rio Grande, Gunnison, Colorado, White and San Juan rivers. A division engineer appointed by the state engineer; a water judge appointed by the Colorado Supreme Court; a water referee appointed by the water judge; and a water clerk assigned by the district court staff each water division.

Water judges are district judges who have jurisdiction in the determination of water rights, the use and administration of water, and all other water matters within the jurisdiction of the water division. There are no jury trials in water courts, and all appeals are filed directly with the Colorado Supreme Court.

All water courts operate under a standard case definition approved by the Colorado Supreme Court in 1981. This made possible the establishment of water court filing standards, which have been reported annually by water divisions since July 1, 1981.

Specific information regarding each of the seven water divisions is available at http://www.courts.state.co.us/Courts/Water/Index.cfm.

Table 35: Water Court Filings, Claims, and Percent Change Fiscal Year 2018 and Fiscal Year 2019

Division	County		FY2018	FY2019	Percent Change
One	Weld County, Greeley	Filings Claims	261 2,199	319 2,936	22% 34%
Two	Pueblo County, Pueblo	Filings Claims	94 504	92 421	-2% -16%
Three	Alamosa County, Alamosa	Filings Claims	48 125	30 27	-38% -78%
Four	Montrose County, Montrose	Filings Claims	135 349	131 292	-3% -16%
Five	Garfield County, Glenwood Springs	Filings Claims	223 1,013	222 1,063	0% 5%
Six	Routt County, Steamboat Springs	Filings Claims	59 191	67 195	14% 2%
Seven	La Plata County, Durango	Filings Claims	59 128	81 201	37% 57%
State Total		Filings Claims	879 4,509	942 5,135	7.17% 13.88%



The Office of Dispute Resolution

The Office of Dispute Resolution (ODR) was created by the Colorado Dispute Resolution Act in 1983. ODR's mission is to establish or make available dispute resolution programs and related services throughout the state, as designated by the Chief Justice of Colorado's Supreme Court. The courts were encouraged to expand use of the Dispute Resolution Act by HJR 97-1020.

ODR assists the court in designing, implementing, and administering dispute resolution programs, which assist court customers to match cases with an appropriate dispute resolution process. ODR provides services, including mediation, early neutral assessment, parenting coordination/decision-making, parenting plan facilitation, family group conferencing, and settlement conferences. ODR also manages the federal Child Access and Visitation Grant for the State of Colorado providing support and funding for dispute resolution programs targeting never-married parents with the goal of increasing parenting time.

In addition to providing services, ODR helps establish Colorado's dispute resolution policies; provides information to the public; collaborates with other individuals and organizations, including government agencies, state and local bar associations, community mediation centers, schools, private and public dispute resolution programs, and others to increase access to dispute resolution services; consults with state and local governments regarding the design, implementation, and administration of dispute resolution programs; and provides dispute resolution education and training.

ODR neutrals first began mediating cases in fiscal year 1985, with 54 domestic relations cases. In fiscal year 2019 (FY19), ODR handled 7,845 cases among Colorado's twenty-two judicial districts. These cases included domestic relations, civil, criminal, juvenile, dependency and neglect, child support enforcement, county court, small claims, and probate. This is a consistent annual caseload for ODR. One interesting observation, however, is the 17% increase in mediation services for County Court Civil cases over FY18's caseload. Mediation services constituted approximately 98.7% percent of ODR's services in FY19. The remaining 1.3% of ODR's caseload included limited ADR services select districts including early neutral assessment, parenting coordination/decision-making and parenting plan facilitation.

ODR receives a General Fund appropriation for administrative and program costs. Parties pay the ODR contract mediator or neutral directly for services. The Chief Justice raised ODR fees for domestic relations cases from \$60 per party per hour to \$75 per party per hour (the rate charged by ODR contractors in other district court cases) on January 2, 2018. This slight increase in fees may explain the 661 overall case decrease in from FY18 (8,506) to FY19 (7,845). ODR continues to provide reduced-fee services for qualifying indigent parties based on its General Fund appropriation and continued receipt of the federal Child Access and Visitation Program grant funds. Those qualifying for reduced fees, pay \$15 per party per hour for mediation services. General information regarding the Office of Dispute Resolution is available at www.coloradoODR.org.

Table 36:
ADR Services by Case Type and Disposition Percentage
Fiscal Year 2019

Case Type	Cases completely or partially resolved	Cases not resolved ¹	Cases served left with proposal ²	Cases inappropriate for	Cases ongoing	ADR referred, session not held ³	Total # of cases reported
Domestic - Initial Filings	2,063	891	213	24	154	213	3,558
Percentage	58.0%	25.0%	6.0%	3.0%	4.3%	6.0%	3,330
Domestic - Modifications	971	987	147	17	79	85	2.286
Percentage	42.5%	43.2%	6.4%	0.7%	3.5%	3.7%	2,200
Dependency & Neglect	264	116	25	2	17	15	439
Percentage	60.1%	26.4%	5.7%	0.5%	3.9%	3.4%	
Child Support Enforcement	63	19	2	1	5	25	115
Percentage	54.8%	16.5%	1.7%	0.9%	4.3%	21.7%	
Juvenile	6	5	5	0	2	13	31
Percentage	19.4%	16.1%	16.1%	0.0%	6.5%	41.9%	
District Civil	66	80	20	1	6	6	179
Percentage	36.9%	44.7%	11.2%	0.6%	3.4%	3.4%	
County Civil	359	150	59	1	12	59	640
Percentage	56.1%	23.4%	9.2%	0.2%	1.9%	9.2%	
Criminal	0	2	1	0	0	0	3
Percentage	0.0%	66.7%	33.3%	0.0%	0.0%	0.0%	
Probate	16	5	5	0	1	1	28
Percentage	57.1%	17.9%	17.9%	0.0%	3.6%	3.6%	
Collections	1	0	0	0	0	2	3
Percentage	33.3%	0.0%	0.0%	0.0%	0.0%	66.7%	
Small Claims	283	136	2	2	4	75	502
Percentage	56.4%	27.1%	0.4%	0.4%	0.8%	14.9%	
Restraining Orders	3	0	1	0	0	0	4
Percentage	75.0%	0.0%	25.0%	0.0%	0.0%	0.0%	
НОА	2	1	0	0	0	0	3
Percentage	66.7%	33.3%	0.0%	0.0%	0.0%	0.0%	
Other	30	20	2	0	0	2	54
Percentage	55.6%	37.0%	3.7%	0.0%	0.0%	3.7%	
Total Cases Reported	4,127	2,412	482	48	280	496	7,845
Percentage	52.6%	30.7%	6.1%	0.6%	3.6%	6.3%	100%

¹ No agreement was reached at time of service. The parties may or may not have settled subsequent to ADR service; this information is not available.

² Parties left with proposed agreement. Information is not available as to whether this agreement was finalized.

³ ADR session was not held for a variety of reasons, including settlement prior to ADR service, refusal by one party to attend, decision to use another provider, and other.

Table 37:
ADR Services Provided by District and Case Type
Fiscal Year 2019

Judicial District	Domestic Relations - Initial Filing		Child Support Services	D&N (EPP & Non-EPP)	Juvenile	District Civil	County Civil	Collections	Probate	Small Claims	Protection Orders	НОА	Other	Total Cases Served
1	391	263	0	2	2	24	35	2	1	1	0	1	0	722
2	256	160	0	153	7	19	37	0	5	1	0	0	1	639
3	29	9	0	0	0	2	0	0	1	0	0	0	0	41
4	694	521	9	275	3	25	167	0	4	7	0	0	0	1705
5	42	30	1	2	1	2	10	1	0	0	0	0	2	91
6	6	2	0	0	0	0	2	0	1	1	0	0	0	12
7	26	8	0	0	0	2	8	0	0	0	0	0	0	44
8	203	123	2	0	2	10	5	0	1	0	0	0	0	346
9	42	25	1	0	0	1	0	0	1	0	0	0	1	71
10	328	123	1	1	1	15	2	0	10	0	0	0	3	484
11	85	13	0	0	0	1	1	0	0	2	0	0	2	104
12	3	4	0	0	0	2	2	0	0	0	0	0	0	11
13	39	14	0	0	0	0	0	0	0	0	0	0	0	53
14	24	16	1	0	1	0	0	0	0	0	0	0	2	44
15	11	3	0	0	0	0	0	0	0	0	0	0	0	14
16	6	1	0	0	0	0	0	0	0	0	0	0	1	8
17	290	323	9	1	1	9	8	0	1	0	0	0	1	643
18	653	373	85	1	6	45	298	0	0	490	4	2	0	1957
19	140	66	6	0	6	6	11	0	0	0	0	0	0	235
20	103	91	0	3	0	14	51	0	2	0	0	0	0	264
21	175	117	0	1	1	2	3	0	1	0	0	0	44	344
22	12	1	0	0	0	0	0	0	0	0	0	0	0	13
State Total	3558	2286	115	439	31	179	640	3	28	502	4	3	57	7845

Table 38: Mediation Services Provided by District and Case Type Fiscal Year 2019

Judicial District	Domestic Relations - Initial Filing	Domestic Relations - Modification	Child Support Services	D&N (EPP & Non-EPP)	Juvenile	District Civil	County Civil	Collections	Probate	Small Claims	Protection Orders	ноа	Other	Total Cases Served
1	387	263	0	2	2	24	35	2	1	1	0	1	0	718
2	234	160	0	153	7	19	37	0	5	1	0	0	1	617
3	29	9	0	0	0	2	0	0	1	0	0	0	0	41
4	694	521	9	275	3	25	167	0	4	7	0	0	0	1705
5	41	30	1	2	1	2	10	1	0	0	0	0	2	90
6	6	2	0	0	0	0	2	0	1	1	0	0	0	12
7	26	7	0	0	0	2	8	0	0	0	0	0	0	43
8	200	123	2	0	2	10	5	0	1	0	0	0	0	343
9	42	25	1	0	0	1	0	0	1	0	0	0	1	71
10	328	123	1	1	1	15	2	0	10	0	0	0	3	484
11	85	13	0	0	0	1	1	0	0	2	0	0	2	104
12	3	4	0	0	0	2	2	0	0	0	0	0	0	11
13	39	13	0	0	0	0	0	0	0	0	0	0	0	52
14	24	16	1	0	1	0	0	0	0	0	0	0	2	44
15	11	3	0	0	0	0	0	0	0	0	0	0	0	14
16	6	1	0	0	0	0	0	0	0	0	0	0	1	8
17	275	323	9	1	1	9	8	0	1	0	0	0	1	628
18	653	373	85	1	6	45	298	0	0	490	4	2	0	1957
19	137	66	6	0	6	6	11	0	0	0	0	0	0	232
20	95	91	0	3	0	14	51	0	2	0	0	0	0	256
21	175	117	0	1	1	2	3	0	1	0	0	0	44	344
22	12	1	0	0	0	0	0	0	0	0	0	0	0	13
State Total	3502	2284	115	439	31	179	640	3	28	502	4	3	57	7787



Financial Information

In Fiscal Year 2019, the Judicial Department's (Courts and Probation) budget was \$565.9 million (\$363.1 million in General Fund, \$160.4 million in cash, \$36.7 million reappropriated and \$4.4 million federal funds) and 3,793.9 full-time equivalent staff. The change from FY 2018 reflects a \$2.94 million increase in statewide common policy adjustments and an increase of \$12.2 million in salary and benefit adjustments.

In Fiscal Year 2019, personnel costs of \$285.6 million comprised the largest portion of the budget. Benefits accounted for \$59.8 million, operating costs \$20.7 million, victims' compensation and assistance programs \$30.4 million, and \$16.5 million was appropriated to mandated/interpreter costs for court appointed counsel, jury, interpreter and court costs. The remaining amounts were appropriated in various areas including federal funds and grants, offender services and treatment, training, courthouse furnishings, leased space and other miscellaneous items.

FY 2019 Courts and Probation Budget Appropriation

Personal Services (non-Judge)	\$ 230,115,116	40.7%
Personal Services (Judge)	\$ 57,241,273	10.1%
Benefits	\$ 59,870,355	10.6%
Operating	\$ 20,693,036	3.7%
Mandated Costs/Interpreter Costs	\$ 16,495,289	2.9%
Victims Comp/Assistance	\$ 30,425,000	5.4%
Offender Treatment and Services Funding	\$ 52,569,137	9.3%
Federal Funds & Other Grants	\$ 8,500,000	1.5%
Other	\$ 91,700,877	16.2%
	\$ 565,920,634	100%

The Judicial Branch's total FY 2019 appropriation of \$754.0 million (including the Courts and Probation, Office of the State Public Defender, Office of the Alternate Defense Counsel, Office of the Child's Representative, Independent Ethics Commission, Office of Public Guardianship and District Attorney Mandated Costs) represented 2.6% of the State of Colorado'stotal appropriated budget. The Courts and Probation's FY 2019 appropriation represented 1.95% of the State's total appropriated budget.

Chart F:
FY 2019 Total Appropriation
(All Funds)

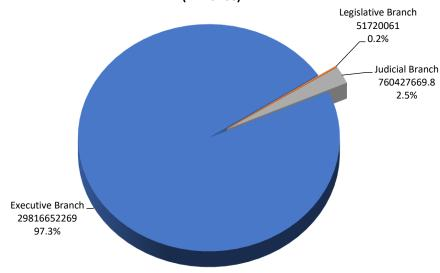


Chart G: FY 2019 Judicial Appropriation by Agency

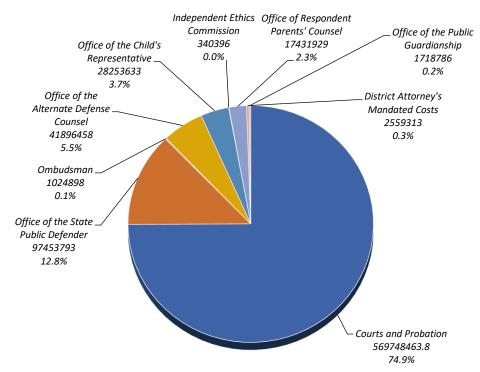


Chart H: FY 2019 Judicial Appropriation by Major Cost Category

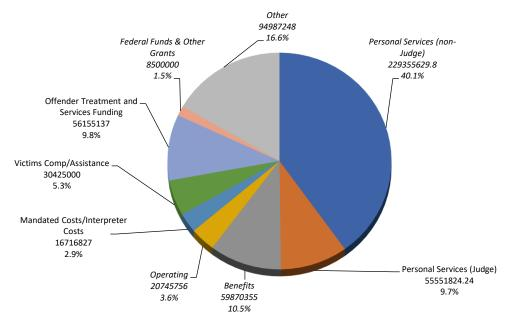
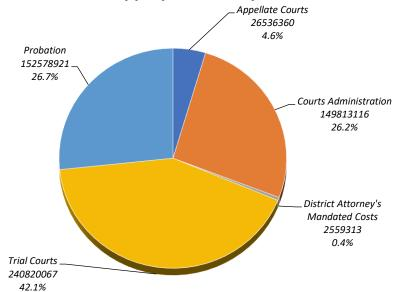


Chart I: FY 2019 Judicial Appropriation Major Function



Collections/Revenue

In Fiscal Year 2018-19, the state courts throughout Colorado brought in \$216.2 million. Over fifty different statutory funds and purposes are supported by these revenues, including the General Fund, Highway Users Trust Fund, Judicial Stabilization Fund, Correctional Treatment Cash Fund, Offender Services Fund, and many others. Approximately \$58.2 million (27%) of the total went to crime victim related programs, including \$35.6 million in restitution and interest for victims.

This statewide program, with staff members assigned to every courthouse, has implemented a variety of proactive strategies and procedures to support client success and maximize payments. Staff works with clients to establish payment plans based on their ability to pay and offers education, resources and tools to improve budgeting and employment skills to promote financial accountability and management. Through investigating assets and earnings, issuing liens and attachments when necessary, locating offenders who are attempting to avoid their obligations, intercepting state income tax refunds, unclaimed property, and lottery and gambling winnings, and other escalating measures the program encourages cooperation and supports client success. In addition to the efforts of Collections Investigators, other Department personnel play key roles in the collection process, including judges, clerks, probation officers, court administrators and district attorneys, as well as other State and local criminal justice agencies.

Restitution recovery remains a priority for the Colorado courts. Included in this annual report are tables that show, by judicial district, restitution collections over the last four years, as well as total amounts assessed in restitution and funds paid to-date toward those obligations for sentences during Fiscal Years 2015 through 2019 (5 years).

Table 39: Collections / Revenue

CATEGORY		FY19
GENERAL FUND		
Civil Action Tax and General Fund Civil Fees	\$	293,511
Miscellaneous Criminal Costs, Forfeitures, and Related	\$	3,084,598
Miscellaneous Fees/Revenue	\$	397,913
Public Defender Fees	\$	514,635
Seized Asset Forfeitures: 1% Statutory Share	\$	13,050
Victims Assistance (General Fund Portion)	\$	103,058
Subtotal	\$	4,406,765
Percentage of Total		2%
HIGHWAY USERS TRUST FUND D.U.L. Fines (HUTE Portion)	İ¢	1 752 914
D.U.I. Fines (HUTF Portion)	\$	1,752,914
Highway Construction Workers Safety Fund	\$	41,388
Traffic Fines & Forfeits	\$	9,045,002
Wildlife Crossing Zones Safety Account	\$	118
Subtotal	\$	10,839,422
Percentage of Total		5%
VICTIM RESTITUTION AND PROGRAM FUNDS		
Restitution (Reimbursements to Victims of Crime for Losses Incurred)	\$	33,132,952
Interest on Restitution (Reimbursements to Victims of Crime for Losses Incurred)	\$	2,512,891
Victim Address Confidentiality Surcharges (Department of Personnel & Admin)	\$	169,927
Victim Assistance Surcharges* (Local and State Victims Assistance Grant Programs)	\$	14,247,637
Victim Compensation Costs* (Local Victims Compensation Programs)	\$	8,172,195
Subtotal	\$	58,235,601
Percentage of Total		27%

OTHER SPECIAL PURPOSES AND FUNDS

Sex Offender Surcharge Fund (Various Criminal Justice Agencies) Substance-Affected Driving Data (Est. FY18) Supreme Court Committee Fund (Combined: Attorney Reg., CLE, Law Examiner Bd.) Supreme Court Law Library Fund Tax - Vital Statistics (Dept. of Public Health and Environment) Time Payment, Late Fees, Collection Costs (Judicial Collection Enhancement Fund) Traumatic Brain Injury Surcharges (Dept. of Human Services) Underfunded Facilities Fund Interest Useful Public Service Fees Collected (Judicial Operated Programs only) Subtotal Percentage of Total TOTAL ALL CATEGORIES	\$ \$ \$ \$ \$ \$ \$ \$ \$ \$ \$ \$ \$ \$ \$ \$ \$ \$ \$	19,061,289 938,393 105,612 670,013 17,481 12,595,876 518,812 81,163 7,081,942 819,651 121,982 138,386 142,770,037 66% 216,251,825
Sex Offender Surcharge Fund (Various Criminal Justice Agencies) Substance-Affected Driving Data (Est. FY18) Supreme Court Committee Fund (Combined: Attorney Reg., CLE, Law Examiner Bd.) Supreme Court Law Library Fund Tax - Vital Statistics (Dept. of Public Health and Environment) Time Payment, Late Fees, Collection Costs (Judicial Collection Enhancement Fund) Traumatic Brain Injury Surcharges (Dept. of Human Services) Underfunded Facilities Fund Interest Useful Public Service Fees Collected (Judicial Operated Programs only) Subtotal	\$ \$ \$ \$ \$ \$ \$ \$ \$ \$ \$ \$ \$ \$ \$ \$ \$ \$ \$	938,393 105,612 670,013 17,481 12,595,876 518,812 81,163 7,081,942 819,651 121,982 138,386 142,770,037
Sex Offender Surcharge Fund (Various Criminal Justice Agencies) Substance-Affected Driving Data (Est. FY18) Supreme Court Committee Fund (Combined: Attorney Reg., CLE, Law Examiner Bd.) Supreme Court Law Library Fund Tax - Vital Statistics (Dept. of Public Health and Environment) Time Payment, Late Fees, Collection Costs (Judicial Collection Enhancement Fund) Traumatic Brain Injury Surcharges (Dept. of Human Services) Underfunded Facilities Fund Interest Useful Public Service Fees Collected (Judicial Operated Programs only)	\$ \$ \$ \$ \$ \$ \$ \$ \$ \$ \$ \$ \$ \$ \$ \$ \$ \$ \$	938,393 105,612 670,013 17,481 12,595,876 518,812 81,163 7,081,942 819,651 121,982 138,386
Sex Offender Surcharge Fund (Various Criminal Justice Agencies) Substance-Affected Driving Data (Est. FY18) Supreme Court Committee Fund (Combined: Attorney Reg., CLE, Law Examiner Bd.) Supreme Court Law Library Fund Tax - Vital Statistics (Dept. of Public Health and Environment) Time Payment, Late Fees, Collection Costs (Judicial Collection Enhancement Fund) Traumatic Brain Injury Surcharges (Dept. of Human Services) Underfunded Facilities Fund Interest	\$ \$ \$ \$ \$ \$ \$ \$ \$ \$ \$ \$ \$ \$ \$ \$ \$ \$ \$	938,393 105,612 670,013 17,481 12,595,876 518,812 81,163 7,081,942 819,651 121,982
Sex Offender Surcharge Fund (Various Criminal Justice Agencies) Substance-Affected Driving Data (Est. FY18) Supreme Court Committee Fund (Combined: Attorney Reg., CLE, Law Examiner Bd.) Supreme Court Law Library Fund Tax - Vital Statistics (Dept. of Public Health and Environment) Time Payment, Late Fees, Collection Costs (Judicial Collection Enhancement Fund) Traumatic Brain Injury Surcharges (Dept. of Human Services)	\$ \$ \$ \$ \$ \$ \$	938,393 105,612 670,013 17,481 12,595,876 518,812 81,163 7,081,942 819,651
Sex Offender Surcharge Fund (Various Criminal Justice Agencies) Substance-Affected Driving Data (Est. FY18) Supreme Court Committee Fund (Combined: Attorney Reg., CLE, Law Examiner Bd.) Supreme Court Law Library Fund Tax - Vital Statistics (Dept. of Public Health and Environment) Time Payment, Late Fees, Collection Costs (Judicial Collection Enhancement Fund)	\$ \$ \$ \$ \$ \$ \$	938,393 105,612 670,013 17,481 12,595,876 518,812 81,163 7,081,942
Sex Offender Surcharge Fund (Various Criminal Justice Agencies) Substance-Affected Driving Data (Est. FY18) Supreme Court Committee Fund (Combined: Attorney Reg., CLE, Law Examiner Bd.) Supreme Court Law Library Fund Tax - Vital Statistics (Dept. of Public Health and Environment)	\$ \$ \$ \$ \$ \$	938,393 105,612 670,013 17,481 12,595,876 518,812 81,163
Sex Offender Surcharge Fund (Various Criminal Justice Agencies) Substance-Affected Driving Data (Est. FY18) Supreme Court Committee Fund (Combined: Attorney Reg., CLE, Law Examiner Bd.) Supreme Court Law Library Fund	\$ \$ \$ \$ \$ \$	938,393 105,612 670,013 17,481 12,595,876 518,812
Sex Offender Surcharge Fund (Various Criminal Justice Agencies) Substance-Affected Driving Data (Est. FY18) Supreme Court Committee Fund (Combined: Attorney Reg., CLE, Law Examiner Bd.)	\$ \$ \$ \$ \$ \$	938,393 105,612 670,013 17,481 12,595,876
Sex Offender Surcharge Fund (Various Criminal Justice Agencies) Substance-Affected Driving Data (Est. FY18)	\$ \$ \$ \$ \$	938,393 105,612 670,013 17,481
Sex Offender Surcharge Fund (Various Criminal Justice Agencies)	\$ \$ \$ \$ \$	938,393 105,612 670,013
	\$ \$ \$ \$	938,393 105,612
Rural Alcohol and Substance Abuse Fund (Dept. of Human Services)	\$ \$ \$	
Restorative Justice Surcharge	\$ \$	
Probation Supervision Fees (Judicial Offender Services Fund)	\$	
Persistent Drunk Driver Surcharge (Dept. of Transportation, Revenue, Human Services)	_	1,750,493
Office of Dispute Resolution Fund	\$	1,572
Offender ID Fund (Dept. of Public Safety and Judicial Dept.)	\$	941,921
Municipalities & Counties Share of Fees & Fines Collected, DMV's share of OJW	\$	8,337,351
Misc. Cost Recoveries (Various Trial Court and Probation costs recovered, incl. court share of OJW)	\$	2,898,721
Law Enforcement Assistance Fund (Dept. of Health and Environment, Transportation Safety, Human Services)	\$	1,408,803
Justice Center Fund	\$	17,267,692
Judicial Stabilization Fund	\$	32,614,012
Judicial Performance Fund	\$	519,719
Judicial Information Technology Fund	\$	17,150,404
Interstate Compact Probation Transfer Cash Fund	\$	176,797
Illegal Alien - Bond Forfeitures (Dept. of Corrections and County Jails)	\$	2,500
Fines - Wildlife Cash Fund	\$	49,204
Fines - Parks and Outdoor Recreation Fund	\$	20,259
Felony and Misdemeanor Fines (Judicial Fines Collection Cash Fund)	\$	1,406,390
Family Violence Justice Fund	\$	151,514
Family Friendly Courts Surcharge	\$	244,826
Domestic Abuse Program Fund (Dept. of Human Services)	\$	157,643
Displaced Homemaker Fee (Dept. of Labor and Employment)	\$	107,869
Discovery Sharing Surcharges (Colorado District Attorneys Council)	\$	109,334
Disabled Parking Education and Enforcement Fund (Dept. of Revenue)	\$	7,924
Crimes Against At-Risk Persons Surcharge (Dept. of Human Services)	\$	30,089
Court Security Fund	\$	2,223,560
Correctional Treatment Cash Fund (Various Criminal Justice Agencies)	\$	5,687,493
Commercial Vehicle Enterprise Tax Fund (Dept. of Revenue - Share of Excess Vehicle Wgt Penalties)	\$	42,310
Colorado Children's Trust Fund (Dept. of Public Health and Environment)	\$	369,502
Collaborative Management Incentive Fund (Dept. of Human Services; formerly "Family Stabilization")	\$	2,839,280
Child Abuse Investigation Surcharge (Div. of Criminal Justice)	\$	309,420
Alcohol Evaluation/Supervision Fees Animal Cruelty Surcharges (Dept. of Agriculture)	\$	3,760,425 920
Adolescent Substance Abuse Surcharges (Div. of Alcohol & Drug Abuse)	\$ \$	31,488

^{*} Victim Assistance and Victim Comp. totals exclude Federal grant funds and restitution received in these funds.

Chart J: Restitution Collections

(Principal Only)

					KESI	ΙU	<u>utitoi</u>		лесі	10115				(1-1	incipal Only)
District	County / Loc			FY19				FY18			FY17	,		FY1	.6
1	Gilpin (Central City)	\$	95,774	\$	3,469,783	\$	83,377	\$	2,910,029	\$ 54,429	\$	2,719,182	\$ 117,142	\$	3,151,605
1	Jefferson (Golden)	\$	3,374,009		3, 33, 33	\$	2,826,651	•	, ,,	\$ 2,664,753	<u> </u>	, -, -	\$ 3,034,463		., . ,
2	Denver (District)	\$	3,996,935	\$	4,387,199	\$	4,408,700	\$	4,629,097	\$ 4,510,970	\$	4,733,244	\$ 5,056,163	\$	5,195,088
	Denver (Juvenile) Huerfano (Walsenburg)	\$	390,265			\$	220,396			\$ 222,274	_		\$ 138,926	_	
3	Las Animas (Trinidad)	Ş	18,439 66,260	\$	84,699	\$	43,704 68,938	\$	112,643	\$ 18,845 \$ 76,562	\$	95,407	\$ 13,967 \$ 59,162	\$	73,129
	El Paso (Colo. Springs)	Ś	5,570,902	\$	5,758,884	\$	5,101,706	<u> </u>		\$ 4,844,687	\$	5,001,645	\$ 4,015,961	\$	4,154,242
4	Teller (Cripple Creek)	\$	187,982	•	3), 33,33	\$	151,411	\$	5,253,117	\$ 156,959	*	5,002,015	\$ 138,281	*	.,20 .,2 .2
	Clear Creek (Georgetown)	\$	56,340	\$	763,250	\$	37,794	\$	894,603	\$ 45,060	\$	997,688	\$ 40,286	\$	912,652
_	Eagle	\$	363,886			\$	447,865			\$ 688,208			\$ 451,313	l	
5	Eagle (Basalt)	\$	112,920			\$	606			\$ 3,454	ļ		\$ 10,135	ļ	
	Lake (Leadville) Summit (Breckenridge)	\$	229,014 1,090			\$	68,849 339,489			\$ 51,557 \$ 209,408	ł		\$ 64,100 \$ 346,817	ł	
	Archuleta (Pagosa Springs)	\$	84,963	\$	323,695	\$	79,903	Ś	361,567	\$ 122,971	Ś	474,663	\$ 64,107	\$	499,054
6	La Plata (Durango)	\$	235,941	~	323,033	\$	278,993	*	301,307	\$ 343,617	ľ	474,003	\$ 430,268	ľ	455,054
	San Juan (Silverton)	\$	2,791			\$	2,671			\$ 8,076			\$ 4,679		
	Delta	\$	120,631	\$	469,182	\$	83,803	\$	434,957	\$ 130,241	\$	438,560	\$ 74,202	\$	447,312
	Gunnison	\$	108,493			\$	114,203			\$ 100,405			\$ 102,848	l	
7	Hinsdale (Lake City) Montrose	\$	2,265			\$	464			\$ 494			\$ 6,989	l	
′	Montrose (Nucla)	\$	196,916 22,702			ç	194,151 8,546			\$ 167,768 \$ 4,462			\$ 194,447 \$ 10,236	ł	
	Ouray	Ś	17,797			Ś	29,170			\$ 10,955	1		\$ 15,274	1	
	San Miguel (Telluride)	\$	378			\$	4,620			\$ 24,235	1		\$ 43,316	1	
	Jackson (Walden)	\$	14,520	\$	2,074,430	\$	14,702	\$	2,476,748	\$ 12,961	\$	2,248,499	\$ 15,241	\$	2,241,074
8	Larimer (Ft. Collins)	\$	1,923,144			\$	2,346,940		,	\$ 2,157,938	1		\$ 2,139,590		
	Larimer (Loveland)	\$	136,766			\$	115,106			\$ 77,601			\$ 86,243		
	Garfield (Glenwood Springs) Garfield (Rifle)	\$	218,409	\$	334,880	\$	327,532 102,499	\$	477,218	\$ 282,152 \$ 19,400	\$	490,654	\$ 171,668	\$	507,634
9	Pitkin (Aspen)	\$	64,679 31,966			Ś	29,605			\$ 152,595	ł		\$ 9,133 \$ 290,759	ł	
,	Rio Blanco (Meeker)	Ś	17,236			Ś	11,626			\$ 34,140			\$ 28,324	i	
	Rio Blanco (Rangely)	\$	2,591			\$	5,957			\$ 2,367	1		\$ 7,749	1	
10	Pueblo	\$	647,894	\$	647,894	\$	625,543	\$	625,543	\$ 647,029	\$	647,029	\$ 731,201	\$	731,201
	Chaffee (Salida)	\$	212,491	\$	505,542	\$	141,814	\$	448,683	\$ 168,459	\$	556,524	\$ 113,239	\$	501,438
11	Custer (Westcliffe)	\$	9,900			\$	19,389	-	-	\$ 25,000	1		\$ 16,688	1	
	Fremont (Canon City)	\$	211,844			\$	216,918			\$ 273,499			\$ 252,783	l	
	Park (Fairplay) Alamosa	\$	71,307	A	222 522	\$	70,562	A	272 246	\$ 89,567		274 222	\$ 118,728	_	244.540
	Conejos	\$	115,203 59,458	\$	323,623	\$	157,623 45,464	\$	373,246	\$ 104,078 \$ 47,640	\$	374,802	\$ 144,907 \$ 34,481	\$	344,548
	Costilla (San Luis)	Ś	9,844			Ś	14,100			\$ 15,670	i		\$ 20,396	i	
12	Mineral (Creede)	\$	2,274			\$	2,885			\$ 27,924	1		\$ 43,524	1	
	Rio Grande (Del Norte)	\$	82,990			\$	71,475			\$ 137,319			\$ 80,285	1	
	Saguache	\$	53,854			\$	81,699			\$ 42,171			\$ 20,955		
	Kit Carson (Burlington) Logan (Sterling)	\$	25,141	\$	384,698	\$	22,432	\$	422,190	\$ 21,421	\$	428,867	\$ 52,609	\$	479,490
	Morgan (Ft. Morgan)	\$ ¢	107,506 157,067			ç	151,325 177,436			\$ 140,724 \$ 207,413	ł		\$ 116,283 \$ 238,065	ł	
13	Phillips (Holyoke)	Ś	36,322			Ś	15,664			\$ 11,720	i		\$ 4,912	1	
	Sedgwick (Julesburg)	\$	17,846			\$	6,136			\$ 5,412	1		\$ 9,014	1	
	Washington (Akron)	\$	13,529			\$	27,211			\$ 18,078	l		\$ 19,689	l	
	Yuma (Wray)	\$	27,286			\$	21,985			\$ 24,099			\$ 38,919		
4.4	Grand (Hot Sulphur Springs)	\$	115,496	\$	283,520	\$	179,112	\$	378,678	\$ 94,669	\$	273,840	\$ 167,508	\$	374,248
14	Moffat (Craig) Routt (Steamboat)	\$	79,866 88,157			\$	84,618 114,948			\$ 98,306 \$ 80,865	ł		\$ 81,534 \$ 125,206	ł	
	Baca (Springfield)	\$	13,021	\$	229,689	\$	35,567	Ś	136,515	\$ 49,603	\$	175,130	\$ 16,325	\$	114,596
15	Cheyenne (Cheyenne Wells)	\$	20,518	Ÿ	223,003	\$	1,463	*	130,313	\$ 8,049	ľ	173,130	\$ 13,446	ľ	114,330
12	Kiowa (Eads)	\$	9,068			\$	3,954			\$ 2,724	1		\$ 1,706	1	
	Prowers (Lamar)	\$	187,082			\$	95,532			\$ 114,753			\$ 83,119		
4.0	Bent (Las Animas)	\$	19,308	\$	171,616		18,362	\$	127,869	\$ 45,142	\$	145,899	\$ 14,134	\$	124,222
16	Crowley (Ordway) Otero (LaJunta)	\$	16,505 135,803			\$	16,582 92,925			\$ 5,947 \$ 94,810			\$ 13,465 \$ 96,623	ł	
	Adams (Brighton)	Ş	3,069,064	\$	3,449,241	Ś	3,144,244	\$	3,350,316	\$ 2,990,358	\$	3,202,816	\$ 2.639.979	\$	2,884,659
17	Broomfield County	\$	380,177	7	3,443,241	\$	206,072	*	3,330,310	\$ 212,459	۱	3,202,010	\$ 244,680	ľ	2,004,039
	Arapahoe	\$	3,105,930	\$	4,850,636	\$	3,408,138	\$	5,018,727	\$ 3,588,379	\$	5,267,160	\$ 3,293,795	\$	4,924,229
18	Douglas (Castle Rock)	\$	1,561,698			\$	1,466,125			\$ 1,564,357			\$ 1,495,292		* * *
	Elbert (Kiowa)	\$	153,363			\$	105,235			\$ 89,251	l		\$ 107,412	l	
	Lincoln (Hugo)	\$	29,644	•	4 600 05-	\$	39,229	•	4 ======	\$ 25,173	_	4 6	\$ 27,730	_	4
19	Weld (Greeley)	\$	1,693,278	\$	1,693,278	\$	1,763,247	\$	1,763,247	\$ 1,641,320	\$	1,641,320	\$ 1,341,868	\$	1,341,868
20	Boulder Boulder (Longmont)	\$	1,401,294 116,163	\$	1,517,457	\$	1,362,125 95,557	\$	1,457,682	\$ 1,252,799 \$ 94,112	\$	1,346,911	\$ 1,542,444 \$ 118,709	\$	1,661,153
21	Mesa (Grand Junction)	\$	1,194,642	\$	1,194,642	ç	1,184,097	\$	1,184,097	\$ 94,112	Ś	1,114,233	\$ 1,063,051	\$	1,063,051
	Dolores (Dove Creek)	\$	9,621	\$	215,112	\$	11,051	\$	220,057		\$	169,361	\$ 7,749	\$	142,136
22	Montezuma (Cortez)	\$	205,491	Ť		\$	209,006	_		\$ 161,074	Ľ	103,301	\$ 134,387	Ľ	
Statev	vide Totals			\$	33,132,952			\$	33,056,826		\$	32,543,435		\$	31,868,631
														_	

Note: Excludes Interest

Restitution Assessments and Totals Collected to Date Colorado County and District Courts (Does not include the City and County of Denver Court) As of July 30, 2019 (Excludes Joint & Several and Interest)

	Fiscal Year >>				2015			Restitution Orders								
District	Category	Cases with Restitution Orders	Cases Paid in Full	% Cases Paid in Full	Restitution Assessed	Paid as of 7/30/2019	% Dollars Paid as of 7/30/19	Restitution		Paid in	Restitution Assessed			% Dollars Paid as of 7/30/19		
	a. \$1,000 or less	504	358	71.0%	\$ 212,996	\$ 158,087	74.2%	617	382			\$	159,146	64.5%		
	b. \$1,001 - \$5,000	303	155	51.2%			55.1%		124			\$	334,745	46.8%		
1	c. \$5,001 - \$25,000	136	33	24.3%			32.4%	125	32			Τ		31.6%		
1 1	d. \$25,001 - \$100,000	24	5	20.8%		\$ 258,274	22.3%	22	4			\$	269,543	27.2%		
	e. \$100,001 - \$1,000,000	6	-	0.0%	\$ 2,222,281	\$ 36,684	1.7%	4	-			Т.	364,128			
	f. Over \$1,000,000								-					0.0%		
	1 Total	973	551	56.6%	. , , ,		22.6%				. , ,					
	a. \$1,000 or less	286	129	45.1%			46.1%									
	b. \$1,001 - \$5,000	284	94	33.1%			38.3%							34.5%		
2A	c. \$5,001 - \$25,000	152	42	27.6%			38.8%							35.1%		
² / ₁	d. \$25,001 - \$100,000	42	4	9.5%		\$ 321,252	19.0%		3					14.8%		
	e. \$100,001 - \$1,000,000	15	1	6.7%	\$ 4,244,909	\$ 574,466	13.5%	21	2				535,303	8.7%		
	f. Over \$1,000,000							1	-				-	0.0%		
	2A Total	779	270	34.7%			22.1%				. ,			10.5%		
	a. \$1,000 or less	49	19	6.7%			40.0%							36.7%		
2.1	b. \$1,001 - \$5,000	34	6	6.7%	,		21.5%		9					26.0%		
2	c. \$5,001 - \$25,000	5		0.0%	\$ 53,046	\$ 4,866	9.2%			Paid as of 7/30/2019	14.0%					
	d. \$25,001 - \$100,000								125 32 25.6% \$ 22 4 18.2% \$ 4 - 0.0% \$ 2 - 0.0% \$ 1,088 542 49.8% \$ 11, 296 129 43.6% \$ 266 73 27.4% \$ 162 33 20.4% \$ 26 3 11.5% \$ 21 2 9.5% \$ 1 - 0.0% \$ 772 240 31.1% \$ 15, 56 19 33.9% \$ 50 9 18.0% \$ 9 0.0% \$ 117 28 23.9% \$ 44 17 38.6% \$ 11 4 36.4% \$ 3 2 66.7% \$ 58 23 39.7% \$ 1,294 744 57.5% \$ 644 198 30.7% </td <td></td> <td></td> <td></td> <td>4.5%</td>				4.5%			
	2J Total	88	25	28.4%			20.4%		_					18.9%		
	a. \$1,000 or less	70	37	52.9%			52.4%							36.1%		
	b. \$1,001 - \$5,000	10	3	30.0%			33.3%							45.2%		
3	c. \$5,001 - \$25,000	3	1	33.3%			59.7%	3	2	66.7%	\$ 36,713	\$	18,201	49.6%		
	d. \$25,001 - \$100,000	1		0.0%			21.1%									
	e. \$100,001 - \$1,000,000	1		0.0%			1.6%									
	3 Total	85	41	48.2%	269303	46094			_					46.3%		
	a. \$1,000 or less	1,240	789	63.6%	,		65.3%							58.3%		
	b. \$1,001 - \$5,000	609	251	41.2%			45.7%							37.4%		
4	c. \$5,001 - \$25,000	256	49	19.1%			22.4%							22.9%		
	d. \$25,001 - \$100,000	48	5	10.4%			14.7%							25.2%		
	e. \$100,001 - \$1,000,000	18		0.0%	\$ 4,395,888	\$ 239,712	5.5%	9	1					9.6%		
	f. Over \$1,000,000	2,171	1,094	50.4%	¢ 10,000,730	\$ 2,054,974	18.9%	2,263	002					0.1% 20.1%		
	4 Total	•	•		. , ,											
	a. \$1,000 or less	95	74	77.9% 61.9%	\$ 38,312 \$ 137,817		85.1% 58.9%	106						77.5% 72.5%		
5	b. \$1,001 - \$5,000 c. \$5,001 - \$25,000	63 20	39 9	45.0%			58.9% 57.9%	61 26						72.5% 41.0%		
] 3	d. \$25,001 - \$25,000 d. \$25,001 - \$100,000	1	1	100.0%			100.0%	6	, ,					32.0%		
	e. \$100,001 - \$1,000,000	2	1	0.0%			1.9%	1						100.0%		
	5 Total	181	123	68.0%			29.1%	200	121					53.9%		
	3 IUlai	101	123	00.0%	р 933,033	₹ 2/1,091	29.1%	200	131	05.5%	ਕ /6/,/49	P	424,000	33.970		

Restitution Assessments and Totals Colorado County and District Courts As of July 30, 2019 (Excludes Joint

	Fiscal Year >>				-	2017								2018			
District	Category	Cases with Restitution Orders	Cases Paid in Full	% Cases Paid in Full		Restitution Assessed		Paid as of 7/30/2019	% Dollars Paid as of 7/30/19	Cases with Restitution Orders	Cases Paid in Full	% Cases Paid in Full	Res	titution Assessed		Paid as of 7/30/2019	% Dollars Paid as of 7/30/19
	a. \$1,000 or less	562	303	53.9%		233,417		135,569	58.1%	423	222	52.5%		189,065		102,967	54.5%
	b. \$1,001 - \$5,000	293	115		\$	679,002		298,273	43.9%	254	80	31.5%		589,467		220,007	37.3%
1	c. \$5,001 - \$25,000	119	28	23.5%	\$	1,258,334		386,497	30.7%	107	16	15.0%	\$	1,189,518	\$	311,594	26.2%
1 1	d. \$25,001 - \$100,000	16	1	6.3%	\$	690,468		114,297	16.6%	25			\$	1,137,404	\$	132,417	11.6%
	e. \$100,001 - \$1,000,000	2		0.0%	\$	814,715		1,208	0.1%	11			\$	3,400,549	\$	89,032	2.6%
	f. Over \$1,000,000	1		0.0%	\$	1,563,755	\$	3,730	0.2%	1			\$	1,296,295	\$	1,187	0.1%
	1 Total	993	447	45.0%		5,239,691	\$	939,574	17.9%	821	318	38.7%	\$	7,802,297	\$	857,204	11.0%
	a. \$1,000 or less	279	88	31.5%	\$	125,794	\$	43,102	34.3%	296	80	27.0%	\$	134,640	\$	38,693	28.7%
	b. \$1,001 - \$5,000	271	69	25.5%	\$	650,591	\$	189,109	29.1%	309	52	16.8%	\$	735,638	\$	180,045	24.5%
2A	c. \$5,001 - \$25,000	147	27	18.4%	\$	1,495,264	\$	426,144	28.5%	165	23	13.9%	\$	1,854,642	\$	437,744	23.6%
ZA	d. \$25,001 - \$100,000	33	3	9.1%	\$	1,597,624	\$	245,336	15.4%	25	4	16.0%	\$	1,154,824	\$	212,873	18.4%
	e. \$100,001 - \$1,000,000	17			\$	5,883,527	\$	310,032	5.3%	9			\$	2,642,577	\$	297,397	11.3%
	f. Over \$1,000,000	1			\$	1,665,483	\$	60,599	3.6%	1			\$	2,927,952	\$	123	
	2A Total	748	187	25.0%	\$	11,418,282	\$	1,274,322	11.2%	805	159	19.8%	\$	9,450,274	\$	1,166,875	12.3%
	a. \$1,000 or less	41	9	22.0%	\$	18,530	\$	5,620	30.3%	31	4	12.9%	\$	15,5 4 6	\$	2,722	17.5%
23	b. \$1,001 - \$5,000	31	5	16.1%	\$	65,871	\$	12,956	19.7%	30	2	6.7%	\$	67, 4 65	\$	9,581	14.2%
2)	c. \$5,001 - \$25,000	7	1	14.3%	\$	62,494	\$	10,225	16.4%	5			\$	40,592	\$	121	0.3%
	d. \$25,001 - \$100,000	1			\$	58,454	\$	-									
	2J Total	80	15	18.8%	\$	205,349	\$	28,801	14.0%	66	6	9.1%		123,603	\$	12,424	10.1%
	a. \$1,000 or less	40	23	57.5%	\$	8,862	\$	5,846	66.0%	52	26	50.0%	\$	13,857	\$	6,946	50.1%
	b. \$1,001 - \$5,000	9	4	44.4%	\$	21,861	\$	10,521	48.1%	12	1	8.3%	\$	23,847	\$	7,742	32.5%
3	c. \$5,001 - \$25,000	1	1	100.0%	\$	5,120	\$	5,120	100.0%	4	1	25.0%	\$	28,982	\$	9,094	31.4%
	d. \$25,001 - \$100,000	1	1	100.0%	\$	36,889	\$	36,889	100.0%	1		0.0%	\$	79,566	\$	3,116	3.9%
	e. \$100,001 - \$1,000,000																
	3 Total	51	29	56.9%	\$	72,731	\$	58,376	80.3%	69	28	40.6%	\$	146,251		26,897	18.4%
	a. \$1,000 or less	1,096	558	50.9%	\$	403,762	_	210,774	52.2%	1,060	403	38.0%	\$	424,510		178,141	42.0%
	b. \$1,001 - \$5,000	606	159		\$	1,436,681		438,633	30.5%	614	129	21.0%	\$	1,427,305	\$	358,226	25.1%
4	c. \$5,001 - \$25,000	283	37	13.1%	\$	2,898,769	\$	472,659	16.3%	308	20	6.5%	\$	3,151,834	\$	328,112	10.4%
	d. \$25,001 - \$100,000	57	4	7.0%	\$	2,667,604	\$	371,250	13.9%	67	3	4.5%	\$	2,976,231	\$	193,536	6.5%
	e. \$100,001 - \$1,000,000	17		0.0%	\$	4,012,248	\$	9,873	0.2%	13		0.0%	\$	3,357,616	\$	30,484	0.9%
	f. Over \$1,000,000	1		0.0%	\$	1,071,098	\$	3,146	0.3%				\$	11,337,497	\$	1,088,499	9.6%
	4 Total	2,060	758	36.8%	\$	12,490,163	\$	1,506,336	12.1%	2,062	555	26.9%		22,674,994		2,176,997	9.6%
	a. \$1,000 or less	79	61	77.2%	\$	34,130		29,318	85.9%	97	68	70.1%	_	40,782	_	28,567	70.0%
	b. \$1,001 - \$5,000	77	46	59.7%	\$	183,653		118,818	64.7%	41	23	56.1%	\$	89,381	\$	57,807	64.7%
5	c. \$5,001 - \$25,000	32	21	65.6%	\$	434,493		299,290	68.9%	26	9	34.6%	\$	333,353		153,507	46.0%
	d. \$25,001 - \$100,000	15	9	60.0%	\$	668,213		409,052	61.2%	5	2	40.0%	\$	225,884	\$	78,068	34.6%
	e. \$100,001 - \$1,000,000	1		0.0%	\$	500,000	\$	5 4 6	0.1%	2	1	50.0%	\$	377,883	\$	143,956	38.1%
	5 Total	204	137	67.2%	\$	1,820,489	\$	857,023	47.1%	171	103	60.2%	\$	1,067,283	\$	461,905	43.3%

Restitution Assessments and Totals Colorado County and District Courts As of July 30, 2019 (Excludes Joint

	Fiscal Year >>					2019			
District	Category	Cases with Restitution Orders	Cases Paid in Full	% Cases Paid in Full	Res	stitution Assessed		Paid as of 7/30/2019	% Dollars Paid as of 7/30/19
	a. \$1,000 or less	442	134	30.3%	\$	210,206	\$	60,971	29.0%
	b. \$1,001 - \$5,000	245	40	16.3%	\$	582,695	\$	118,920	20.4%
1	c. \$5,001 - \$25,000	97	13	13.4%		1,040,131	\$	191,103	18.4%
1 1	d. \$25,001 - \$100,000	23	4	17.4%	\$	1,241,363	\$	219,721	17.7%
	e. \$100,001 - \$1,000,000	8	1	12.5%	\$	1,208,643	\$	205,116	17.0%
	f. Over \$1,000,000	2			\$	2,692,469	\$	-	
	1 Total	817	192	23.5%	\$	6,975,507	\$	795,831	11.4%
	a. \$1,000 or less	305	29	9.5%	\$	150,929	\$	19,321	12.8%
	b. \$1,001 - \$5,000	326	20	6.1%	_	781,487	\$	65,464	8.4%
2A	c. \$5,001 - \$25,000	194	7	3.6%		1,922,417	\$	140,463	7.3%
2/	d. \$25,001 - \$100,000	32	1	3.1%	\$	1,571,006	\$	133,101	8.5%
	e. \$100,001 - \$1,000,000	9			\$	1,656,065	\$	143,848	8.7%
	f. Over \$1,000,000	1			\$	1,185,213	\$	-	
	2A Total	867	57	6.6%	\$	7,267,117	\$	502,197	6.9%
	a. \$1,000 or less	25	2	8.0%	\$	12,114	\$	749	6.2%
2.1	b. \$1,001 - \$5,000	16			\$	33,480	\$	2,827	8.4%
~	c. \$5,001 - \$25,000	7			\$	66,983	\$	150	0.2%
	d. \$25,001 - \$100,000								
	2J Total	48	2	4.2%	_	112,578	\$	3,726	3.3%
	a. \$1,000 or less	21	2	9.5%	\$	4,376	\$	125	2.9%
١ ,	b. \$1,001 - \$5,000	9	1	11.1%	\$	19,766	\$	3,974	20.1%
3	c. \$5,001 - \$25,000	5		0.0%	\$	44,820	\$	250	0.6%
	d. \$25,001 - \$100,000								
	e. \$100,001 - \$1,000,000 3 Total	35	3	0.60/	+	60.063	+	4 250	6 20/
				8.6%	_	68,962	\$	4,350	6.3%
	a. \$1,000 or less b. \$1,001 - \$5,000	787 562	152 39	19.3% 6.9%	\$	321,505 1,314,183	\$	75,856 146,648	23.6% 11.2%
	c. \$5,001 - \$5,000	227	6	2.6%	\$	2,216,460	\$	132,766	6.0%
4	d. \$25,001 - \$25,000 d. \$25,001 - \$100,000	45	0	0.0%	\$	1,987,688	\$	64,985	3.3%
	e. \$100,001 - \$1,000,000	13		0.0%	\$	3,268,128	\$	4,741	0.1%
	f. Over \$1,000,000	2		0.0%	\$	2,970,074	\$	712	0.1%
	4 Total	1,636	197	12.0%	\$	12,078,038	\$	425,707	3.5%
	a. \$1,000 or less	95	41	43.2%	\$	37,554	\$	18,037	48.0%
	b. \$1,001 - \$5,000	71	23	32.4%	\$	172,252	\$	54,667	31.7%
5	c. \$5,001 - \$25,000	25	4	16.0%	\$	252,766	\$	41,729	16.5%
	d. \$25,001 - \$100,000	6	1	16.7%	\$	204,167	\$	80,519	39.4%
	e. \$100,001 - \$1,000,000	2	_	0.0%	\$	377,030	\$	3	0.0%
	5 Total	199	69	34.7%	\$	1,043,770	\$	194,954	18.7%

	Fiscal Year >>				2015							2016			
District	Category	Cases with Restitution Orders	Cases Paid in Full	% Cases Paid in Full	Restitution Assessed		Paid as of 7/30/2019	% Dollars Paid as of 7/30/19	Cases with Restitution Orders	Cases Paid in Full	% Cases Paid in Full	Restitution Assessed	d	Paid as of 7/30/2019	% Dollars Paid as of 7/30/19
	a. \$1,000 or less	106	91	85.8%			39,566	86.8%	104	76	73.1%	\$ 40,794	\$	28,527	69.9%
	b. \$1,001 - \$5,000	51	39	76.5%		\$	96,421	85.5%	57	35	61.4%			83,717	64.1%
6	c. \$5,001 - \$25,000	17	6	35.3%	,	\$	61,441	34.3%	26	7	26.9%		_	,	34.9%
	d. \$25,001 - \$100,000	4		0.0%		\$	80,028	52.5%	7		0.0%				5.8%
	e. \$100,001 - \$1,000,000	1		0.0%	\$ 173,403	\$	1,410	0.8%	1		0.0%		_	12,053	7.1%
	6 Total	179	136	76.0%			•	42.0%	195	118	60.5%		_	•	26.3%
	a. \$1,000 or less	112	67	59.8%	- /	_	29,853	65.3%	108	79	73.1%			27,717	74.4%
	b. \$1,001 - \$5,000	49	23	46.9%		\$	66,130	52.7%	59	27	45.8%				55.0%
7	c. \$5,001 - \$25,000	19	8	42.1%		\$	93,352	55.8%	15	5	33.3%			71,911	38.4%
'	d. \$25,001 - \$100,000	2	1	50.0%	,		43,974	63.3%	4	1	25.0%				29.2%
	e. \$100,001 - \$1,000,000	2		0.0%	\$ 243,910	\$	28,036	11.5%	1		0.0%	\$ 130,342	\$	3,234	2.5%
	f. Over \$1,000,000	104	00	F2 00/	÷ (F1.000	_	264 245	40.40/	407	440	E0 00/	÷ 620 F24	_	222.755	25.20/
	7 Total	184	99	53.8%		\$	261,345	40.1%	187	112	59.9%				35.3%
	a. \$1,000 or less	426	293	68.8%		_	108,079	73.4%	490	320	65.3%	,	_	,	67.6%
8	b. \$1,001 - \$5,000	188 81	100	53.2% 42.0%		\$	286,677	62.7% 49.9%	226 85	104	46.0%				54.3% 41.0%
0	c. \$5,001 - \$25,000 d. \$25,001 - \$100,000	13	34 3	23.1%		\$	407,688 203,352	30.9%	7	25 2	29.4% 28.6%			333,859 116,603	30.1%
	e. \$100,001 - \$1,000,000	2	1	50.0%			656,711	81.9%	/		20.0%	\$ 307,302	*	110,003	30.1%
	8 Total	710	431	60.7%	'	_	1,662,506	57.7%	808	451	55.8%	\$ 1,916,301	¢	862,090	45.0%
	a. \$1,000 or less	78	61	78.2%		\$	21,575	80.6%	86	49	57.0%		_		58.1%
	b. \$1,000 or less b. \$1,001 - \$5,000	44	20	45.5%		\$	42,183	44.2%	65	25	38.5%			72,345	47.2%
9	c. \$5,001 - \$25,000	19	9	47.4%		\$	127,432	53.4%	23	4	17.4%				27.6%
_	d. \$25,001 - \$100,000	3		0.0%		_	21,041	11.3%	6		0.0%			20,770	9.6%
	e. \$100,001 - \$1,000,000	3		0.0%	\$ 696,950	\$	59,820	8.6%	1		0.0%			805	0.2%
	9 Total	147	90	61.2%	'	\$	272,050	21.9%	181	78	43.1%		_	190,371	18.8%
	a. \$1,000 or less	312	152	48.7%			58,155	52.7%	264	134	50.8%	. , ,		53,243	53.3%
	b. \$1,001 - \$5,000	131	40	30.5%			124,003	40.9%	110	37	33.6%			93,564	34.6%
10	c. \$5,001 - \$25,000	36	6	16.7%			85,892	23.9%	38	11	28.9%			141,236	37.2%
	d. \$25,001 - \$100,000	9		0.0%	\$ 353,988	\$	20,370	5.8%	5		0.0%		\$	46,985	18.1%
	e. \$100,001 - \$1,000,000								1		0.0%	\$ 100,639	\$	-	0.0%
	10 Total	488	198	40.6%			288,420	25.6%	418	182	43.5%				30.2%
	a. \$1,000 or less	174	128	73.6%		\$	37,958	74.5%	143	100	69.9%				72.9%
	b. \$1,001 - \$5,000	56	42	75.0%		\$	109,336	79.8%	63	27	42.9%				52.3%
11	c. \$5,001 - \$25,000	20	7	35.0%		\$	100,016	46.9%	16	8	50.0%	\$ 154,839	\$	91,172	58.9%
	d. \$25,001 - \$100,000	6		0.0%		\$	2,440	1.1%					<u> </u>		
	e. \$100,001 - \$1,000,000	1		0.0%	,	_	80,591	15.2%	1		0.0%		_		1.2%
	11 Total	257	177	68.9%	\$ 1,160,286	\$	330,340	28.5%	223	135	60.5%	\$ 687,164	\$	206,204	30.0%

	Fiscal Year >>				2017								2018			
District	Category	Cases with Restitution Orders	Cases Paid in Full	% Cases Paid in Full	Restitution Assessed		Paid as of 7/30/2019	% Dollars Paid as of 7/30/19	Cases with Restitution Orders	Cases Paid in Full	% Cases Paid in Full	Res	stitution Assessed		Paid as of 7/30/2019	% Dollars Paid as of 7/30/19
	a. \$1,000 or less	72	48	66.7%	\$ 30,546	\$	20,748	67.9%	85	47	55.3%	\$	38,412	\$	22,993	59.9%
	b. \$1,001 - \$5,000	52	25	48.1%	\$ 121,203	\$	67,436	55.6%	36	16	44.4%	\$	80,412	\$	37,705	46.9%
6	c. \$5,001 - \$25,000	19	4	21.1%	\$ 193,029		78,792	40.8%	17	1	5.9%		206,626		21,364	10.3%
	d. \$25,001 - \$100,000	5		0.0%	\$ 258,117	\$	8,415	3.3%	2		0.0%	\$	86,693	\$	3,464	4.0%
	e. \$100,001 - \$1,000,000															
	6 Total	148	77	52.0%		_	175,390	29.1%	140	64	45.7%		412,143	\$	85,525	20.8%
	a. \$1,000 or less	106	64	60.4%			20,728	53.2%	97	52	53.6%		40,067		18,760	46.8%
	b. \$1,001 - \$5,000	47	21	44.7%			51,745	50.4%	47	8	17.0%		104,627		23,821	22.8%
7	c. \$5,001 - \$25,000	15	4	26.7%	\$ 124,008		58,860	47.5%	27	4	14.8%		302,078		87,296	28.9%
'	d. \$25,001 - \$100,000	2	1	50.0%	\$ 66,762	\$	26, 4 91	39.7%	2		0.0%	\$	137,578	\$	35 4	0.3%
	e. \$100,001 - \$1,000,000					_										
	f. Over \$1,000,000															
	7 Total	170	90	52.9%			157,824	47.5%	173	64	37.0%		584,349		130,230	22.3%
	a. \$1,000 or less	433	287	66%	\$ 155,011			71.1%	441	253	57.4%		159,952		100,139	62.6%
	b. \$1,001 - \$5,000	204	85	42%	\$ 505,723		254,069	50.2%	184	63	34.2%			\$	177 , 548	39.2%
8	c. \$5,001 - \$25,000	87	18	21%	\$ 863,488		267,053	30.9%	78	10	12.8%		791,672		157,694	19.9%
	d. \$25,001 - \$100,000	9	2	22%	\$ 419,702	\$	130,078	31.0%	13	4	30.8%		664,640		273,673	41.2%
	e. \$100,001 - \$1,000,000					_			4		0.0%		1,831,809	_	17,322	0.9%
	8 Total	733	392	53%	<u> </u>	_	761,401	39.2%	720	330	45.8%	_	3,901,165	_	726,376	18.6%
	a. \$1,000 or less	84	47	56.0%			21,421	55.1%	83	47	56.6%		31,906	_	21,381	67.0%
	b. \$1,001 - \$5,000	72	25	34.7%	\$ 183,415		64,838	35.4%	63	24	38.1%		142,009	\$	62,616	44.1%
9	c. \$5,001 - \$25,000	16	4	25.0%			76,981	30.9%	25	3	12.0%		244,124		44,074	18.1%
	d. \$25,001 - \$100,000	4	1	25.0%			73,327	38.6%	5	2	40.0%		216,477		117,289	54.2%
	e. \$100,001 - \$1,000,000	2		0.0%		_	6,207	1.4%	2		0.0%	_	735,162		-	0.0%
	9 Total	178	77	43.3%				21.7%	178	76	42.7%		1,369,679		245,359	17.9%
	a. \$1,000 or less	223	81	36.3%		_	36,325	42.6%	208	71	34.1%		92,217		37,541	40.7%
	b. \$1,001 - \$5,000	113	25	22.1%	\$ 261,125		69,143	26.5%	109	19	17.4%		260,348		50,234	19.3%
10	c. \$5,001 - \$25,000	44	12	27.3%			139,595	31.2%	52		0.0%		520,091	_	29,872	5.7%
	d. \$25,001 - \$100,000	5		0.0%	\$ 218,671		10,369	4.7%	6		0.0%	\$	279,320	\$	11,223	4.0%
	e. \$100,001 - \$1,000,000	1		0.0%			-	0.0%								
	10 Total	386	118	30.6%	· , , , , , , , , , , , , , , , , , , ,	_	255,431	21.4%	375	90	24.0%		1,151,976	_	128,871	11.2%
	a. \$1,000 or less	117	61	52.1%			22,304	54.6%	111	53	47.7%		36,866		14,737	40.0%
	b. \$1,001 - \$5,000	50	26	52.0%	\$ 106,058		63,203	59.6%	64	19	29.7%		160,493		66,784	41.6%
11	c. \$5,001 - \$25,000	16	9	56.3%	\$ 146,573		86,673	59.1%	12	1	8.3%	\$	136,258	\$	18,793	13.8%
	d. \$25,001 - \$100,000	3		0.0%	\$ 172,325		917	0.5%								
	e. \$100,001 - \$1,000,000	1		0.0%	\$ 195,671	_		0.0%				Ļ				
	11 Total	187	96	51.3%	\$ 661,507	\$	173,097	26.2%	187	73	39.0%	\$	333,617	\$	100,314	30.1%

	Fiscal Year >>					2019			
District	Category	Cases with Restitution Orders	Cases Paid in Full	% Cases Paid in Full		estitution Assessed		Paid as of 7/30/2019	% Dollars Paid as of 7/30/19
	a. \$1,000 or less	48	16	33.3%	\$	20,324	\$	6,159	30.3%
	b. \$1,001 - \$5,000	27	6	22.2%		62,844	\$	14,147	22.5%
6	c. \$5,001 - \$25,000	12	1	8.3%		112,731	\$	8,327	7.4%
	d. \$25,001 - \$100,000	1		0.0%		80,863	\$	-	0.0%
	e. \$100,001 - \$1,000,000	1		0.0%	_	530,632	\$	225	0.0%
	6 Total	89	23	25.8%		807,394	\$	28,858	3.6%
	a. \$1,000 or less	114	39	34.2%		47,827	\$	16,016	33.5%
	b. \$1,001 - \$5,000	40	8	20.0%		88,861	\$	26,253	29.5%
7	c. \$5,001 - \$25,000	12		0.0%		139,929	\$	8,417	6.0%
'	d. \$25,001 - \$100,000	3		0.0%	\$	97,029	\$	-	0.0%
	e. \$100,001 - \$1,000,000								
	f. Over \$1,000,000	1		0.0%		2,959,200	\$	40,913	1.4%
	7 Total	170	47	27.6%	_	3,332,845	\$	91,598	2.7%
	a. \$1,000 or less	411	121	29.4%		169,263	\$	56,8 4 5	33.6%
	b. \$1,001 - \$5,000	188	25	13.3%		436,806	\$	76,134	17.4%
8	c. \$5,001 - \$25,000	66	6	9.1%		698,021	\$	91,568	13.1%
	d. \$25,001 - \$100,000	4		0.0%		142,337	\$	285	0.2%
	e. \$100,001 - \$1,000,000	7		0.0%	_	1,092,235	\$	-	0.0%
	8 Total	676	152	22.5%		2,538,663	\$	224,832	8.9%
	a. \$1,000 or less	61	22	36.1%		25,810	\$	9,763	37.8%
	b. \$1,001 - \$5,000	44	9	20.5%		103,246	\$	24,820	24.0%
9	c. \$5,001 - \$25,000	13	1	7.7%		180,384	\$	22,013	12.2%
	d. \$25,001 - \$100,000	2		0.0%	\$	102,140	\$	-	0.0%
	e. \$100,001 - \$1,000,000	400		24 -24		444 504			10.00/
	9 Total	120	32	26.7%		411,581	\$	56,595	13.8%
	a. \$1,000 or less	196	31	15.8%		83,337	\$	15,123	18.1%
1.0	b. \$1,001 - \$5,000	96	10	10.4%		212,522	\$	23,680	11.1%
10	c. \$5,001 - \$25,000	39	2	5.1%	_	378,551	\$	30,786	8.1%
	d. \$25,001 - \$100,000	2		0.0%		72,897	\$	7,726	10.6%
	e. \$100,001 - \$1,000,000	1	42	0.0%	_	200,000	\$	77 21 4	0.0%
	10 Total	334	43	12.9%		947,307	\$	77,314	8.2%
	a. \$1,000 or less	126	39	31.0%		40,124	\$	13,401	33.4%
1	b. \$1,001 - \$5,000	54 17	10	18.5%		137,626	\$	29,861	21.7%
11	c. \$5,001 - \$25,000	1/	2	11.8%	\$	159,994	\$	23,989	15.0%
	d. \$25,001 - \$100,000	1		0.0%	+	149,633	4		0.0%
	e. \$100,001 - \$1,000,000	100	F4				\$	67.254	
	11 Total	198	51	25.8%	\$	487,377	\$	67,251	13.8%

	Fiscal Year >>				2015								2016			
District	Category	Cases with Restitution Orders	Cases Paid in Full	% Cases Paid in Full	Restitution Assessed		Paid as of 7/30/2019	% Dollars Paid as of 7/30/19	Cases with Restitution Orders	Cases Paid in Full	% Cases Paid in Full		stitution Assessed		Paid as of 7/30/2019	% Dollars Paid as of 7/30/19
	a. \$1,000 or less	111	73	65.8%			22,979	65.0%	90	52	57.8%		31,264		18,777	60.1%
	b. \$1,001 - \$5,000	57	25	43.9%			66,584	51.8%	42	18	42.9%		88,708	\$	36,035	40.6%
12	c. \$5,001 - \$25,000	18	8	44.4%	\$ 172,353	\$	116,604	67.7%	11	4	36.4%		119,090	\$	53,646	45.0%
	d. \$25,001 - \$100,000	1		0.0%		\$	-	0.0%	4	1	25.0%	\$	193,710	\$	70,007	36.1%
	e. \$100,001 - \$1,000,000	2		0.0%	\$ 405,276	\$	80,822	19.9%								
	12 Total	189	106	56.1%	\$ 766,495	\$	286,989	37.4%	147	75	51.0%	\$	432,772	\$	178,465	41.2%
	a. \$1,000 or less	93	64	68.8%	\$ 28,752	\$	17,665	61.4%	95	65	68.4%	\$	33,305	\$	22,789	68.4%
	b. \$1,001 - \$5,000	42	21	50.0%	\$ 104,892	\$	57,578	54.9%	44	22	50.0%	\$	103,828	\$	53,749	51.8%
13	c. \$5,001 - \$25,000	23	8	34.8%	\$ 236,381	\$	101,244	42.8%	13	6	46.2%	\$	142,921	\$	57,064	39.9%
	d. \$25,001 - \$100,000	2		0.0%	\$ 61,400	\$	984	1.6%	3		0.0%	\$	98,873	\$	15,165	15.3%
	e. \$100,001 - \$1,000,000								1		0.0%	\$	146,615	\$	18,338	12.5%
	13 Total	160	93	58.1%	\$ 431,425	\$	177,472	41.1%	156	93	59.6%	\$	525,542	\$	167,104	31.8%
	a. \$1,000 or less	81	62	76.5%			22,450	83.8%	79	61	77.2%		26,854		20,577	76.6%
	b. \$1,001 - \$5,000	23	16	69.6%		\$	41,090	74.1%	26	20	76.9%		55,310	\$	46,426	83.9%
14	c. \$5,001 - \$25,000	10	5	50.0%	\$ 72,433	\$	51,229	70.7%	10	5	50.0%	\$	125,862	\$	89,469	71.1%
	d. \$25,001 - \$100,000	5	1	20.0%			55,893	29.0%	1		0.0%		38,065		1,716	4.5%
	e. \$100,001 - \$1,000,000	2		0.0%		\$	83,339	17.8%	2		0.0%		551,114		61,420	11.1%
	14 Total	121	84	69.4%	·	\$	254,002	31.1%	118	86	72.9%		797,205	\$	219,609	27.5%
	a. \$1,000 or less	69	48	69.6%		\$	13,488	74.0%	62	40	64.5%		14,207	\$	8,431	59.3%
	b. \$1,001 - \$5,000	15	6	40.0%	\$ 35,448	\$	22,845	64.4%	12	9	75.0%		26,789	\$	20,523	76.6%
15	c. \$5,001 - \$25,000	6	3	50.0%			28,755	59.5%	3	1	33.3%	\$	27,199	\$	8,636	31.8%
	d. \$25,001 - \$100,000	2		0.0%	\$ 100,372	\$	40,138	40.0%								
	e. \$100,001 - \$1,000,000								1		0.0%		223,325		11,392	5.1%
	15 Total	92	57	62.0%	•		105,225	52.0%	78	50	64.1%	_	291,520		48,982	16.8%
	a. \$1,000 or less	51	27	52.9%			6,595	48.4%	46	19	41.3%		10,876		4,691	43.1%
	b. \$1,001 - \$5,000	20	4	20.0%			14,175	32.4%	7	2	28.6%		16,186	\$	5,115	31.6%
16	c. \$5,001 - \$25,000	3		0.0%			2,264	6.3%	3	1	33.3%			\$	23,395	50.0%
	d. \$25,001 - \$100,000	3	1	33.3%	\$ 117,764	\$	66,014	56.1%	2		0.0%		/	\$	11,021	17.0%
	e. \$100,001 - \$1,000,000								1		0.0%		231,578	_	6,062	2.6%
	16 Total	77	32	41.6%	·	•	89,049	42.2%	59	22	37.3%		370,345		50,284	13.6%
	a. \$1,000 or less	552	370	67.0%			165,125	71.9%	619	368	59.5%		264,003	\$	166,770	63.2%
	b. \$1,001 - \$5,000	329	167	50.8%			408,835	55.6%	400	158	39.5%		943,943	\$	431,865	45.8%
17	c. \$5,001 - \$25,000	128	39	30.5%			511,947	38.4%	134	32	23.9%		1,387,194	\$	495,623	35.7%
''	d. \$25,001 - \$100,000	33	7	21.2%	, ,	\$	466,567	34.9%	25	4	16.0%		1,067,261	\$	300,821	28.2%
	e. \$100,001 - \$1,000,000	5	1	20.0%		\$	217,911	20.8%	5		0.0%	\$	884,604	\$	60,692	6.9%
	f. Over \$1,000,000	1		0.0%	' '	\$	94,150	7.5%								
	17 Total	1,048	584	55.7%	\$ 5,932,505	\$	1,864,534	31.4%	1,183	562	47.5%	\$	4,547,006	\$	1,455,771	32.0%

	Fiscal Year >>				2017							2018		
District	Category	Cases with Restitution Orders	Cases Paid in Full	% Cases Paid in Full	Restitution Assessed	Paid as of 7/30/2019	% Dollars Paid as of 7/30/19	Cases with Restitution Orders	Cases Paid in Full	% Cases Paid in Full	Rest	titution Assessed	Paid as of 7/30/2019	% Dollars Paid as of 7/30/19
	a. \$1,000 or less	58	30	51.7%		10,902	59.8%	75	32	42.7%		28,828	\$ 12,534	43.5%
	b. \$1,001 - \$5,000	42	12		\$ 95,715	\$ 33,285	34.8%	44	13	29.5%		90,051	\$ 36,155	40.1%
12	c. \$5,001 - \$25,000	12	2	16.7%	\$ 144,384	\$ 38,328	26.5%	14	2	14.3%	\$	164,553	\$ 36,490	22.2%
	d. \$25,001 - \$100,000	1		0.0%		1,000	3.5%	4	1	25.0%	\$	194,633	\$ 32,638	16.8%
	e. \$100,001 - \$1,000,000	1	1	100.0%	\$ 101,000	\$ 101,000	100.0%							
	12 Total	114	45	39.5%	\$ 387,806	\$ 184,514	47.6%	137	48	35.0%	\$	478,063	\$ 117,817	24.6%
	a. \$1,000 or less	93	62	66.7%		\$ 19,695	62.8%	63	22	34.9%		24,361	\$ 7,746	31.8%
	b. \$1,001 - \$5,000	41	13	31.7%		38,144	39.3%	40	12	30.0%		99,780	\$ 37,864	37.9%
13	c. \$5,001 - \$25,000	20	3	15.0%	\$ 227,069	46,193	20.3%	17	3	17.6%		177,061	\$ 48,265	27.3%
	d. \$25,001 - \$100,000	1	1		\$ 29,748	29,748	100.0%	5		0.0%		197,083	2,921	1.5%
	e. \$100,001 - \$1,000,000	3		0.0%	\$ 509,457	\$ 7,466	1.5%	1		0.0%	\$	547,216	\$ -	0.0%
	13 Total	158	79	50.0%	\$ 894,813	\$ 141,245	15.8%	126	37	29.4%	\$	1,045,501	\$ 96,796	9.3%
	a. \$1,000 or less	57	46	80.7%	\$ 20,936	\$ 17,641	84.3%	60	40	66.7%	\$	21,414	\$ 13,921	65.0%
	b. \$1,001 - \$5,000	23	6	26.1%	\$ 48,207	\$ 16,692	34.6%	27	16	59.3%	\$	56,297	\$ 32,800	58.3%
14	c. \$5,001 - \$25,000	8	2	25.0%	\$ 63,210	\$ 23,083	36.5%	9	3	33.3%	\$	81,281	\$ 32,418	39.9%
	d. \$25,001 - \$100,000	1		0.0%	\$ 42,978	\$ 317	0.7%	3		0.0%	\$	145,371	\$ 2,069	1.4%
	e. \$100,001 - \$1,000,000	1		0.0%	\$ 120,000	\$ 1,278	1.1%							
	14 Total	90	54	60.0%	\$ 295,331	\$ 59,011	20.0%	99	59	59.6%	\$	304,363	\$ 81,208	26.7%
	a. \$1,000 or less	62	39	62.9%	\$ 15,601	\$ 9,554	61.2%	48	16	33.3%	\$	14,191	\$ 5,030	35.4%
	b. \$1,001 - \$5,000	14	4	28.6%	\$ 27,271	\$ 12,019	44.1%	10	3	30.0%	\$	21,100	\$ 6,580	31.2%
15	c. \$5,001 - \$25,000	7		0.0%	\$ 81,216	\$ 4,567	5.6%	5		0.0%	\$	53,784	\$ 2,694	5.0%
	d. \$25,001 - \$100,000	2	2	100.0%	\$ 107,683	\$ 107,683	100.0%							
	e. \$100,001 - \$1,000,000							1	1	100.0%	\$	122,643	122,643	100.0%
	15 Total	85	45	52.9%	\$ 231,771	\$ 133,823	57.7%	64	20	31.3%	\$	211,718	\$ 136,948	64.7%
	a. \$1,000 or less	57	29	50.9%	\$ 17,196	\$ 8,943	52.0%	26	10	38.5%	\$	7,838	\$ 2,880	36.7%
	b. \$1,001 - \$5,000	14	2	14.3%	\$ 31,372	\$ 7,444	23.7%	10	1	10.0%	\$	28,879	\$ 4,729	16.4%
16	c. \$5,001 - \$25,000	4			\$ 38,185	\$ 2,708	7.1%	3		0.0%	\$	21,645	\$ 1,149	5.3%
	d. \$25,001 - \$100,000	4		0.0%	\$ 181,454	\$ 38,692	21.3%							
	e. \$100,001 - \$1,000,000							1		0.0%	\$	110,122	\$ -	0.0%
	16 Total	79	31	39.2%	\$ 268,208	\$ 57,787	21.5%	40	11	27.5%	\$	168,484	\$ 8,758	5.2%
	a. \$1,000 or less	683	335	49.0%		168,551	54.4%	651	283	43.5%		317,454	148,098	46.7%
	b. \$1,001 - \$5,000	401	148	36.9%	\$ 923,879	\$ 412,575	44.7%	407	88	21.6%	\$	985,071	\$ 283,937	28.8%
17	c. \$5,001 - \$25,000	168	33	19.6%	\$ 1,750,335	515,395	29.4%	198	23	11.6%		2,030,313	\$ 368,040	18.1%
1/	d. \$25,001 - \$100,000	32	4		\$ 1,432,401	248,733	17.4%	25	4	16.0%		1,105,854	\$ 251,362	22.7%
	e. \$100,001 - \$1,000,000	5		0.0%	\$ 1,096,658	\$ 647	0.1%	10	1	10.0%	\$	2,155,199	\$ 176,945	8.2%
	f. Over \$1,000,000													
	17 Total	1,289	520	40.3%	\$ 5,513,354	\$ 1,345,901	24.4%	1,291	399	30.9%	\$	6,593,891	\$ 1,228,382	18.6%

	Fiscal Year >>					2019		
District	Category	Cases with Restitution Orders	Cases Paid in Full	% Cases Paid in Full	Res	ititution Assessed	Paid as of 7/30/2019	% Dollars Paid as of 7/30/19
	a. \$1,000 or less	86	22	25.6%	\$	32,249	\$ 7,554	23.4%
	b. \$1,001 - \$5,000	35	3	8.6%	\$	79,641	\$ 8,379	10.5%
12	c. \$5,001 - \$25,000	14	1	7.1%		182,925	\$ 9,890	5.4%
	d. \$25,001 - \$100,000	4		0.0%	\$	241,425	\$ 360	0.1%
	e. \$100,001 - \$1,000,000							
	12 Total	139	26	18.7%	\$	536,239	\$ 26,184	4.9%
	a. \$1,000 or less	45	19	42.2%		16,226	\$ 6,771	41.7%
	b. \$1,001 - \$5,000	40	5	12.5%		98,376	\$ 17,524	17.8%
13	c. \$5,001 - \$25,000	20		0.0%		204,425	\$ 7,849	3.8%
	d. \$25,001 - \$100,000	6	1	16.7%	\$	251,973	\$ 26,426	10.5%
	e. \$100,001 - \$1,000,000							
	13 Total	111	25	22.5%	_	571,001	\$ 58,570	10.3%
	a. \$1,000 or less	61	25	41.0%		18,779	\$ 7,719	41.1%
	b. \$1,001 - \$5,000	26	4	15.4%		66,744	\$ 8,531	12.8%
14	c. \$5,001 - \$25,000	8	1	12.5%		74,568	\$ 17,987	24.1%
	d. \$25,001 - \$100,000	4		0.0%	\$	220,480	\$ -	0.0%
	e. \$100,001 - \$1,000,000							
	14 Total	99	30	30.3%	_	380,571	\$ 34,236	9.0%
	a. \$1,000 or less	54	7	13.0%		17,068	\$ 2,094	12.3%
	b. \$1,001 - \$5,000	10	1	10.0%		24,491	\$ 2,966	12.1%
15	c. \$5,001 - \$25,000	7		0.0%	\$	73,022	\$ 11,991	16.4%
	d. \$25,001 - \$100,000							
	e. \$100,001 - \$1,000,000							
	15 Total	71	8	11.3%	_	114,580	\$ 17,050	14.9%
	a. \$1,000 or less	36	7	19.4%		12,870	\$ 1,547	12.0%
	b. \$1,001 - \$5,000	15		0.0%		36,064	\$ 1,993	5.5%
16	c. \$5,001 - \$25,000	6		0.0%	\$	54,051	\$ 443	0.8%
	d. \$25,001 - \$100,000							
	e. \$100,001 - \$1,000,000	1		0.0%	_	643,873	\$ -	0.0%
	16 Total	58	7	12.1%		746,857	\$ 3,983	0.5%
	a. \$1,000 or less	559	129	23.1%		265,776	\$ 74,023	27.9%
	b. \$1,001 - \$5,000	348	37	10.6%		840,579	\$ 116,415	13.8%
17	c. \$5,001 - \$25,000	149	11	7.4%		1,461,467	\$ 175,815	12.0%
]	d. \$25,001 - \$100,000	20	1	5.0%	_	886,188	\$ 77,246	8.7%
	e. \$100,001 - \$1,000,000	7	1	14.3%	\$	2,535,415	\$ 131,535	5.2%
	f. Over \$1,000,000						 	
	17 Total	1,083	179	16.5%	\$	5,989,426	\$ 575,034	9.6%

	Fiscal Year >> 2015							2016								
District	Category	Cases with Restitution Orders	Cases Paid in Full	% Cases Paid in Full	Restitution Assessed		Paid as of 7/30/2019	% Dollars Paid as of 7/30/19	Cases with Restitution Orders	Cases Paid in Full	% Cases Paid in Full	Restitution A	Assessed		Paid as of 7/30/2019	% Dollars Paid as of 7/30/19
	a. \$1,000 or less	715	484	67.7%		\$	186,929	67.6%	680	436	64.1%		275,250		176,160	64.0%
	b. \$1,001 - \$5,000	450	221	49.1%		\$	557,940	53.8%	403	186	46.2%		960,974	\$	482,767	50.2%
18	c. \$5,001 - \$25,000	176	62	35.2%		\$	801,959	42.7%	149	52	34.9%		157,121	\$	585,608	40.2%
10	d. \$25,001 - \$100,000	44	12	27.3%			660,512	33.5%	34	6	17.6%		33,751	\$	418,287	27.3%
	e. \$100,001 - \$1,000,000	12		0.0%			250,699	5.6%	17		0.0%		.84,836		75,728	1.5%
	f. Over \$1,000,000	2		0.0%			6,451	0.1%	1		0.0%	· · · · · · · · · · · · · · · · · · ·	77,540		-	0.0%
	18 Total	1,399	779	55.7%		_	2,464,491	16.1%	1,284	680	53.0%		39,472		1,738,550	13.8%
	a. \$1,000 or less	302	187	61.9%		_	78,981	66.9%	271	166	61.3%		.05,958	\$	67,022	63.3%
	b. \$1,001 - \$5,000	158	82	51.9%			213,972	61.7%	152	64	42.1%		84,333	\$	192,528	50.1%
19	c. \$5,001 - \$25,000	73	22	30.1%			340,130	44.9%	75	24	32.0%		358,179	\$	342,536	39.9%
	d. \$25,001 - \$100,000	12	2	16.7%			127,765	24.9%	9	1	11.1%		93,945		69,106	17.5%
	e. \$100,001 - \$1,000,000	1	202	0.0%			17,944	14.4%	2		0.0%	•	67,334		615	0.1%
	19 Total	546	293	53.7%	. , ,		778,791	41.9%	509	255	50.1%		9,749		671,807	26.8%
	a. \$1,000 or less	324	209	64.5%	•		87,148	68.1%	367	235	64.0%		37,956	_	93,661	67.9%
	b. \$1,001 - \$5,000	177	86	48.6%			222,227	55.2%	165	74	44.8%		368,615		185,236	50.3%
20	c. \$5,001 - \$25,000	63	18	28.6%	•	_	263,934	39.6%	69	11	15.9%		37,498		157,510	24.7%
	d. \$25,001 - \$100,000	19	3	15.8%			228,807	23.6%	12 4		0.0%		90,037		59,413	10.1%
	e. \$100,001 - \$1,000,000 f. Over \$1,000,000	4		0.0%	\$ 941,664	\$	16,004	1.7%	4		0.0%	\$	47,342	≯	35,165	5.4%
	20 Total	587	316	53.8%	\$ 3,107,502	4	818,121	26.3%	617	320	51.9%	¢ 220	31,448	\$	530,986	22.3%
	a. \$1,000 or less	297	228	76.8%			80,406	75.8%	277	189	68.2%		103,727		78,281	75.5%
	b. \$1,000 or less	126	63	50.0%			176,239	59.9%	121	59	48.8%		49,620		127,161	50.9%
21	c. \$5,001 - \$25,000	42	13	31.0%			176,902	41.7%	49	13	26.5%		173,936	\$	170,853	36.0%
	d. \$25,001 - \$100,000	4	1	25.0%		_	79,962	47.2%	6	2	33.3%		293,789	\$	116,821	39.8%
	e. \$100,001 - \$1,000,000	1	_	0.0%			2,622	1.6%	2		0.0%		700,000		3,974	0.6%
	21 Total	470	305	64.9%		_	516,131	44.5%	455	263	57.8%	•	21,072	_	497,090	27.3%
	a. \$1,000 or less	58	31	53.4%			11,126	55.2%	51	33	64.7%		18,610		11,997	64.5%
	b. \$1,001 - \$5,000	30	13	43.3%			30,074	51.2%	28	11	39.3%	\$	62,914		28,088	44.6%
22	c. \$5,001 - \$25,000	9	3	33.3%	\$ 103,419	\$	56,183	54.3%	4		0.0%	\$	36,924	\$	23,335	63.2%
	d. \$25,001 - \$100,000								2		0.0%		89,773		3,260	3.6%
	e. \$100,001 - \$1,000,000	1		0.0%	· · · · · · · · · · · · · · · · · · ·		1,728	0.6%	1		0.0%		277,035		-	0.0%
	22 Total	98	47	48.0%		_	99,111	21.6%	86	44	51.2%	•	35,257	\$	66,680	13.7%
	a. \$1,000 or less	6,105	3,981	65.2%			1,5 4 7,430	67.4%	6,245	3,793	60.7%		365,228	\$	1,480,626	62.6%
de	b. \$1,001 - \$5,000	3,249	1,516	46.7%			3,919,338	52.4%	3,330	1,326	39.8%		91,323		3,574,084	45.9%
	c. \$5,001 - \$25,000	1,315	385	29.3%			5,149,561	37.7%	1,319	328	24.9%		169,977		4,571,889	33.9%
 tat	d. \$25,001 - \$100,000	278	46	16.5%			3,023,614	25.0%	227	31	13.7%		11,356		2,287,474	23.1%
	e. \$100,001 - \$1,000,000	79	3	3.8%			2,361,280	10.8%	76	4	5.3%		116,501		1,513,600	7.4%
	f. Over \$1,000,000	3		0.0%	\$ 6,906,399	\$	100,601	1.5%	5		0.0%	\$ 1/,2	15,146	\$	3,446	0.0%
	Grand Total	11,029	5,931	53.8%	\$ 64,317,667	\$	16,101,825	25.0%	11,202	5,482	48.9%	\$ 71,36	9,530	\$	13,431,119	18.8%

	Fiscal Year >> 2017							2018							
District	Category	Cases with Restitution Orders	Cases Paid in Full	% Cases Paid in Full	Restitution Assessed		Paid as of 7/30/2019	% Dollars Paid as of 7/30/19	Cases with Restitution Orders	Cases Paid in Full	% Cases Paid in Full	Restitution Assessed		Paid as of 7/30/2019	% Dollars Paid as of 7/30/19
	a. \$1,000 or less	667	427	64.0%		\$	190,608	66.6%	592	309	52.2%		\$	144,808	53.5%
	b. \$1,001 - \$5,000	386	163			\$	419,417	46.5%	360	102	28.3%		\$	287,542	34.7%
18	c. \$5,001 - \$25,000	170	45	26.5%	\$ 1,811,230	\$	597,820	33.0%	164	25	15.2%		\$	419,257	25.1%
10	d. \$25,001 - \$100,000	31	3	9.7%	\$ 1,393,949	\$	251,183	18.0%	32	3	9.4%		\$	178,876	14.8%
	e. \$100,001 - \$1,000,000	6	1	16.7%		\$	136,963	11.1%	8	1	12.5%	\$ 1,832,671	\$	233,778	12.8%
	f. Over \$1,000,000	2		0.0%	· · · · · · · · · · · · · · · · · · ·		958	0.0%							
	18 Total	1,262	639	50.6%		_	1,596,949	17.6%	1,156	440	38.1%			1,264,260	21.8%
	a. \$1,000 or less	281	160	56.9%	· · · · · · · · · · · · · · · · · · ·		66,285	58.2%	219	105	47.9%		_	40,749	48.4%
	b. \$1,001 - \$5,000	159	61	38.4%		\$	185,446	44.4%	129	37	28.7%		\$	114,703	35.0%
19	c. \$5,001 - \$25,000	59	16		\$ 613,853		177,720	29.0%	63	17	27.0%		\$	245,201	36.0%
	d. \$25,001 - \$100,000	14		0.0%			64,022	10.9%	10	2	20.0%			75,712	17.9%
	e. \$100,001 - \$1,000,000	4		0.0%	· · · · · · · · · · · · · · · · · · ·		8,041	0.8%	1		0.0%			119	0.0%
	19 Total	517	237	45.8%	<u> </u>	_	501,515	18.1%	422	161	38.2%		_	476,483	27.2%
	a. \$1,000 or less	300	184	61.3%		\$	82,598	66.9%	333	149	44.7%			66,316	49.3%
	b. \$1,001 - \$5,000	176	68	38.6%		\$	188,128	46.6%	213	64	30.0%		\$	167,253	33.1%
20	c. \$5,001 - \$25,000	67	15	22.4%		\$	170,903	26.5%	78	8	10.3%	•	\$	134,347	15.8%
	d. \$25,001 - \$100,000	11	2	18.2%		\$	130,980	21.5%	5	1	20.0%		\$	97,812	31.1%
	e. \$100,001 - \$1,000,000	4		0.0%	\$ 1,485,952	\$	199,612	13.4%	3		0.0%	\$ 395,092	\$	-	0.0%
	f. Over \$1,000,000														
	20 Total	558	269	48.2%			772,221	23.6%	632	222	35.1%			465,727	21.2%
	a. \$1,000 or less	296	181	61.1%			57,878	58.9%	314	161	51.3%			55,161	54.6%
	b. \$1,001 - \$5,000	126	43	34.1%			127,245	40.2%	133	41	30.8%		\$	114,272	36.2%
21	c. \$5,001 - \$25,000	37	7	18.9%	· · · · · · · · · · · · · · · · · · ·		113,715	29.7%	50	5	10.0%		\$	124,784	25.0%
	d. \$25,001 - \$100,000	9		0.0%			41,201	7.4%	5		0.0%		\$	20,610	9.5%
	e. \$100,001 - \$1,000,000	2	224	0.0%	· · · · · · · · · · · · · · · · · · ·	_	5,198	1.9%	1	207	0.0%			1,999	0.8%
	21 Total	470	231	49.1%			345,237	21.2%	503	207	41.2%			316,826	23.0%
	a. \$1,000 or less b. \$1,001 - \$5,000	43 42	23 24	53.5% 57.1%		\$	9,649 59,811	51.2% 63.0%	41 39	15 14	36.6% 35.9%		\$	9,597 29,129	52.8% 39.6%
	c. \$5,001 - \$5,000	12	3		· · · · · · · · · · · · · · · · · · ·	\$	47,948	41.3%	16	4	25.0%		\$	42,210	33.3%
	d. \$25,001 - \$25,000 d. \$25,001 - \$100,000	12	3	23.0%	β 110,141	₽	47,940	41.5%	4		0.0%			26,310	22.4%
	e. \$100,001 - \$1,000,000	1		0.0%	\$ 339,001	\$	_	0.0%	7		0.070	Φ 117,037	Į.	20,310	22.770
	22 Total	98	50	51.0%			117,408	20.6%	100	33	33.0%	\$ 336,257	\$	107,247	31.9%
	a. \$1,000 or less	5,729	3,146	54.9%			1,304,260	57.5%	5,406	2,468	45.7%			1,080,426	48.2%
<u>o</u>	b. \$1,000 or less b. \$1,001 - \$5,000	3,249	1,149	35.4%			3,138,950	40.9%	3,175	827	26.0%			2,367,080	31.7%
۸id	c. \$5,001 - \$25,000	1,350	292	21.6%	<u>, , , , , , , , , , , , , , , , , , , </u>		4,046,268	28.8%	1,443	178	12.3%		_	3,054,120	20.1%
	d. \$25,001 - \$100,000	257	34	13.2%			2,339,978	19.5%	244	26	10.7%			1,714,322	15.8%
Sta	e. \$100,001 - \$1,000,000	68	2	2.9%			788,072	4.3%	67	4	6.0%		\$	1,113,674	6.2%
	f. Over \$1,000,000	5	_	0.0%			68,433	0.9%	2		0.0%			1,310	0.0%
	Grand Total	10,658	4,623		\$ 61,977,818		11,685,962	18.9%		3,503		\$ 57,959,430		9,330,931	16.1%

	Fiscal Year >>	2019										
District	Category	Cases with Restitution Orders	Cases Paid in Full	% Cases Paid in Full	Restitution Assessed		Paid as of 7/30/2019		% Dollars Paid as of 7/30/19			
	a. \$1,000 or less	541	195	36.0%		252,456	\$	96,509	38.2%			
	b. \$1,001 - \$5,000	267	44	16.5%		617,836	\$	142,077	23.0%			
18	c. \$5,001 - \$25,000	141	7	5.0%		1,500,999	\$	154,805	10.3%			
10	d. \$25,001 - \$100,000	27	2	7.4%		1,085,754	\$	83,757	7.7%			
	e. \$100,001 - \$1,000,000	8	1	12.5%		2,751,187	\$	367,341	13.4%			
	f. Over \$1,000,000	3		0.0%		16,909,747	\$	1,315	0.0%			
	18 Total	987	249	25.2%		23,117,979	\$	845,804	3.7%			
	a. \$1,000 or less	204	59	28.9%		83,994	\$	25,418	30.3%			
	b. \$1,001 - \$5,000	145	13	9.0%		345,987	\$	58,353	16.9%			
19	c. \$5,001 - \$25,000	71	4	5.6%		842,016	\$	78,067	9.3%			
	d. \$25,001 - \$100,000	9		0.0%	\$	434,632	\$	1,445	0.3%			
	e. \$100,001 - \$1,000,000											
	19 Total	429	76	17.7%	\$	1,706,628	\$	163,283	9.6%			
	a. \$1,000 or less	315	90	28.6%		137,763	\$	41,636	30.2%			
	b. \$1,001 - \$5,000	174	28	16.1%		407,564	\$	82,067	20.1%			
20	c. \$5,001 - \$25,000	58	3	5.2%	\$	541,432	\$	43,299	8.0%			
20	d. \$25,001 - \$100,000	9		0.0%		455,043	\$	2,174	0.5%			
	e. \$100,001 - \$1,000,000	2		0.0%		448,559	\$	-	0.0%			
	f. Over \$1,000,000	1		0.0%	_	1,883,034	\$	-	0.0%			
	20 Total	559	121	21.6%	\$	3,873,395	\$	169,176	4.4%			
	a. \$1,000 or less	322	105	32.6%	_	112,815	\$	41,093	36.4%			
	b. \$1,001 - \$5,000	144	12	8.3%		334,793	\$	43,649	13.0%			
21	c. \$5,001 - \$25,000	54	3	5.6%		600,448	\$	70,990	11.8%			
	d. \$25,001 - \$100,000	4		0.0%		250,445	\$	15,022	6.0%			
	e. \$100,001 - \$1,000,000	1		0.0%	\$	249,286	\$	981	0.4%			
	21 Total	525	120	22.9%		1,547,786	\$	171,736	11.1%			
	a. \$1,000 or less	38	9	23.7%		14,141	\$	3,985	28.2%			
	b. \$1,001 - \$5,000	23	3	13.0%		53,526	\$	7,218	13.5%			
	c. \$5,001 - \$25,000	7	1	14.3%	_	57,253	\$	11,579	20.2%			
	d. \$25,001 - \$100,000	1		0.0%		54,560	\$	174	0.3%			
	e. \$100,001 - \$1,000,000	1		0.0%		260,780	\$		0.0%			
	22 Total	70	13	18.6%		440,261	\$	22,956	5.2%			
	a. \$1,000 or less	4,892	1,295	26.5%		2,087,508	\$	600,715	28.8%			
je je	b. \$1,001 - \$5,000	2,905	341	11.7%		6,851,369	\$	1,076,566	15.7%			
eWi	c. \$5,001 - \$25,000	1,249	73	5.8%		12,805,793	\$	1,274,275	10.0%			
Statewide	d. \$25,001 - \$100,000	202	10	5.0%		9,379,990	\$	712,941	7.6%			
Ŋ	e. \$100,001 - \$1,000,000	62	3	4.8%	\$	15,371,467	\$	853,791	5.6%			
	f. Over \$1,000,000	10		0.0%	\$	28,599,737	\$	42,939	0.2%			
	Grand Total	9,320	1,722	18.5%	\$	75,095,863	\$	4,561,227	6.1%			

Chart L:

Colorado Judicial Department Restitution Interest Collections

District	County / Loc			FY19		FY18			FY17		FY16
1	Gilpin (Central City)	\$	20,565	\$ 252,107	\$ 7,370	\$ 178,9	903	\$ 1,805	\$ 99,670	\$ 1,273	\$ 23,936
1	Jefferson (Golden)	\$	231,542	, , ,	\$ 171,534			\$ 97,865		\$ 22,663	,
2	Denver (District)	\$	218,412	\$ 248,145	\$ 136,072	\$ 144,3	387	\$ 119,332	\$ 127,242	\$ 32,424	\$ 33,657
	Denver (Juvenile) Huerfano (Walsenburg)	Ş	29,734 1,195	ć 0.013	\$ 8,315 \$ 1,786	<u>^</u>	101	\$ 7,910 \$ 458	ć 2.044	\$ 1,233 \$ 43	ć 200
3	Las Animas (Trinidad)	\$	8,619	\$ 9,813	\$ 2,016	\$ 3,8	101	\$ 1,583	\$ 2,041	\$ 245	\$ 288
4	El Paso (Colo. Springs)	\$	517,720	\$ 537,420	\$ 366,947	\$ 370,2	224	\$ 197,209	\$ 203,371	\$ 38,425	\$ 39,484
•	Teller (Cripple Creek)	\$	19,700		\$ 3,277		[\$ 6,162		\$ 1,059	
	Clear Creek (Georgetown)	\$	4,261	\$ 59,780	\$ 1,417	\$ 26,4	183	\$ 900	\$ 50,730	\$ 2,121	\$ 7,595
5	Eagle Eagle (Basalt)	\$	24,453 4,845		\$ 17,678 \$ 1,917		-	\$ 10,471 \$ 1,947		\$ 4,279 \$ 409	
ا د	Lake (Leadville)	\$	26,221		\$ 5,467		-	\$ 36,881		\$ 610	
	Summit (Breckenridge)	\$	-		\$ 5			\$ 531		\$ 176	
_	Archuleta (Pagosa Springs)	\$	3,411	\$ 18,836	\$ 5,852	\$ 30,8	360	\$ 9,448	\$ 24,269	\$ 111	\$ 5,044
6	La Plata (Durango)	\$	15,425		\$ 24,341		-	\$ 14,802		\$ 4,919	
	San Juan (Silverton) Delta	\$	16,517	ć 27.440	\$ 667 \$ 6,409	ć 24.6	74	\$ 19 \$ 7,644	ć 14.5C4	\$ 14 \$ 636	ć 4.00F
	Gunnison	Ś	1,251	\$ 37,148	\$ 4,969	\$ 31,0)/4 -	\$ 1,956	\$ 14,564	\$ 636 \$ 849	\$ 4,805
	Hinsdale (Lake City)	\$			\$ -		-	\$ -		\$ 99	
7	Montrose	\$	17,150		\$ 18,995			\$ 4,618		\$ 2,073	
	Montrose (Nucla)	\$	2,026		\$ 133		Ļ	\$ 29		\$ 309	
	Ouray	\$	151		\$ 506		ŀ	\$ 170		\$ 477	
	San Miguel (Telluride) Jackson (Walden)	\$	53 153	\$ 146,418	\$ 61 \$ 318	\$ 150,6	9/	\$ 147 \$ 100	\$ 101,166	\$ 362 \$ 33	\$ 21,693
8	Larimer (Ft. Collins)	\$	133,940	۶ 140,418	\$ 144,175	150,0	,o4	\$ 98,188	101,166	\$ 20,233	φ 21,093
	Larimer (Loveland)	\$	12,324		\$ 6,191			\$ 2,878		\$ 1,427	
	Garfield (Glenwood Springs)	\$	8,586	\$ 14,871	\$ 15,652	\$ 22,1	L 34	\$ 3,552	\$ 7,843	\$ 1,092	\$ 1,900
9	Garfield (Rifle)	\$	2,061		\$ 2,888		ŀ	\$ 2,800		\$ 186	
9	Pitkin (Aspen) Rio Blanco (Meeker)	Ş ¢	3,747 466		\$ 2,373 \$ 276		ŀ	\$ 825 \$ 666		\$ 368 \$ 69	
	Rio Blanco (Rangely)	Ś	12		\$ 944		ŀ	\$ -		\$ 185	
10	Pueblo	\$	47,178	\$ 47,178	\$ 28,211	\$ 28,	211	\$ 21,836	\$ 21,836	\$ 7,926	\$ 7,926
	Chaffee (Salida)	\$	21,562	\$ 47,589	\$ 9,893	\$ 32,2	216	\$ 9,796	\$ 27,947	\$ 587	\$ 4,208
11	Custer (Westcliffe)	\$	608	,	\$ 76	ĺ		\$ 342	,	\$ 24	
	Fremont (Canon City)	\$	21,556		\$ 14,236		ŀ	\$ 15,018		\$ 2,279	
	Park (Fairplay) Alamosa	\$	3,863 19,606	\$ 28,558	\$ 8,010 \$ 10,002	\$ 21,0	142	\$ 2,791 \$ 8,179	\$ 24,898	\$ 1,318 \$ 7,434	\$ 13,229
	Conejos	Ś	2,811	\$ 28,558	\$ 2,396	\$ 21,0	142	\$ 1,874	\$ 24,898	\$ 645	\$ 13,229
12	Costilla (San Luis)	\$	1,222		\$ 192		ľ	\$ 423		\$ 176	
12	Mineral (Creede)	\$	-		\$ 913			\$ 880		\$ -	
	Rio Grande (Del Norte)	\$	4,579		\$ 4,112		Ļ	\$ 12,464		\$ 4,712	
	Saguache Kit Carson (Burlington)	\$	340 1,118	ć 42.204	\$ 3,427 \$ 2,084	A 47.0	42	\$ 1,078 \$ 605	ć 10.440	\$ 262 \$ 586	ć 10.710
	Logan (Sterling)	Ş S	2,501	\$ 13,391	\$ 5,081	\$ 17,2	42	\$ 6,579	\$ 19,448	\$ 522	\$ 10,710
	Morgan (Ft. Morgan)	\$	4,073		\$ 7,998			\$ 9,538		\$ 9,257	
13	Phillips (Holyoke)	\$	3,496		\$ 473			\$ 1,274		\$ 18	
	Sedgwick (Julesburg)	\$	770		\$ 33		ŀ	\$ 257		\$ 142	
	Washington (Akron) Yuma (Wray)	\$	416 1,017		\$ 168 \$ 1,405		-	\$ 550 \$ 645		\$ 10 \$ 175	
	Grand (Hot Sulphur Springs)	\$	3,306	\$ 22,349	\$ 3,687	\$ 10,4	148	\$ 1,492	\$ 7,132	\$ 966	\$ 8,720
14	Moffat (Craig)	\$	8,050	22,343	\$ 3,081	10,-		\$ 2,006	7,132	\$ 439	9 0,720
	Routt (Steamboat)	\$	10,993		\$ 3,680			\$ 3,634		\$ 7,315	
	Baca (Springfield)	\$	2,430	\$ 19,871	\$ 3,013	\$ 10,0	99	\$ 191	\$ 4,878	\$ 32	\$ 1,211
15	Cheyenne (Cheyenne Wells) Kiowa (Eads)	\$	1,096		\$ -	1	ŀ	\$ 897 \$ 100		\$ 492	
	Prowers (Lamar)	\$	16,335		\$ 7,013	1	ŀ	\$ 3,690		\$ 682	
	Bent (Las Animas)	\$	370	\$ 35,658	\$ 350	\$ 11,0)11	\$ 3,885	\$ 6,549	\$ 14	\$ 484
16	Crowley (Ordway)	\$	1,210		\$ 156		[\$ 159		\$ 39	
	Otero (LaJunta)	\$	34,078	4	\$ 10,506		_	\$ 2,505	A	\$ 431	A:
17	Adams (Brighton) Broomfield County	¢	195,187 45,001	\$ 240,188	\$ 140,685 \$ 6,743	\$ 147,4	128	\$ 137,363 \$ 8,846	\$ 146,209	\$ 27,006 \$ 1,541	\$ 28,547
	Arapahoe	\$	279,272	\$ 397,237	\$ 188,432	\$ 268,7	704	\$ 8,846	\$ 281,489	\$ 1,541	\$ 68,624
18	Douglas (Castle Rock)	\$	104,634	- 331,231	\$ 74,288	200,		\$ 88,904	- 201,403	\$ 26,542	7 00,024
10	Elbert (Kiowa)	\$	12,198		\$ 5,140		[\$ 1,345		\$ 1,738	
	Lincoln (Hugo)	\$	1,132		\$ 845		_	\$ 1,168		\$ 456	
19	Weld (Greeley)	\$	138,208	\$ 138,208	\$ 147,620	\$ 147,6	_	\$ 92,960	\$ 92,960	\$ 15,553	\$ 15,553
20	Boulder (Longmont)	\$	66,007	\$ 74,692	\$ 65,335	\$ 75,4	166	\$ 41,128	\$ 46,411	\$ 16,842	\$ 19,206
21	Boulder (Longmont) Mesa (Grand Junction)	\$	8,685 113,603	\$ 113,603	\$ 10,131 \$ 69,623	\$ 69,6	22	\$ 5,283 \$ 46,546	\$ 46,546	\$ 2,364 \$ 6,397	\$ 6,397
	Dolores (Dove Creek)	Ś	152	\$ 9,831	\$ 69,623	\$ 69,6		\$ 40,340	\$ 46,546	\$ -	\$ 1,454
22	Montezuma (Cortez)	\$	9,679	- 5,031	\$ 11,695	, II).		\$ 4,239	7,273	\$ 1,454	- 1,454
Stata	vide Totals			¢ 2.512.004		\$ 1,809,62	,		\$ 1,361,474		\$ 324,671
วเสโย	viue rotals			\$ 2,512,891		3 T.XU9.62			\$ 1,361,474		3/4h/1



Chief Probation Officers

<u>FIRST</u> <u>JUDICIAL DISTRICT</u>

Leslie Schaefer Jeff Carpenter, Deputy

SECOND JUDICIAL DISTRICT ADULT

Cary Heck Cheryl Frenette, Deputy

SECOND JUDICIAL DISTRICT JUVENILE

Shawn Cohn

THIRD JUDICIAL DISTRICT

Martin Malouff

<u>FOURTH</u> <u>JUDICIAL DISTRICT</u>

Ellen Walker Ryan Mills, Deputy

<u>FIFTH</u> <u>JUDICIAL DISTRICT</u>

Wendy Slavin

SIXTH JUDICIAL DISTRICT

Thomas Harms

SEVENTH JUDICIAL DISTRICT

Rob Omer

EIGHTH JUDICIAL DISTRICT

Chris Gastelle Greg Otte, Deputy

<u>NINTH</u> JUDICIAL DISTRICT

Joe Gerber

<u>TENTH</u> <u>JUDICIAL DISTRICT</u>

David Simental

<u>ELEVENTH</u> <u>JUDICIAL DISTRICT</u>

Michael O'Rourke

TWELFTH JUDICIAL DISTRICT

Bill Gurule

THIRTEENTH IUDICIAL DISTRICT

John Draxler

FOURTEENTH JUDICIAL DISTRICT

Timothy Griffith

<u>FIFTEENTH</u> <u>JUDICIAL DISTRICT</u>

Byron Hall

SIXTEENTH JUDICIAL DISTRICT

Tobin Wright

SEVENTEENTH JUDICIAL DISTRICT

Jenifer Morgen Jeanette Hensel, Deputy

EIGHTEENTH JUDICIAL DISTRICT

Doug Gray Shelly Sack, Deputy

NINETEENTH JUDICIAL DISTRICT

Jerry Green
Cory Flummerfelt, Deputy

TWENTIETH JUDICIAL DISTRICT

Anjali Nandi Joseph Creel, Deputy

TWENTY-FIRST JUDICIAL DISTRICT

Linda Robinson

TWENTY-SECOND JUDICIAL DISTRICT

Sonia Buffington

<u>Updated as of 8/23/19</u>

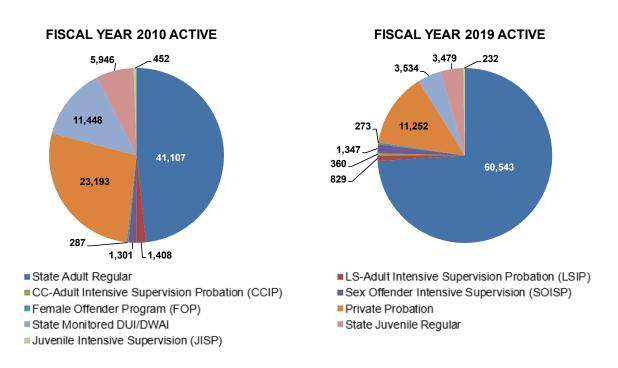
COLORADO PROBATION

Colorado Probation is committed to Public Safety, Victim and Community Reparation through Offender Accountability, Skill and Competency Development and Services to the Communities of Colorado.

Serving under the Colorado Judicial Department, Colorado Probation comprises 23 probation departments and the Division of Probation Services (DPS). The probation departments, located throughout the state, interface directly with probationers to provide rehabilitation, skill development, and enhance public safety for all residents of Colorado. The Division of Probation Services provides support and administrative services to the local probation departments.

The report that follows presents detailed and summary information pertaining to the many programs Colorado Probation employs to effectively supervise its clients. These programs support evidence-based practices and tailored supervision strategies to best serve both individuals on supervision and our local communities. Programs used by Colorado Probation include the following: Adult Regular State Probation; Juvenile Regular Probation, Intensive Supervision Probation (LSIP); Intensive Supervision Probation (CCIP); Juvenile Intensive Supervision Probation (JISP); Female Offender Program (FOP); Sex Offender Intensive Supervision Probation (SOISP); Private Probation; and State Monitored DUI/DWAI (ADDS). Probation also provides victim services to those impacted by crime. The number of clients served under each of the programs is presented in Chart 5 below, which captures the current number of probationers in each program along with an historical perspective to illustrate how the probation population has shifted over time.

Chart 5: Probation Active Population on June 30th Proportion of Probationers by Program Type- Ten Year Comparison



As illustrated in Chart 5, the probation population has evolved considerably over the last ten years. Not only has the number of clients increased, but the placement of clients in programs has evolved. The sections following contain additional information on each of these programs.

Table 40:

Grand Totals - Probation

Adult Regular, Private, Juvenile Regular, Intensive Programs, Monitoring and Investigations

Fiscal Year 2018 and Fiscal Year 2019

	_	tions/DUI ations	New C	Clients	Clos	ures	Active as (Supervision	of June 30 /Monitoring)
	FY 2018	FY 2019	FY 2018	FY 2019	FY 2018	FY 2019	FY 2018	FY 2019
State Adult Regular	15,531	15,946	42,119	41,608	31,803	32,671	59,437	60,543
LS-Adult Intensive Supervision Probation (LSIP) ¹			512	754	633	447	553	829
CC-Adult Intensive Supervison Probation(CCIP) ²				418		64		360
Sex Offender Intensive Supervision (SOISP)			419	345	326	320	1,412	1,347
Female Offender Program (FOP)			312	212	274	249	348	273
Private Probation ³			5,064	5,895	8,227	6,486	11,685	11,252
State Monitored/DUI/DWAI	18,094	17,542	2,147	2,009	1,887	1,821	3,559	3,534
Grand Total Adult Population	33,625	33,488	50,573	51,241	43,150	42,058	76,994	78,138

	Investi	gations	New C	Clients	Clos	ures	Active as ((Super	of June 30 vision)
	FY 2017	FY 2019	FY 2018	FY 2019	FY 2018	FY 2019	FY 2018	FY 2019
State Juvenile Regular	1,063	984	2,741	2,458	2,346	2,046	3,311	3,152
Juvenile Intensive Supervision (JISP)			136	162	152	137	183	232
Grand Total Juvenile Population	1,063	984	2,877	2,620	2,498	2,183	3,494	3,384

		tions/DUI ations	New C	Clients	Clos	ures	Active as (Supervision	of June 30 n/Monitoring)
	FY 2018	FY 2019	FY 2018	FY 2019	FY 2018	FY 2019	FY 2018	FY 2019
Grand Total Adult and Juvenile Population	34,688	34,472	53,450	53,861	45,648	44,241	80,488	81,522

¹LS-Adult Intensive Supervision Probation (LSIP): The AISP program was modified and renamed in 2013, following the passage of HB13-250. LSIP targets the higher risk/lower needs (absence of substance dependence and mental health issues) probationers. The program is designed to address specific criminogenic needs with intensive interventions.

²CC-Adult Intensive Supervision Probation (CCIP): The CCIP program was developed in FY 2019, with full implementation anticipated in FY 2020. Districts are beginning to enroll probationers, as they receive training in the new program. CCIP targets the higher risk/higher needs (significant disruptions due to substance abuse, mental health issues, and stability factors) probationers. The program is designed to address specific criminogenic needs with a variety of interventions.

³Colorado Private Probation: In FY 2018 the private probation section of the annual report was adjusted to combine non-DUI/DWAI private probation numbers with DUI/DWAI private probation numbers. Previous annual reports have displayed these numbers separately.

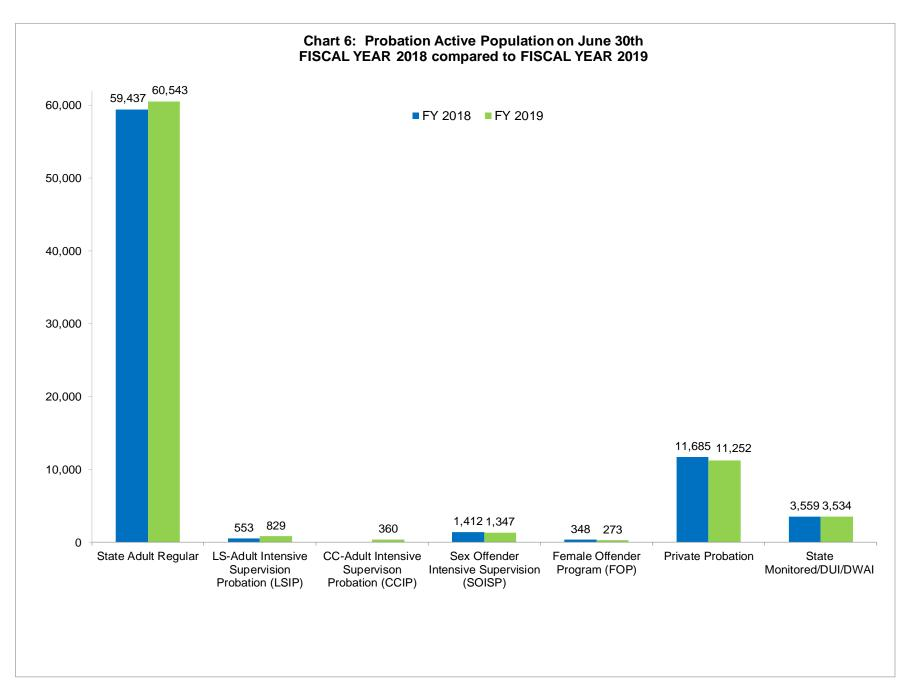


Table 41: Colorado Adult Probation State Regular and Private Combined Successful/Unsuccessful Terminations Fiscal Year 2019

	suc	CESSFUL TE	ERMINATION	IS¹			UNSUCC	ESSFUL .	TERMINATI	ONS ³						
TYPE:		Succes	ssful			Revok	ed			Abscor	nded			Total Termi	nations⁴	
	State	Private ²	тот	AL	State	Private ²	тот	AL	State	Private ²	TO	ΓAL	State	Private ²	TO 1	ΓAL
DISTRICT	Number	Number	Number	%	Number	Number	Number	%	Number	Number	Number	%	Number	Number	Number	%
1	1,959	822	2,781	61%	1,175	121	1,296	28%	404	112	516	11%	3,538	1,055	4,593	100%
2	1,623	0	1,623	53%	864	0	864	28%	593	0	593	19%	3,080	0	3,080	100%
3	117	0	117	68%	27	0	27	16%	27	0	27	16%	171	0	171	100%
4	1,234	721	1,955	60%	597	81	678	21%	532	76	608	19%	2,363	878	3,241	100%
5	515	135	650	78%	89	0	89	11%	89	4	93	11%	693	139	832	100%
6	370	0	370	73%	88	0	88	17%	50	0	50	10%	508	0	508	100%
7	376	0	376	77%	65	0	65	13%	47	0	47	10%	488	0	488	100%
8	1,461	497	1,958	72%	338	42	380	14%	347	27	374	14%	2,146	566	2,712	100%
9	301	0	301	72%	54	0	54	13%	61	0	61	15%	416	0	416	100%
10	599	240	839	61%	309	19	328	24%	183	30	213	15%	1,091	289	1,380	100%
11	423	105	528	72%	111	2	113	15%	89	3	92	13%	623	110	733	100%
12	355	0	355	66%	111	0	111	21%	71	0	71	13%	537	0	537	100%
13	567	0	567	72%	115	0	115	15%	102	0	102	13%	784	0	784	100%
14	263	0	263	72%	56	0	56	15%	46	0	46	13%	365	0	365	100%
15	102	0	102	70%	31	0	31	21%	12	0	12	8%	145	0	145	100%
16	88	0	88	56%	62	0	62	39%	7	0	7	4%	157	0	157	100%
17	2,529	473	3,002	65%	1,038	28	1,066	23%	571	14	585	13%	4,138	515	4,653	100%
18	2,289	1,520	3,809	70%	852	98	950	18%	578	82	660	12%	3,719	1,700	5,419	100%
19	1,034	294	1,328	67%	392	29	421	21%	201	32	233	12%	1,627	355	1,982	100%
20	703	703	1,406	70%	289	74	363	18%	183	55	238	12%	1,175	832	2,007	100%
21	585	1	586	60%	215	0	215	22%	176	1	177	18%	976	2	978	100%
22	182	0	182	58%	76	0	76	24%	57	0	57	18%	315	0	315	100%
STATE	17,675	5,511	23,186	65%	6,954	494	7,448	21%	4,426	436	4,862	14%	29,055	6,441	35,496	100%

¹Successful Terminations: This number includes the state successful terminations and private successful terminations.

²Colorado Private Probation: In FY2018 the private probation section of the annual report was adjusted to combine non-DUI/DWAI private probation numbers with DUI/DWAI private probation numbers. Previous annual reports displayed these numbers separately.

³Unsuccessful Terminations: This column includes those probationers who were revoked or absconded. A revocation is defined as a termination from probation supervision for a technical violation, new misdemeanor, or new felony. A revocation to Community Corrections is NOT included in this section. These offenders are not included on this table as they are still under the supervision and jurisdiction of probation. Absconded refers to probationers who become fugitives and are no longer compliant with probation supervision.

⁴Total Terminations: This table includes: successful terminations, revocations and absconders from probation supervision. Additional types of probation closures are included in Table 50 and Table 62.



Adult Regular Probation

The Colorado Judicial Department administers adult probation in 22 judicial districts. There are over 70 separate probation locations throughout the state providing services to the courts, victims and probation clients. The Division of Probation Services publishes standards for probation supervision. Within the limits of statute and state standards, each district is free to develop and structure programs that address the needs of the local court and the community. In all districts, probationers are assessed for risk and need factors. Based on these assessments, probationers are supervised accordingly and referred for treatment and other relevant services during their period of supervision.

In FY 2019, there were 41,608 adults sentenced to probation and on June 30, 2019 there were 60,543 adult probationers on regular supervision. In FY 2019, 61% of adults completed regular state probation successfully.

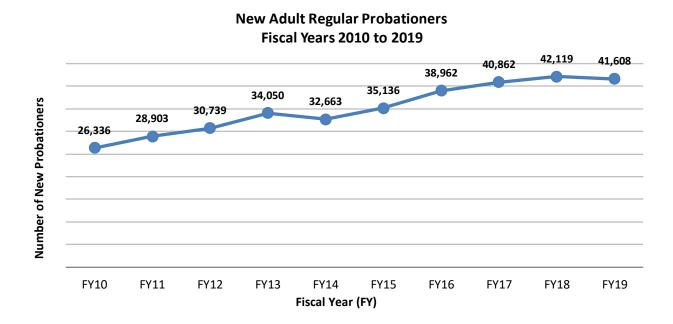


Chart 7: New Adult Probationers by Gender Ten Year Comparison

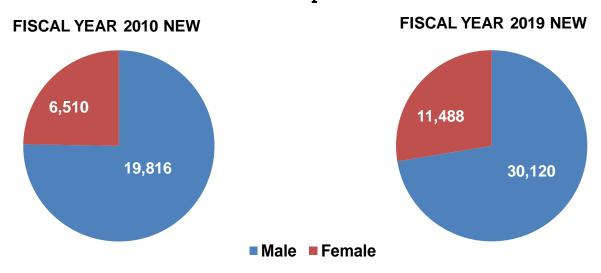
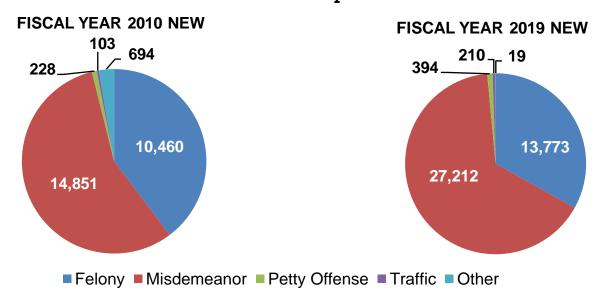
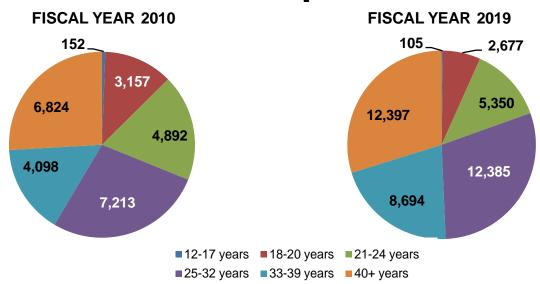


Chart 8: New Adult Probationers by Offense Type
Ten Year Comparison



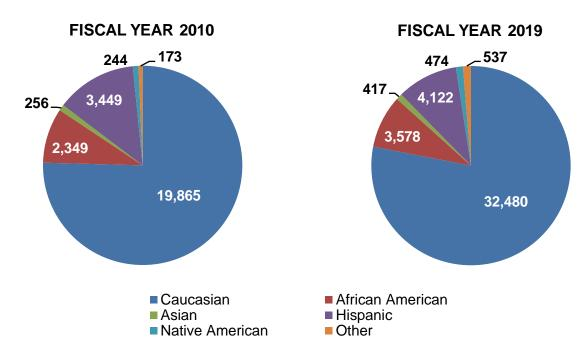
Other: Offenses coded without a law class. Programming enhancements completed in FY 2016 have increased the ability to capture offense class types which significantly reduced the number of cases in the "other" category.

Chart 9: New Adult Probationers by Age
Ten Year Comparison



12-17 years: DUI/DWAI and underage consumption convictions for probationers under the age of 18 are captured as "adult offenses."

Chart 10: New Adult Probationers by Ethnicity
Ten Year Comparison



Ethnicity: These data are entered by court staff from information provided in the summons, affidavit, arrest report, or complaint filed by the district attorney.

Table 42:
Colorado State Adult Regular Probation
Investigations
Fiscal Year 2019

TYPE:	Sex Off		Pre-Sen Investig		DUI/D' Evaluat		Updated Senter Investiga	nce	Intake Eva	lluations	Intersi Investigat Colora	ions to	Adminis Investiç (addition	gations	TOT INVESTIG	
DISTRICT	Number	%	Number	%	Number	%	Number	%	Number	%	Number	%	Number	%	Number	%
1	184	5%	1,314	34%	2,037	52%	54	1%	0	0%	64	2%	243	6%	3,896	100%
2	133	7%	1,037	53%	87	4%	7	0%	319	16%	122	6%	252	13%	1,957	100%
3	1	0%	117	50%	75	32%	0	0%	0	0%	0	0%	40	17%	233	100%
4	171	4%	977	23%	2,430	56%	6	0%	0	0%	165	4%	574	13%	4,323	100%
5	20	2%	151	14%	790	72%	23	2%	19	2%	1	0%	90	8%	1,094	100%
6	8	1%	405	45%	411	46%	0	0%	0	0%	13	1%	58	6%	895	100%
7	14	2%	168	18%	479	52%	38	4%	44	5%	6	1%	181	19%	930	100%
8	87	3%	793	23%	1,706	49%	103	3%	72	2%	71	2%	619	18%	3,451	100%
9	20	3%	138	18%	491	63%	26	3%	13	2%	15	2%	75	10%	778	100%
10	38	4%	300	30%	442	45%	12	1%	44	4%	2	0%	147	15%	985	100%
11	16	3%	97	16%	398	64%	5	1%	16	3%	15	2%	74	12%	621	100%
12	14	2%	177	25%	232	33%	0	0%	228	32%	8	1%	47	7%	706	100%
13	25	4%	245	39%	240	38%	25	4%	0	0%	9	1%	86	14%	630	100%
14	2	0%	71	16%	344	75%	4	1%	0	0%	8	2%	27	6%	456	100%
15	5	3%	60	42%	69	48%	0	0%	0	0%	1	1%	9	6%	144	100%
16	8	2%	210	54%	95	25%	12	3%	15	4%	7	2%	39	10%	386	100%
17	130	4%	970	27%	2,213	62%	3	0%	0	0%	44	1%	203	6%	3,563	100%
18	151	5%	447	14%	2,247	73%	1	0%	0	0%	153	5%	92	3%	3,091	100%
19	78	3%	738	33%	1,096	49%	5	0%	0	0%	82	4%	260	12%	2,259	100%
20	57	4%	192	15%	874	69%	4	0%	0	0%	16	1%	131	10%	1,274	100%
21	45	3%	390	27%	642	44%	30	2%	0	0%	41	3%	307	21%	1,455	100%
22	9	2%	164	45%	144	40%	0	0%	12	3%	6	2%	26	7%	361	100%
STATE	1,216	4%	9,161	27%	17,542	52%	358	1%	782	2%	849	3%	3,580	11%	33,488	100%
Denver County ²	0	0%	0	0%	1,428	100%	0	0%	0	0%	0	0%	0	0%	1,428	100%
STATE TOTAL (with Denver County)	1,216	3%	9,161	26%	18,970	54%	358	1%	782	2%	849	2%	3,580	10%	34,916	100%

¹DUI/DWAI Evaluations: In previous annual reports this data was reported in Table 94. As of FY 2008 this information is now included in this table.

²Denver County: Colorado Judicial contracts with the Denver County Court for alcohol evaluations. Denver County Court is not part of the State Court data system, therefore this data is reported by Denver County for inclusion in this table.

Table 43:
Colorado State Adult Regular Probation
New Clients by Offense Type
Fiscal Year 2019

TYPE:	Felor		Misdeme		Petty Offe		Traffi	С	Other (or coded wir law cla	thout a	TOTAL CLIE	NTS
DISTRICT	Number	%	Number	%	Number	%	Number	%	Number	%	Number	%
1	1,388	29%	3,289	69%	67	1%	7	0%	0	0%	4,751	100%
2	2,136	54%	1,854	46%	0	0%	1	0%	0	0%	3,991	100%
3	92	34%	182	66%	0	0%	0	0%	0	0%	274	100%
4	2,193	55%	1,805	45%	6	0%	6	0%	3	0%	4,013	100%
5	293	30%	670	68%	21	2%	4	0%	0	0%	988	100%
6	203	31%	437	67%	2	0%	9	1%	0	0%	651	100%
7	221	28%	545	70%	12	2%	5	1%	0	0%	783	100%
8	1,104	29%	2,584	68%	55	1%	40	1%	2	0%	3,785	100%
9	218	32%	442	65%	13	2%	5	1%	0	0%	678	100%
10	433	26%	1,237	73%	4	0%	9	1%	0	0%	1,683	100%
11	170	18%	768	80%	13	1%	5	1%	0	0%	956	100%
12	169	25%	486	72%	11	2%	10	1%	0	0%	676	100%
13	201	23%	632	71%	43	5%	14	2%	0	0%	890	100%
14	122	26%	350	74%	4	1%	0	0%	0	0%	476	100%
15	66	33%	131	66%	3	2%	0	0%	0	0%	200	100%
16	113	36%	183	59%	7	2%	7	2%	0	0%	310	100%
17	1,315	25%	3,814	73%	44	1%	19	0%	5	0%	5,197	100%
18	1,552	31%	3,443	68%	44	1%	29	1%	6	0%	5,074	100%
19	819	29%	1,958	70%	12	0%	19	1%	1	0%	2,809	100%
20	466	26%	1,310	72%	25	1%	17	1%	2	0%	1,820	100%
21	414	33%	814	66%	6	0%	4	0%	0	0%	1,238	100%
22	85	23%	278	76%	2	1%	0	0%	0	0%	365	100%
STATE	13,773	33%	27,212	65%	394	1%	210	1%	19	0%	41,608	100%

¹Other (offense coded without a law class): Programming enhancements completed in FY 2016 have increased the ability to capture offense class types which significantly reduced the number of cases in the "other" category.

Table 44:
Colorado State Adult Regular Probation
New Clients by Court of Origin
Fiscal Year 2019

					Interstate Tr	ransfors to		
TYPE:	District	t Court	County	Court	Color		TOTAL NEV	V CLIENTS
DISTRICT	Number	%	Number	%	Number	%	Number	%
1	2,595	55%	2,115	45%	41	1%	4,751	100%
2	3,885	97%	26	1%	80	2%	3,991	100%
3	169	62%	101	37%	4	1%	274	100%
4	2,642	66%	1,298	32%	73	2%	4,013	100%
5	489	49%	494	50%	5	1%	988	100%
6	306	47%	336	52%	9	1%	651	100%
7	393	50%	379	48%	11	1%	783	100%
8	1,410	37%	2,330	62%	45	1%	3,785	100%
9	319	47%	347	51%	12	2%	678	100%
10	970	58%	690	41%	23	1%	1,683	100%
11	395	41%	547	57%	14	1%	956	100%
12	323	48%	346	51%	7	1%	676	100%
13	393	44%	486	55%	11	1%	890	100%
14	228	48%	237	50%	11	2%	476	100%
15	101	51%	94	47%	5	3%	200	100%
16	181	58%	118	38%	11	4%	310	100%
17	2,608	50%	2,507	48%	82	2%	5,197	100%
18	2,615	52%	2,414	48%	45	1%	5,074	100%
19	1,332	47%	1,426	51%	51	2%	2,809	100%
20	999	55%	786	43%	35	2%	1,820	100%
21	736	59%	469	38%	33	3%	1,238	100%
22	174	48%	181	50%	10	3%	365	100%
STATE	23,263	56%	17,727	43%	618	1%	41,608	100%

Table 45:
Colorado State Adult Regular Probation
New Clients by Supervision Type
Fiscal Year 2019

TYPE:	Proba	ation	Proba Revoke Re-sent	d and	Inters Transfe Color	ers to	Cour Supervis Other C Probation	ion from olorado	Direct Se Comm Correc	unity	Defei Judgme Sente	nt and	Diversion Supervis Proba	sed by	TOTAL CLIE	
DISTRICT	Number	%	Number	%	Number	%	Number	%	Number	%	Number	%	Number	%	Number	%
1	3,923	83%	94	2%	40	1%	328	7%	207	4%	150	3%	9	0%	4,751	100%
2	2,984	75%	171	4%	80	2%	199	5%	263	7%	294	7%	0	0%	3,991	100%
3	120	44%	1	0%	4	1%	41	15%	0	0%	108	39%	0	0%	274	100%
4	2,728	68%	99	2%	73	2%	365	9%	114	3%	634	16%	0	0%	4,013	100%
5	624	63%	19	2%	5	1%	124	13%	24	2%	192	19%	0	0%	988	100%
6	441	68%	7	1%	9	1%	54	8%	14	2%	126	19%	0	0%	651	100%
7	416	53%	5	1%	11	1%	143	18%	27	3%	181	23%	0	0%	783	100%
8	2,631	70%	81	2%	45	1%	202	5%	156	4%	670	18%	0	0%	3,785	100%
9	459	68%	4	1%	12	2%	107	16%	7	1%	89	13%	0	0%	678	100%
10	1,090	65%	40	2%	23	1%	196	12%	38	2%	296	18%	0	0%	1,683	100%
11	605	63%	21	2%	15	2%	91	10%	2	0%	222	23%	0	0%	956	100%
12	394	58%	13	2%	7	1%	73	11%	34	5%	155	23%	0	0%	676	100%
13	549	62%	18	2%	11	1%	97	11%	19	2%	196	22%	0	0%	890	100%
14	287	60%	0	0%	11	2%	79	17%	13	3%	86	18%	0	0%	476	100%
15	103	52%	1	1%	5	3%	31	16%	22	11%	38	19%	0	0%	200	100%
16	175	56%	0	0%	11	4%	69	22%	13	4%	42	14%	0	0%	310	100%
17	3,686	71%	134	3%	83	2%	555	11%	262	5%	477	9%	0	0%	5,197	100%
18	3,467	68%	95	2%	45	1%	446	9%	146	3%	875	17%	0	0%	5,074	100%
19	2,011	72%	32	1%	51	2%	389	14%	115	4%	211	8%	0	0%	2,809	100%
20	1,261	69%	29	2%	35	2%	165	9%	29	2%	301	17%	0	0%	1,820	100%
21	940	76%	28	2%	33	3%	158	13%	67	5%	12	1%	0	0%	1,238	100%
22	204	56%	8	2%	10	3%	37	10%	13	4%	93	25%	0	0%	365	100%
STATE	29,098	70%	900	2%	619	1%	3,949	9%	1,585	4%	5,448	13%	9	0%	41,608	100%

¹Diversion to be Supervised by Probation: Cases sentenced to probation that are supervised as part of a deferred prosecution agreement

Table 46:
Colorado State Adult Regular Probation
New Clients by Gender
Fiscal Year 2019

TYPE:	Fem	ale	Ма	le	Unkno	own	TOTAL NEV	V CLIENTS
DISTRICT	Number	%	Number	%	Number	%	Number	%
1	1,372	29%	3,375	71%	4	0%	4,751	100%
2	1,065	27%	2,924	73%	2	0%	3,991	100%
3	92	34%	181	66%	1	0%	274	100%
4	1,117	28%	2,893	72%	3	0%	4,013	100%
5	232	23%	755	76%	1	0%	988	100%
6	189	29%	459	71%	3	0%	651	100%
7	233	30%	549	70%	1	0%	783	100%
8	1,106	29%	2,678	71%	1	0%	3,785	100%
9	151	22%	527	78%	0	0%	678	100%
10	552	33%	1,130	67%	1	0%	1,683	100%
11	258	27%	698	73%	0	0%	956	100%
12	183	27%	493	73%	0	0%	676	100%
13	262	29%	627	70%	1	0%	890	100%
14	128	27%	348	73%	0	0%	476	100%
15	49	25%	150	75%	1	1%	200	100%
16	91	29%	217	70%	2	1%	310	100%
17	1,350	26%	3,842	74%	5	0%	5,197	100%
18	1,435	28%	3,638	72%	1	0%	5,074	100%
19	719	26%	2,089	74%	1	0%	2,809	100%
20	466	26%	1,353	74%	1	0%	1,820	100%
21	330	27%	908	73%	0	0%	1,238	100%
22	108	30%	257	70%	0	0%	365	100%
STATE	11,488	28%	30,091	72%	29	0%	41,608	100%

Table 47:
Colorado State Adult Regular Probation
New Clients by Age
Fiscal Year 2019

TYPE:	12-17 Y	ears*	18-20 Y	ears'	21-24 Y	ears'	25-32	Years	33-39 \	/ears	40 and	above	Unkn	own	TOTAL CLIE	
DISTRICT	Number	%	Number	%	Number	%	Number	%	Number	%	Number	%	Number	%	Number	%
1	9	0%	217	5%	543	11%	1,499	32%	982	21%	1,501	32%	0	0%	4,751	100%
2	0	0%	222	6%	474	12%	1,184	30%	919	23%	1,192	30%	0	0%	3,991	100%
3	0	0%	13	5%	33	12%	86	31%	52	19%	90	33%	0	0%	274	100%
4	3	0%	250	6%	524	13%	1,222	30%	857	21%	1,157	29%	0	0%	4,013	100%
5	9	1%	43	4%	106	11%	345	35%	193	20%	292	30%	0	0%	988	100%
6	0	0%	24	4%	81	12%	199	31%	159	24%	188	29%	0	0%	651	100%
7	0	0%	54	7%	90	11%	232	30%	164	21%	243	31%	0	0%	783	100%
8	17	0%	330	9%	661	17%	1,044	28%	704	19%	1,029	27%	0	0%	3,785	100%
9	0	0%	23	3%	87	13%	190	28%	152	22%	226	33%	0	0%	678	100%
10	2	0%	86	5%	202	12%	494	29%	387	23%	512	30%	0	0%	1,683	100%
11	4	0%	43	4%	81	8%	286	30%	195	20%	347	36%	0	0%	956	100%
12	0	0%	36	5%	90	13%	205	30%	136	20%	209	31%	0	0%	676	100%
13	19	2%	85	10%	120	13%	244	27%	167	19%	255	29%	0	0%	890	100%
14	2	0%	26	5%	54	11%	141	30%	98	21%	155	33%	0	0%	476	100%
15	0	0%	12	6%	16	8%	64	32%	43	22%	65	33%	0	0%	200	100%
16	1	0%	15	5%	42	14%	78	25%	67	22%	107	35%	0	0%	310	100%
17	17	0%	356	7%	643	12%	1,588	31%	1,098	21%	1,495	29%	0	0%	5,197	100%
18	9	0%	390	8%	642	13%	1,529	30%	1,031	20%	1,473	29%	0	0%	5,074	100%
19	1	0%	221	8%	406	14%	801	29%	582	21%	798	28%	0	0%	2,809	100%
20	11	1%	136	7%	264	15%	523	29%	341	19%	545	30%	0	0%	1,820	100%
21	1	0%	74	6%	142	11%	340	27%	292	24%	389	31%	0	0%	1,238	100%
22	0	0%	21	6%	49	13%	91	25%	75	21%	129	35%	0	0%	365	100%
STATE	105	0%	2,677	6%	5,350	13%	12,385	30%	8,694	21%	12,397	30%	0	0%	41,608	100%

¹12-17 Years: In some jurisdictions, DUI/DWAI and underage consumption convictions for probationers under the age of 18 are captured as "adult offenses".

Table 48:
Colorado State Adult Regular Probation
New Clients by Ethnic Group¹
Fiscal Year 2019

TYPE:	Cauca	asian	African A	merican	Asia	an	Hisp	anic	Native A	merican	Oth	er	TOTAL CLIE	
DISTRICT	Number	%	Number	%	Number	%	Number	%	Number	%	Number	%	Number	%
1	4,060	85%	289	6%	36	1%	287	6%	30	1%	49	1%	4,751	100%
2	2,774	70%	834	21%	46	1%	287	7%	28	1%	22	1%	3,991	100%
3	214	78%	7	3%	0	0%	49	18%	1	0%	3	1%	274	100%
4	2,730	68%	609	15%	36	1%	546	14%	30	1%	62	2%	4,013	100%
5	865	88%	25	3%	6	1%	78	8%	3	0%	11	1%	988	100%
6	467	72%	7	1%	4	1%	62	10%	101	16%	10	2%	651	100%
7	659	84%	7	1%	3	0%	86	11%	11	1%	17	2%	783	100%
8	3,319	88%	160	4%	23	1%	215	6%	12	0%	56	1%	3,785	100%
9	608	90%	10	1%	4	1%	49	7%	4	1%	3	0%	678	100%
10	899	53%	75	4%	5	0%	649	39%	22	1%	33	2%	1,683	100%
11	878	92%	14	1%	6	1%	29	3%	6	1%	23	2%	956	100%
12	466	69%	7	1%	5	1%	176	26%	10	1%	12	2%	676	100%
13	724	81%	35	4%	1	0%	121	14%	5	1%	4	0%	890	100%
14	433	91%	8	2%	2	0%	21	4%	2	0%	10	2%	476	100%
15	161	81%	1	1%	0	0%	33	17%	0	0%	5	3%	200	100%
16	221	71%	8	3%	0	0%	77	25%	1	0%	3	1%	310	100%
17	4,336	83%	449	9%	76	1%	265	5%	16	0%	55	1%	5,197	100%
18	3,568	70%	826	16%	111	2%	459	9%	31	1%	79	2%	5,074	100%
19	2,225	79%	87	3%	18	1%	414	15%	7	0%	58	2%	2,809	100%
20	1,604	88%	80	4%	30	2%	87	5%	6	0%	13	1%	1,820	100%
21	1,064	86%	39	3%	5	0%	111	9%	12	1%	7	1%	1,238	100%
22	205	56%	1	0%	0	0%	21	6%	136	37%	2	1%	365	100%
STATE	32,480	78%	3,578	9%	417	1%	4,122	10%	474	1%	537	1%	41,608	100%

¹ Ethnic Group: This data is entered by court staff from information provided in the summons, affidavit, arrest report, or complaint filed with the court.

Table 49:
Colorado State Adult Regular Probation
Successful/Unsuccessful Terminations
Fiscal Year 2019

	SUCCESSFUL T	ERMINATIONS ¹	U	INSUCCESSFUL	TERMINATIONS ²			
TYPE:	Succe	ssful	Revo	ked	Absco	nded	TOTAL TER	MINATIONS ³
DISTRICT	Number	%	Number	%	Number	%	Number	%
1	1,959	55%	1,175	33%	404	11%	3,538	100%
2	1,623	53%	864	28%	593	19%	3,080	100%
3	117	68%	27	16%	27	16%	171	100%
4	1,234	52%	597	25%	532	23%	2,363	100%
5	515	74%	89	13%	89	13%	693	100%
6	370	73%	88	17%	50	10%	508	100%
7	376	77%	65	13%	47	10%	488	100%
8	1,461	68%	338	16%	347	16%	2,146	100%
9	301	72%	54	13%	61	15%	416	100%
10	599	55%	309	28%	183	17%	1,091	100%
11	423	68%	111	18%	89	14%	623	100%
12	355	66%	111	21%	71	13%	537	100%
13	567	72%	115	15%	102	13%	784	100%
14	263	72%	56	15%	46	13%	365	100%
15	102	70%	31	21%	12	8%	145	100%
16	88	56%	62	39%	7	4%	157	100%
17	2,529	61%	1,038	25%	571	14%	4,138	100%
18	2,289	62%	852	23%	578	16%	3,719	100%
19	1,034	64%	392	24%	201	12%	1,627	100%
20	703	60%	289	25%	183	16%	1,175	100%
21	585	60%	215	22%	176	18%	976	100%
22	182	58%	76	24%	57	18%	315	100%
STATE	17,675	61%	6,954	24%	4,426	15%	29,055	100%

¹Successful Terminations: This column is exclusively state successful terminations.

²Unsuccessful Terminations: This column includes those probationers who were revoked or absconded. A revocation is defined as a termination from probation supervision for a technical violation, new misdemeanor, or new felony. A revocation to Community Corrections is NOT included in this section because these offenders are still under the supervision and jurisdiction of probation. Absconded refers to probationers who become fugitives and are no longer compliant with probation supervision.

³Total Terminations: This table includes: successful terminations, revocations and absconders from probation supervision. Additional types of state adult probation closures are included in Table 50.

Table 50:
Colorado State Adult Regular Probation
All Probation Supervision Closure Types
Fiscal Year 2019

TYPE:	Succe	ssful	Revo	ked	Absco	nded	Comm Correc Disch	tions	Depo	orted	Dea	th	Adminis Clos		TO ¹ CLOS	
DISTRICT	Number	%	Number	%	Number	%	Number	%	Number	%	Number	%	Number	%	Number	%
1	1,959	48%	1,175	29%	404	10%	343	8%	14	0%	33	1%	116	3%	4,044	100%
2	1,623	43%	864	23%	593	16%	466	12%	36	1%	26	1%	170	4%	3,778	100%
3	117	63%	27	14%	27	14%	10	5%	1	1%	5	3%	0	0%	187	100%
4	1,234	45%	597	22%	532	20%	270	10%	1	0%	38	1%	52	2%	2,724	100%
5	515	69%	89	12%	89	12%	32	4%	9	1%	3	0%	5	1%	742	100%
6	370	70%	88	17%	50	9%	13	2%	1	0%	6	1%	3	1%	531	100%
7	376	73%	65	13%	47	9%	19	4%	1	0%	4	1%	2	0%	514	100%
8	1,461	60%	338	14%	347	14%	262	11%	4	0%	26	1%	12	0%	2,450	100%
9	301	67%	54	12%	61	14%	30	7%	1	0%	3	1%	1	0%	451	100%
10	599	50%	309	26%	183	15%	84	7%	1	0%	11	1%	4	0%	1,191	100%
11	423	65%	111	17%	89	14%	9	1%	0	0%	13	2%	4	1%	649	100%
12	355	57%	111	18%	71	11%	79	13%	0	0%	9	1%	2	0%	627	100%
13	567	68%	115	14%	102	12%	43	5%	2	0%	6	1%	3	0%	838	100%
14	263	66%	56	14%	46	12%	25	6%	0	0%	6	2%	2	1%	398	100%
15	102	59%	31	18%	12	7%	23	13%	1	1%	3	2%	0	0%	172	100%
16	88	47%	62	33%	7	4%	25	13%	1	1%	3	2%	0	0%	186	100%
17	2,529	55%	1,038	22%	571	12%	388	8%	40	1%	31	1%	20	0%	4,617	100%
18	2,289	56%	852	21%	578	14%	247	6%	30	1%	50	1%	22	1%	4,068	100%
19	1,034	57%	392	22%	201	11%	138	8%	17	1%	20	1%	13	1%	1,815	100%
20	703	56%	289	23%	183	15%	41	3%	0	0%	14	1%	15	1%	1,245	100%
21	585	53%	215	19%	176	16%	108	10%	3	0%	9	1%	11	1%	1,107	100%
22	182	54%	76	23%	57	17%	17	5%	0	0%	3	1%	2	1%	337	100%
STATE	17,675	54%	6,954	21%	4,426	14%	2,672	8%	163	0%	322	1%	459	1%	32,671	100%

Courtosy	Transfers ¹
	Hallsters
Number	DISTRICT
315	1
266	2
40	3
292	4
102	5
43	6
106	7
202	8
91	9
157	10
74	11
63	12
91	13
66	14
26	15
77	16
520	17
380	18
322	19
163	20
152	21
30	22
3,578	STATE

¹Courtesy Transfers: Beginning in FY 2008 courtesy transfers were removed from "Total Closures" as they are accounted for within the existing closure categories. They are reported separately to track the cases transferred between districts.

Table 51:
Colorado State Adult Regular Probation
Type of Revocation
Fiscal Year 2019

TVDE		. 1		2		3		
TYPE:	New Fe	elony	New Misde	emeanor ⁻	Techn	lical	TOTAL REVO	DCATIONS.
DISTRICT	Number	%	Number	%	Number	%	Number	%
1	106	9%	129	11%	940	80%	1,175	100%
2	134	16%	84	10%	646	75%	864	100%
3	5	19%	1	4%	21	78%	27	100%
4	181	30%	41	7%	375	63%	597	100%
5	15	17%	21	24%	53	60%	89	100%
6	13	15%	15	17%	60	68%	88	100%
7	4	6%	9	14%	52	80%	65	100%
8	71	21%	68	20%	199	59%	338	100%
9	8	15%	10	19%	36	67%	54	100%
10	63	20%	68	22%	178	58%	309	100%
11	16	14%	20	18%	75	68%	111	100%
12	9	8%	17	15%	85	77%	111	100%
13	17	15%	18	16%	80	70%	115	100%
14	13	23%	11	20%	32	57%	56	100%
15	5	16%	4	13%	22	71%	31	100%
16	7	11%	8	13%	47	76%	62	100%
17	145	14%	153	15%	740	71%	1,038	100%
18	178	21%	193	23%	481	56%	852	100%
19	69	18%	90	23%	233	59%	392	100%
20	41	14%	44	15%	204	71%	289	100%
21	87	40%	44	20%	84	39%	215	100%
22	4	5%	1	1%	71	93%	76	100%
STATE	1,191	17%	1,049	15%	4,714	68%	6,954	100%

¹New Felony: Includes revocations for a new felony offense committed while on probation supervision.

²New Misdemeanor: Includes revocations for a new misdemeanor offense committed while on probation supervision.

³Technical: Includes revocations for technical probation supervision violations (e.g. drug use, non-compliance).

⁴**Total Revocations:** Total includes all felony, misdemeanor, and technical violations resulting in a revocation from probation.

Table 52:
Colorado State Adult Regular Probation
Length of Stay
Fiscal Year 2019

TYPE:	0-12 m	onths	13-24 m	onths	25-36 m	onths	37 + m	onths	TOTAL CL	OSURES
DISTRICT	Number	%	Number	%	Number	%	Number	%	Number	%
1	1,706	42%	1,533	38%	557	14%	248	6%	4,044	100%
2	1,558	41%	1,489	39%	426	11%	305	8%	3,778	100%
3	82	44%	70	37%	15	8%	20	11%	187	100%
4	947	35%	1,021	37%	397	15%	359	13%	2,724	100%
5	324	44%	293	39%	90	12%	35	5%	742	100%
6	233	44%	181	34%	88	17%	29	5%	531	100%
7	185	36%	233	45%	60	12%	36	7%	514	100%
8	981	40%	942	38%	308	13%	219	9%	2,450	100%
9	143	32%	193	43%	72	16%	43	10%	451	100%
10	529	44%	426	36%	138	12%	98	8%	1,191	100%
11	285	44%	227	35%	77	12%	60	9%	649	100%
12	302	48%	228	36%	62	10%	35	6%	627	100%
13	376	45%	308	37%	92	11%	62	7%	838	100%
14	136	34%	163	41%	59	15%	40	10%	398	100%
15	85	49%	68	40%	11	6%	8	5%	172	100%
16	75	40%	62	33%	32	17%	17	9%	186	100%
17	1,991	43%	1,752	38%	545	12%	329	7%	4,617	100%
18	1,404	35%	1,673	41%	624	15%	367	9%	4,068	100%
19	623	34%	722	40%	262	14%	208	11%	1,815	100%
20	542	44%	469	38%	140	11%	94	8%	1,245	100%
21	412	37%	378	34%	156	14%	161	15%	1,107	100%
22	157	47%	129	38%	38	11%	13	4%	337	100%
STATE	13,076	40%	12,560	38%	4,249	13%	2,786	9%	32,671	100%

Table 53:
Colorado State Adult Regular and Private Probation
Active Client on June 30, 2019
Fiscal Year 2019

TYPE	TOTAL REGULAR	CLIENTS	TOTAL P CLIE	NTS	TOTAL STATE REGULAR 8 PRIVATE PROBATION POPULATION Number %			
DISTRICT	Number	%	Number	%	Number	%		
1	6,663	84%	1,278	16%	7,941	100%		
2	5,504	100%	0	0%	5,504	100%		
3	374	100%	0	0%	374	100%		
4	6,844	78%	1,967	22%	8,811	100%		
5	1,155	82%	246	18%	1,401	100%		
6	1,094	100%	1	0%	1,095	100%		
7	1,285	100%	0	0%	1,285	100%		
8	4,683	82%	1,047	18%	5,730	100%		
9	1,151	100%	1	0%	1,152	100%		
10	2,332	80%	593	20%	2,925	100%		
11	1,221	85%	219	15%	1,440	100%		
12	934	100%	0	0%	934	100%		
13	1,339	100%	0	0%	1,339	100%		
14	748	100%	0	0%	748	100%		
15	333	100%	0	0%	333	100%		
16	459	100%	0	0%	459	100%		
17	7,881	88%	1,115	12%	8,996	100%		
18	7,643	74%	2,712	26%	10,355	100%		
19	3,947	86%	666	14%	4,613	100%		
20	2,098	60%	1,404	40%	3,502	100%		
21	2,345	100%	0	0%	2,345	100%		
22	510	99%	3	1%	513	100%		
STATE	60,543	84%	11,252	16%	71,795	100%		

Table 54:
Colorado State Adult Regular Probation
Active Client Risk Levels¹ on June 30, 2019
Fiscal Year 2019

Risk Levels:	New: w/ first 30 d supervision date	lays of on start	Maxir	num	Medi	um	Minin	num	Adminis	strative	Comm Correc	•	Inters Transf Anothei	er to	TOTAL PROB <i>i</i> CLIE	ATION
DISTRICT	Number	%	Number	%	Number	%	Number	%	Number	%	Number	%	Number	%	Number	%
1	134	2%	664	10%	1,448	22%	2,677	40%	1,152	17%	439	7%	149	2%	6,663	100%
2	34	1%	1,050	19%	1,304	24%	1,160	21%	1,298	24%	498	9%	160	3%	5,504	100%
3	8	2%	121	32%	80	21%	78	21%	58	16%	4	1%	25	7%	374	100%
4	34	0%	980	14%	2,045	30%	1,721	25%	1,616	24%	80	1%	368	5%	6,844	100%
5	42	4%	106	9%	248	21%	433	37%	145	13%	63	5%	118	10%	1,155	100%
6	11	1%	132	12%	267	24%	434	40%	96	9%	50	5%	104	10%	1,094	100%
7	32	2%	212	16%	301	23%	556	43%	65	5%	89	7%	30	2%	1,285	100%
8	131	3%	555	12%	1,472	31%	1,210	26%	537	11%	510	11%	268	6%	4,683	100%
9	33	3%	105	9%	184	16%	524	46%	193	17%	42	4%	70	6%	1,151	100%
10	30	1%	311	13%	595	26%	611	26%	628	27%	112	5%	45	2%	2,332	100%
11	49	4%	231	19%	331	27%	285	23%	247	20%	28	2%	50	4%	1,221	100%
12	13	1%	137	15%	223	24%	273	29%	189	20%	74	8%	25	3%	934	100%
13	20	1%	207	15%	299	22%	490	37%	163	12%	83	6%	77	6%	1,339	100%
14	13	2%	110	15%	171	23%	291	39%	70	9%	44	6%	49	7%	748	100%
15	10	3%	60	18%	76	23%	109	33%	12	4%	54	16%	12	4%	333	100%
16	8	2%	91	20%	151	33%	116	25%	53	12%	29	6%	11	2%	459	100%
17	185	2%	1,135	14%	2,287	29%	1,802	23%	1,839	23%	482	6%	151	2%	7,881	100%
18	125	2%	710	9%	2,528	33%	2,043	27%	1,488	19%	362	5%	387	5%	7,643	100%
19	106	3%	386	10%	836	21%	1,368	35%	902	23%	241	6%	108	3%	3,947	100%
20	12	1%	378	18%	524	25%	532	25%	451	21%	80	4%	121	6%	2,098	100%
21	42	2%	307	13%	483	21%	745	32%	354	15%	269	11%	145	6%	2,345	100%
22	5	1%	92	18%	139	27%	162	32%	57	11%	24	5%	31	6%	510	100%
STATE	1,077	2%	8,080	13%	15,992	27%	17,620	30%	11,613	19%	3,657	6%	2,504	4%	60,543	100%

¹Active Client Risk Levels: This data includes regular adult supervision, domestic violence, sex offender (Non-SOISP), problem solving court, mental health and economic crime. Detailed supervision levels for each regular adult supervision, domestic violence, sex offender (Non-SOISP), problem solving court, mental health and economic crime can be found on Tables 55 and 56.

Table 55:

Colorado State Adult Regular Probation Regular Adult, Domestic Violence and Sex Offender Caseloads Active Client Risk Levels on June 30, 2019 Fiscal Year 2019

					Regula	ular Adult							
Risk Level:	_ ~	ular mum	Reg Med		Reg Minir		Regu Adminis		Reg To				
DISTRICT	#	%	#	%	#	%	#	%	#	%			
1	381	8%	1,001	20%	2,415	49%	1,125	23%	4,922	100%			
2	628	18%	923	27%	911	26%	1,013	29%	3,475	100%			
3	83	30%	62	22%	75	27%	58	21%	278	100%			
4	588	13%	1,356	29%	1,179	26%	1,483	32%	4,606	100%			
5	69	10%	160	23%	328	47%	136	20%	693	100%			
6	80	11%	175	24%	387	53%	92	13%	734	100%			
7	152	17%	224	25%	453	51%	65	7%	894	100%			
8	387	12%	1,191	37%	1,118	35%	520	16%	3,216	100%			
9	71	9%	138	17%	429	52%	185	22%	823	100%			
10	185	11%	365	22%	511	31%	566	35%	1,627	100%			
11	156	18%	238	27%	242	28%	239	27%	875	100%			
12	105	15%	178	26%	219	32%	187	27%	689	100%			
13	134	15%	184	21%	422	47%	149	17%	889	100%			
14	59	12%	124	25%	253	51%	60	12%	496	100%			
15	53	26%	59	29%	82	40%	12	6%	206	100%			
16	74	21%	117	34%	104	30%	53	15%	348	100%			
17	496	9%	1,724	31%	1,592	29%	1,763	32%	5,575	100%			
18	408	7%	1,907	35%	1,864	34%	1,325	24%	5,504	100%			
19	257	9%	583	20%	1,235	42%	854	29%	2,929	100%			
20	233	17%	377	28%	338	25%	414	30%	1,362	100%			
21	161	10%	387	25%	683	44%	338	22%	1,569	100%			
22	73	19%	110	29%	140	37%	57	15%	380	100%			
CTATE	4.000	110/	11 502	200/	14 000	260/	10.604	250/	42.000	1000/			

				Do	mestic	Violenc	e			
Risk Level:	DV Ma	ximum	DV Medium		DV Mii	nimum	DV Administrative			ov otal
DISTRICT	#	%	#	%	#	%	#	%	#	%
1	146	21%	376	54%	152	22%	24	3%	698	100%
2	107	24%	182	41%	146	33%	5	1%	440	100%
3	6	26%	14	61%	3	13%	0	0%	23	100%
4	148	16%	453	49%	270	29%	46	5%	917	100%
5	13	7%	67	38%	90	51%	8	4%	178	100%
6	26	19%	77	57%	29	21%	3	2%	135	100%
7	27	19%	44	31%	69	49%	0	0%	140	100%
8	39	12%	225	67%	69	21%	2	1%	335	100%
9	8	7%	32	27%	73	62%	5	4%	118	100%
10	70	19%	176	47%	80	22%	46	12%	372	100%
11	43	29%	77	52%	21	14%	6	4%	147	100%
12	15	21%	23	32%	31	44%	2	3%	71	100%
13	27	15%	89	51%	53	30%	6	3%	175	100%
14	45	37%	44	36%	32	26%	1	1%	122	100%
15	4	11%	14	37%	20	53%	0	0%	38	100%
16	10	22%	27	59%	9	20%	0	0%	46	100%
17	425	42%	406	40%	130	13%	54	5%	1,015	100%
18	75	11%	490	69%	88	12%	58	8%	711	100%
19	68	16%	212	49%	115	27%	34	8%	429	100%
20	71	24%	103	34%	126	42%	2	1%	302	100%
21	118	53%	79	35%	19	9%	7	3%	223	100%
22	8	21%	16	42%	14	37%	0	0%	38	100%
STATE	1,499	22%	3,226	48%	1,639	25%	309	5%	6,673	100%

		Sex Offenders (Non-SOISP)*										
Risk Level:		offender simum		ffender dium				ffender strative	Sex Offender Total			
DISTRICT	#	%	#	%	#	%	#	%	#	%		
1	23	18%	25	19%	80	62%	1	1%	129	100%		
2	12	6%	10	5%	10	5%	154	83%	186	100%		
3	5	100%	0	0%	0	0%	0	0%	5	100%		
4	19	9%	34	16%	153	70%	13	6%	219	100%		
5	4	22%	3	17%	11	61%	0	0%	18	100%		
6	6	19%	7	22%	18	56%	1	3%	32	100%		
7	1	4%	2	9%	20	87%	0	0%	23	100%		
8	24	31%	22	28%	18	23%	14	18%	78	100%		
9	7	23%	4	13%	17	55%	3	10%	31	100%		
10	12	43%	7	25%	9	32%	0	0%	28	100%		
11	8	27%	8	27%	13	43%	1	3%	30	100%		
12	1	8%	5	38%	7	54%	0	0%	13	100%		
13	5	17%	7	24%	11	38%	6	21%	29	100%		
14	1	5%	3	16%	6	32%	9	47%	19	100%		
15	3	33%	1	11%	5	56%	0	0%	9	100%		
16	2	25%	3	38%	3	38%	0	0%	8	100%		
17	37	30%	28	23%	50	41%	7	6%	122	100%		
18	22	10%	31	14%	81	35%	95	41%	229	100%		
19	15	38%	9	23%	9	23%	6	15%	39	100%		
20	13	13%	12	12%	45	46%	28	29%	98	100%		
21	9	15%	8	14%	33	56%	9	15%	59	100%		
22	0	0%	9	75%	3	25%	0	0%	12	100%		
STATE	229	16%	238	17%	602	43%	347	25%	1,416	100%		

^{*}SOISP's (Sex Offender Intensive Supervision Probation) active client numbers can be found in Table 100.

Table 56:

Colorado State Adult Regular Probation Problem Solving Court, Mental Health and Economic Crime Caseloads Active Client Risk Levels on June 30, 2019 Fiscal Year 2019

				Proble	m Solv	ing Cou	ırt (PSC	:)			
Risk Level:	Max	SC imum	Me	SC dium		SC imum	PS Adminis		То	PSC Total	
DISTRICT	#	%	#	%	#	%	#	%	#	%	
1	85	77%	21	19%	3	3%	2	2%	111	100%	
2	133	35%	79	21%	47	12%	122	32%	381	100%	
3	25	96%	1	4%	0	0%	0	0%	26	100%	
4	142	43%	99	30%	67	20%	22	7%	330	100%	
5	17	65%	8	31%	0	0%	1	4%	26	100%	
6	20	71%	8	29%	0	0%	0	0%	28	100%	
7	16	41%	20	51%	3	8%	0	0%	39	100%	
8	93	70%	34	26%	5	4%	1	1%	133	100%	
9	16	100%	0	0%	0	0%	0	0%	16	100%	
10	24	39%	20	32%	4	6%	14	23%	62	100%	
11	24	57%	8	19%	9	21%	1	2%	42	100%	
12	7	32%	8	36%	7	32%	0	0%	22	100%	
13	21	81%	4	15%	0	0%	1	4%	26	100%	
14	3	100%	0	0%	0	0%	0	0%	3	100%	
15	0	0%	0	0%	0	0%	0	0%	0	0%	
16	5	56%	4	44%	0	0%	0	0%	9	100%	
17	89	81%	7	6%	0	0%	14	13%	110	100%	
18	75	75%	24	24%	1	1%	0	0%	100	100%	
19	29	56%	19	37%	4	8%	0	0%	52	100%	
20	31	94%	2	6%	0	0%	0	0%	33	100%	
21	0	0%	0	0%	0	0%	0	0%	0	0%	
22	11	65%	2	12%	4	24%	0	0%	17	100%	
STATE	866	55%	368	23%	154	10%	178	11%	1,566	100%	

				Me	ental H	ealth (N	/Н)			
Risk Level:		//H imum		/IH dium		IH imum	M Admini	H strative		IH tal
DISTRICT	#	%	#	%	#	%	#	%	#	%
1	30	81%	5	14%	2	5%	0	0%	37	100%
2	149	55%	101	38%	15	6%	4	1%	269	100%
3	2	40%	3	60%	0	0%	0	0%	5	100%
4	79	40%	71	36%	30	15%	20	10%	200	100%
5	3	23%	8	62%	2	15%	0	0%	13	100%
6	0	0%	0	0%	0	0%	0	0%	0	0%
7	16	44%	10	28%	10	28%	0	0%	36	100%
8	10	100%	0	0%	0	0%	0	0%	10	100%
9	3	17%	10	56%	5	28%	0	0%	18	100%
10	20	36%	27	49%	6	11%	2	4%	55	100%
11	0	0%	0	0%	0	0%	0	0%	0	0%
12	9	33%	9	33%	9	33%	0	0%	27	100%
13	20	54%	15	41%	1	3%	1	3%	37	100%
14	2	100%	0	0%	0	0%	0	0%	2	100%
15	0	0%	1	100%	0	0%	0	0%	1	100%
16	0	0%	0	0%	0	0%	0	0%	0	0%
17	83	43%	96	50%	12	6%	0	0%	191	100%
18	59	60%	37	38%	1	1%	1	1%	98	100%
19	17	43%	13	33%	2	5%	8	20%	40	100%
20	30	43%	25	36%	10	14%	5	7%	70	100%
21	19	50%	9	24%	10	26%	0	0%	38	100%
22	0	0%	2	100%	0	0%	0	0%	2	100%
STATE	551	48%	442	38%	115	10%	41	4%	1,149	100%

				Ec	onomi	c Crime	e (EC)			
Risk Level:		EC cimum	E Med	C dium		EC imum		EC istrative		EC otal
DISTRICT	#	%	#	%	#	%	#	%	#	%
1	0	0%	20	44%	25	56%	0	0%	45	100%
2	21	34%	9	15%	31	51%	0	0%	61	100%
3	0	0%	0	0%	0	0%	0	0%	0	0%
4	4	4%	32	36%	22	24%	32	36%	90	100%
5	0	0%	2	50%	2	50%	0	0%	4	100%
6	0	0%	0	0%	0	0%	0	0%	0	0%
7	0	0%	1	50%	1	50%	0	0%	2	100%
8	2	100%	0	0%	0	0%	0	0%	2	100%
9	0	0%	0	0%	0	0%	0	0%	0	0%
10	0	0%	0	0%	1	100%	0	0%	1	100%
11	0	0%	0	0%	0	0%	0	0%	0	0%
12	0	0%	0	0%	0	0%	0	0%	0	0%
13	0	0%	0	0%	3	100%	0	0%	3	100%
14	0	0%	0	0%	0	0%	0	0%	0	0%
15	0	0%	1	33%	2	67%	0	0%	3	100%
16	0	0%	0	0%	0	0%	0	0%	0	0%
17	5	10%	26	52%	18	36%	1	2%	50	100%
18	71	56%	39	31%	8	6%	9	7%	127	100%
19	0	0%	0	0%	3	100%	0	0%	3	100%
20	0	0%	5	25%	13	65%	2	10%	20	100%
21	0	0%	0	0%	0	0%	0	0%	0	0%
22	0	0%	0	0%	1	100%	0	0%	1	100%
STATE	103	25%	135	33%	130	32%	44	11%	412	100%



Private Probation

Although not every judicial district has access to or utilizes a private provider, Colorado Probation has contracted for private probation services since FY 1996, due in part to the inadequacy of staff resources to supervise all offenders sentenced to probation at the level required by standards. Chief Justice Directive 16-01 (formerly 04-03 and 96-05), defines the priority use of probation resources and the circumstances under which districts may contract with private probation. Part III of the directive states that districts may enter into agreements with public or private entities for the provision of probation services, including investigation services and the supervision of lower risk adult probationers. In FY 2019, there were 5,895 new offenders transferred to private probation for supervision. On June 30, 2019, there were 11,252 offenders being managed under private probation service contracts. In FY 2019, private probation successfully terminated 5,511 probationers (86%). By utilizing private probation for lower risk probationers, state probation departments can concentrate their resources on higherrisk probationers.



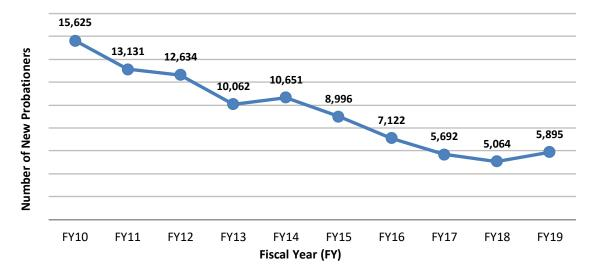


Table 57:

Colorado Private Probation¹

New Clients by Supervision Type

Fiscal Year 2019

			Transfer f	rom State		
TYPE:	Direct Se	entence ²	Proba	ıtion ³	TOTAL NE	W CLIENTS
DISTRICT	Number	%	Number	%	Number	%
1	0	0%	1,174	100%	1,174	100%
2	0	0%	0	0%	0	0%
3	0	0%	0	0%	0	0%
4	0	0%	941	100%	941	100%
5	0	0%	77	100%	77	100%
6	0	0%	0	0%	0	0%
7	0	0%	0	0%	0	0%
8	0	0%	173	100%	173	100%
9	0	0%	0	0%	0	0%
10	0	0%	248	100%	248	100%
11	1	1%	102	99%	103	100%
12	0	0%	0	0%	0	0%
13	0	0%	0	0%	0	0%
14	0	0%	0	0%	0	0%
15	0	0%	0	0%	0	0%
16	0	0%	0	0%	0	0%
17	0	0%	890	100%	890	100%
18	0	0%	1,169	100%	1,169	100%
19	0	0%	302	100%	302	100%
20	114	14%	692	86%	806	100%
21	7	100%	0	0%	7	100%
22	5	100%	0	0%	5	100%
STATE	127	2%	5,768	98%	5,895	100%

¹Colorado Private Probation: In FY 2018, the private probation section of the annual report was adjusted to combine non-DUI/DWAI private probation numbers with DUI/DWAI private probation numbers. Previous annual reports displayed these numbers separately.

²Direct Sentence: A probationer ordered by the court to be supervised by a private provider. This is not a uniform practice among courts.

³Transfer from State Probation: A probationer originally sentenced to state probation but later determined appropriate to transfer to a private probation provider.

Table 58:
Colorado Private Probation¹
New Clients by Gender
Fiscal Year 2019

TYPE:	Farm	olo.	Ma	la.	Hala		TOTAL	
	Fem		Ма	_	Unkno		CLIENTS	
DISTRICT	Number	%	Number	%	Number	%	Number	%
1	376	32%	798	68%	0	0%	1,174	100%
2	0	0%	0	0%	0	0%	0	0%
3	0	0%	0	0%	0	0%	0	0%
4	243	26%	698	74%	0	0%	941	100%
5	25	32%	52	68%	0	0%	77	100%
6	0	0%	0	0%	0	0%	0	0%
7	0	0%	0	0%	0	0%	0	0%
8	44	25%	129	75%	0	0%	173	100%
9	0	0%	0	0%	0	0%	0	0%
10	76	31%	172	69%	0	0%	248	100%
11	28	27%	75	73%	0	0%	103	100%
12	0	0%	0	0%	0	0%	0	0%
13	0	0%	0	0%	0	0%	0	0%
14	0	0%	0	0%	0	0%	0	0%
15	0	0%	0	0%	0	0%	0	0%
16	0	0%	0	0%	0	0%	0	0%
17	283	32%	607	68%	0	0%	890	100%
18	379	32%	789	67%	1	0%	1,169	100%
19	77	25%	224	74%	1	0%	302	100%
20	220	27%	585	73%	1	0%	806	100%
21	0	0%	7	100%	0	0%	7	100%
22	2	40%	3	60%	0	0%	5	100%
STATE	1,753	30%	4,139	70%	3	0%	5,895	100%

¹Colorado Private Probation: In FY 2018, the private probation section of the annual report was adjusted to combine non-DUI/DWAI private probation numbers with DUI/DWAI private probation numbers. Previous annual reports displayed these numbers separately.

Table 59:
Colorado Private Probation¹
New Clients by Age
Fiscal Year 2019

TYPE:	*12-17	/ ears	18-20 Y	ears	21-24 Y	'ears	25-32 Y	'ears	33-39 \	/ears	40 and	above	Unkno	wn	TOTAL NEV	TOTAL NEW CLIENTS	
DISTRICT	Number	%	Number	%	Number	%	Number	%	Number	%	Number	%	Number	%	Number	%	
1	1	0%	76	6%	196	17%	365	31%	189	16%	347	30%	0	0%	1,174	100%	
2	0	0%	0	0%	0	0%	0	0%	0	0%	0	0%	0	0%	0	0%	
3	0	0%	0	0%	0	0%	0	0%	0	0%	0	0%	0	0%	0	0%	
4	2	0%	47	5%	168	18%	326	35%	160	17%	238	25%	0	0%	941	100%	
5	0	0%	0	0%	10	13%	30	39%	17	22%	20	26%	0	0%	77	100%	
6	0	0%	0	0%	0	0%	0	0%	0	0%	0	0%	0	0%	0	0%	
7	0	0%	0	0%	0	0%	0	0%	0	0%	0	0%	0	0%	0	0%	
8	0	0%	14	8%	39	23%	55	32%	26	15%	39	23%	0	0%	173	100%	
9	0	0%	0	0%	0	0%	0	0%	0	0%	0	0%	0	0%	0	0%	
10	2	1%	19	8%	31	13%	78	31%	46	19%	72	29%	0	0%	248	100%	
11	0	0%	2	2%	14	14%	17	17%	26	25%	44	43%	0	0%	103	100%	
12	0	0%	0	0%	0	0%	0	0%	0	0%	0	0%	0	0%	0	0%	
13	0	0%	0	0%	0	0%	0	0%	0	0%	0	0%	0	0%	0	0%	
14	0	0%	0	0%	0	0%	0	0%	0	0%	0	0%	0	0%	0	0%	
15	0	0%	0	0%	0	0%	0	0%	0	0%	0	0%	0	0%	0	0%	
16	0	0%	0	0%	0	0%	0	0%	0	0%	0	0%	0	0%	0	0%	
17	2	0%	61	7%	193	22%	288	32%	165	19%	181	20%	0	0%	890	100%	
18	1	0%	66	6%	209	18%	340	29%	190	16%	363	31%	0	0%	1,169	100%	
19	0	0%	25	8%	62	21%	91	30%	54	18%	70	23%	0	0%	302	100%	
20	0	0%	83	10%	134	17%	251	31%	110	14%	228	28%	0	0%	806	100%	
21	0	0%	2	29%	0	0%	2	29%	1	14%	2	29%	0	0%	7	100%	
22	0	0%	0	0%	0	0%	0	0%	3	60%	2	40%	0	0%	5	100%	
STATE	8	0%	395	7%	1,056	18%	1,843	31%	987	17%	1,606	27%	0	0%	5,895	100%	

¹Colorado Private Probation: In FY 2018, the private probation section of the annual report was adjusted to combine non-DUI/DWAI private probation numbers with DUI/DWAI private probation numbers. Previous annual reports will display these numbers separately.

^{*12-17} Years: In some jurisdictions, DUI/DWAI and underage consumption convictions for probationers under the age of 18 are captured as "adult offenses".

Table 60:
Colorado Private Probation¹
New Clients by Ethnic Group²
Fiscal Year 2019

TYPE:	Cauca	ısian	Afric Ameri		Asia	ın	Hispa	nic	Native Ar	nerican	Oth	er	TOTAL CLIE	
DISTRICT	Number	%	Number	%	Number	%	Number	%	Number	%	Number	%	Number	%
1	1,004	86%	50	4%	16	1%	83	7%	9	1%	12	1%	1,174	100%
2	0	0%	0	0%	0	0%	0	0%	0	0%	0	0%	0	0%
3	0	0%	0	0%	0	0%	0	0%	0	0%	0	0%	0	0%
4	630	67%	107	11%	21	2%	150	16%	7	1%	26	3%	941	100%
5	71	92%	1	1%	2	3%	3	4%	0	0%	0	0%	77	100%
6	0	0%	0	0%	0	0%	0	0%	0	0%	0	0%	0	0%
7	0	0%	0	0%	0	0%	0	0%	0	0%	0	0%	0	0%
8	156	90%	4	2%	2	1%	7	4%	0	0%	4	2%	173	100%
9	0	0%	0	0%	0	0%	0	0%	0	0%	0	0%	0	0%
10	140	56%	12	5%	0	0%	89	36%	0	0%	7	3%	248	100%
11	99	96%	0	0%	0	0%	4	4%	0	0%	0	0%	103	100%
12	0	0%	0	0%	0	0%	0	0%	0	0%	0	0%	0	0%
13	0	0%	0	0%	0	0%	0	0%	0	0%	0	0%	0	0%
14	0	0%	0	0%	0	0%	0	0%	0	0%	0	0%	0	0%
15	0	0%	0	0%	0	0%	0	0%	0	0%	0	0%	0	0%
16	0	0%	0	0%	0	0%	0	0%	0	0%	0	0%	0	0%
17	797	90%	41	5%	19	2%	25	3%	2	0%	6	1%	890	100%
18	824	70%	155	13%	27	2%	139	12%	6	1%	18	2%	1,169	100%
19	265	88%	3	1%	1	0%	26	9%	1	0%	6	2%	302	100%
20	730	91%	23	3%	7	1%	39	5%	1	0%	6	1%	806	100%
21	5	71%	2	29%	0	0%	0	0%	0	0%	0	0%	7	100%
22	1	20%	0	0%	0	0%	1	20%	3	60%	0	0%	5	100%
STATE	4,722	80%	398	7%	95	2%	566	10%	29	0%	85	1%	5,895	100%

¹Colorado Private Probation: In FY2018, the private probation section of the annual report was adjusted to combine non-DUI/DWAI private probation numbers with DUI/DWAI private probation numbers. Previous annual reports displayed these numbers separately.

² Ethnic Group: This data is entered by court staff from information provided in the summons, affidavit, arrest report, or complaint filed by the district attorney. Note: Percentages may not total 100 percent because of rounding.

Table 61:

Colorado Private Probation¹ Successful/Unsuccessful Terminations Fiscal Year 2019

							_	
	SUCCESSFUL T	ERMINATIONS ²		UNSUCCESSFUL	_TERMINATIONS ³			
TYPE:	Succe	essful	Revo	ked	Absco	nded ⁴	TOTAL TERM	MINATIONS ⁵
DISTRICT	Number	%	Number	%	Number	%	Number	%
1	822	78%	121	11%	112	11%	1,055	100%
2	0	0%	0	0%	0	0%	0	0%
3	0	0%	0	0%	0	0%	0	0%
4	721	82%	81	9%	76	9%	878	100%
5	135	97%	0	0%	4	3%	139	100%
6	0	0%	0	0%	0	0%	0	0%
7	0	0%	0	0%	0	0%	0	0%
8	497	88%	42	7%	27	5%	566	100%
9	0	0%	0	0%	0	0%	0	0%
10	240	83%	19	7%	30	10%	289	100%
11	105	95%	2	2%	3	3%	110	100%
12	0	0%	0	0%	0	0%	0	0%
13	0	0%	0	0%	0	0%	0	0%
14	0	0%	0	0%	0	0%	0	0%
15	0	0%	0	0%	0	0%	0	0%
16	0	0%	0	0%	0	0%	0	0%
17	473	92%	28	5%	14	3%	515	100%
18	1,520	89%	98	6%	82	5%	1,700	100%
19	294	83%	29	8%	32	9%	355	100%
20	703	84%	74	9%	55	7%	832	100%
21	1	50%	0	0%	1	50%	2	100%
22	0	0%	0	0%	0	0%	0	0%
STATE	5,511	86%	494	8%	436	7%	6,441	100%

¹Colorado Private Probation: In FY 2018, the private probation section of the annual report was adjusted to combine non-DUI/DWAI private probation numbers with DUI/DWAI private probation numbers. Previous annual reports displayed these numbers separately.

²Successful Terminations: This column is exclusively private successful terminations.

³Unsuccessful Terminations: This column includes probationers supervised by private who were revoked or absconded. A revocation is defined as a termination from probation supervision for a technical violation, new misdemeanor, or new felony.

⁴**Absconded:** This column refers to probationers who become fugitives and are no longer compliant with probation supervision.

⁵**Total Terminations**: This column includes: successful terminations, revocations and absconders from probation supervision. Additional types of private probation closures are included in Tables 62.

Table 62:
Colorado Private Probation¹
All Closure Types
Fiscal Year 2019

											Adminis	trative	TOT	ΓAL
TYPE:	Succes	ssful	Revo	ked	Absco	nded	Depo	rted	Dea	th	Clos	ure	CLOS	URES
DISTRICT	Number	%	Number	%	Number	%	Number	%	Number	%	Number	%	Number	%
1	822	77%	121	11%	112	11%	0	0%	6	1%	1	0%	1,062	100%
2	0	0%	0	0%	0	0%	0	0%	0	0%	0	0%	0	0%
3	0	0%	0	0%	0	0%	0	0%	0	0%	0	0%	0	0%
4	721	81%	81	9%	76	9%	0	0%	5	1%	4	0%	887	100%
5	135	96%	0	0%	4	3%	0	0%	1	1%	0	0%	140	100%
6	0	0%	0	0%	0	0%	0	0%	0	0%	0	0%	0	0%
7	0	0%	0	0%	0	0%	0	0%	0	0%	0	0%	0	0%
8	497	88%	42	7%	27	5%	0	0%	2	0%	0	0%	568	100%
9	0	0%	0	0%	0	0%	0	0%	0	0%	0	0%	0	0%
10	240	83%	19	7%	30	10%	0	0%	0	0%	0	0%	289	100%
11	105	95%	2	2%	3	3%	0	0%	0	0%	1	1%	111	100%
12	0	0%	0	0%	0	0%	0	0%	0	0%	0	0%	0	0%
13	0	0%	0	0%	0	0%	0	0%	0	0%	0	0%	0	0%
14	0	0%	0	0%	0	0%	0	0%	0	0%	0	0%	0	0%
15	0	0%	0	0%	0	0%	0	0%	0	0%	0	0%	0	0%
16	0	0%	0	0%	0	0%	0	0%	0	0%	0	0%	0	0%
17	473	91%	28	5%	14	3%	0	0%	3	1%	0	0%	518	100%
18	1,520	88%	98	6%	82	5%	8	0%	11	1%	0	0%	1,719	100%
19	294	83%	29	8%	32	9%	0	0%	1	0%	0	0%	356	100%
20	703	84%	74	9%	55	7%	0	0%	2	0%	0	0%	834	100%
21	1	50%	0	0%	1	50%	0	0%	0	0%	0	0%	2	100%
22	0	0%	0	0%	0	0%	0	0%	0	0%	0	0%	0	0%
STATE	5,511	85%	494	8%	436	7%	8	0%	31	0%	6	0%	6,486	100%

-	
Courtesy	Transfers ²
Number	DISTRICT
52	1
0	2
0	3
194	4
24	5
0	6
0	7
156	8
0	9
57	10
21	11
0	12
0	13
0	14
0	15
0	16
41	17
193	18
116	19
177	20
0	21
0	22
1,031	STATE

¹Colorado Private Probation: In FY 2018, the private probation section of the annual report was adjusted to combine non-DUI/DWAI private probation numbers with DUI/DWAI private probation numbers. Previous annual reports displayed these numbers separately.

²Courtesy Transfers: Beginning in FY 2008, courtesy transfers were removed from "Total Closures" because they are accounted for within the existing closure categories. They are reported separately to track the cases transferred between districts.

Table 63:
Colorado Private Probation

Type of Revocation
Fiscal Year 2019

TYPE:	New Felony ² Number %		New Misde	emeanor³	Techr	nical ⁴	TOTAL REVOCATIONS for Private Probation ⁵		
DISTRICT	Number	%	Number	%	Number	%	Number	%	
1	3	2%	4	3%	114	94%	121	100%	
2	0	0%	0	0%	0	0%	0	0%	
3	0	0%	0	0%	0	0%	0	0%	
4	14	17%	8	10%	59	73%	81	100%	
5	0	0%	0	0%	0	0%	0	0%	
6	0	0%	0	0%	0	0%	0	0%	
7	0	0%	0	0%	0	0%	0	0%	
8	1	2%	6	14%	35	83%	42	100%	
9	0	0%	0	0%	0	0%	0	0%	
10	0	0%	2	11%	17	89%	19	100%	
11	1	50%	0	0%	1	50%	2	100%	
12	0	0%	0	0%	0	0%	0	0%	
13	0	0%	0	0%	0	0%	0	0%	
14	0	0%	0	0%	0	0%	0	0%	
15	0	0%	0	0%	0	0%	0	0%	
16	0	0%	0	0%	0	0%	0	0%	
17	0	0%	5	18%	23	82%	28	100%	
18	3	3%	23	23%	72	73%	98	100%	
19	2	7%	0	0%	27	93%	29	100%	
20	8	11%	6	8%	60	81%	74	100%	
21	0	0%	0	0%	0	0%	0	0%	
22	0	0%	0	0%	0	0%	0	0%	
STATE	32	6%	54	11%	408	83%	494	100%	

¹Colorado Private Probation: In FY 2018, the private probation section of the annual report was adjusted to combine non-DUI/DWAI private probation numbers with DUI/DWAI private probation numbers. Previous annual reports displayed these numbers separately.

²New Felony: Includes revocations for a new felony offense committed while on probation supervision.

³New Misdemeanor: Includes revocations for a new misdemeanor offense committed while on probation supervision.

⁴Technical: Includes revocations for technical probation supervision violations (i.e. drug use, non-compliance).

⁵Total Revocations: Total includes all felony, misdemeanor, and technical violations resulting in a revocation from probation.

Table 64:
Colorado Private Probation¹
Length of Stay
Fiscal Year 2019

TYPE:	0-12 m	onths	13-24 n	nonths	25-36 m	nonths	37 + m	onths	TOTAL PRIVATE PROBATION CLOSURES	
DISTRICT	Number	%	Number	%	Number	%	Number	%	Number	%
1	567	53%	463	44%	28	3%	4	0%	1,062	100%
2	0	0%	0	0%	0	0%	0	0%	0	0%
3	0	0%	0	0%	0	0%	0	0%	0	0%
4	326	37%	474	53%	73	8%	14	2%	887	100%
5	58	41%	59	42%	20	14%	3	2%	140	100%
6	0	0%	0	0%	0	0%	0	0%	0	0%
7	0	0%	0	0%	0	0%	0	0%	0	0%
8	346	61%	203	36%	17	3%	2	0%	568	100%
9	0	0%	0	0%	0	0%	0	0%	0	0%
10	117	40%	146	51%	19	7%	7	2%	289	100%
11	64	57%	46	41%	2	1%	1	0%	112	100%
12	0	0%	0	0%	0	0%	0	0%	0	0%
13	0	0%	0	0%	0	0%	0	0%	0	0%
14	0	0%	0	0%	0	0%	0	0%	0	0%
15	0	0%	0	0%	0	0%	0	0%	0	0%
16	0	0%	0	0%	0	0%	0	0%	0	0%
17	325	63%	177	34%	14	3%	2	0%	518	100%
18	567	33%	892	52%	196	11%	64	4%	1,719	100%
19	113	32%	218	61%	20	6%	5	1%	356	100%
20	486	58%	321	38%	24	3%	3	0%	834	100%
21	2	100%	0	0%	0	0%	0	0%	2	100%
22	0	0%	0	0%	0	0%	0	0%	0	0%
STATE	2,971	46%	2,999	46%	413	6%	105	2%	6,487	100%

¹Colorado Private Probation: In FY 2018 the private probation section of the annual report was adjusted to combine non-DUI/DWAI private probation numbers with DUI/DWAI private probation numbers. Previous annual reports displayed these numbers separately.

Table 65:
Colorado Private Probation¹
Active Clients on June 30, 2019
Fiscal Year 2019

	New: w/in 30 day			Maxi	imum			Med	ium			Minir	num				Adminis	strative			TOTAL F	PRIVATE
Risk Levels ² :	supervision date		Reg I	Max	DV N	lax	Reg	Med	DV N	/led	Reg	Min	DV I	Min	Adn	nin	DV Ad	dmin	Inters	tate	PROB.	
DISTRICT	Number	%	Number	%	Number	%	Number	%	Number	%	Number	%	Number	%	Number	%	Number	%	Number	%	Number	%
1	70	5%	20	2%	1	0%	126	10%	39	3%	880	69%	12	1%	130	10%	0	0%	0	0%	1,278	100%
2	0	0%	0	0%	0	0%	0	0%	0	0%	0	0%	0	0%	0	0%	0	0%	0	0%	0	0%
3	0	0%	0	0%	0	0%	0	0%	0	0%	0	0%	0	0%	0	0%	0	0%	0	0%	0	0%
4	1	0%	8	0%	0	0%	67	3%	12	1%	1,288	65%	443	23%	147	7%	1	0%	0	0%	1,967	200%
5	0	0%	0	0%	1	0%	2	1%	1	0%	205	83%	29	12%	8	3%	0	0%	0	0%	246	100%
6	0	0%	0	0%	0	0%	0	0%	0	0%	1	100%	0	0%	0	0%	0	0%	0	0%	1	100%
7	0	0%	0	0%	0	0%	0	0%	0	0%	0	0%	0	0%	0	0%	0	0%	0	0%	0	0%
8	3	0%	0	0%	0	0%	26	2%	5	0%	905	86%	99	9%	9	1%	0	0%	0	0%	1,047	100%
9	0	0%	0	0%	0	0%	0	0%	0	0%	0	0%	0	0%	1	100%	0	0%	0	0%	1	100%
10	2	0%	1	0%	0	0%	114	19%	2	0%	345	58%	92	16%	37	6%	0	0%	0	0%	593	100%
11	0	0%	0	0%	0	0%	6	3%	0	0%	205	94%	4	2%	4	2%	0	0%	0	0%	219	100%
12	0	0%	0	0%	0	0%	0	0%	0	0%	0	0%	0	0%	0	0%	0	0%	0	0%	0	0%
13	0	0%	0	0%	0	0%	0	0%	0	0%	0	0%	0	0%	0	0%	0	0%	0	0%	0	0%
14	0	0%	0	0%	0	0%	0	0%	0	0%	0	0%	0	0%	0	0%	0	0%	0	0%	0	0%
15	0	0%	0	0%	0	0%	0	0%	0	0%	0	0%	0	0%	0	0%	0	0%	0	0%	0	0%
16	0	0%	0	0%	0	0%	0	0%	0	0%	0	0%	0	0%	0	0%	0	0%	0	0%	0	0%
17	1	0%	1	0%	2	0%	62	6%	71	6%	699	63%	0	0%	279	25%	0	0%	0	0%	1,115	100%
18	3	0%	1	0%	0	0%	112	4%	26	1%	2,284	84%	123	5%	163	6%	0	0%	0	0%	2,712	100%
19	27	4%	0	0%	0	0%	85	13%	0	0%	437	66%	83	12%	34	5%	0	0%	0	0%	666	100%
20	8	1%	5	0%	0	0%	124	9%	19	1%	1,036	74%	147	10%	61	4%	4	0%	0	0%	1,404	100%
21	0	0%	0	0%	0	0%	0	0%	0	0%	0	0%	0	0%	0	0%	0	0%	0	0%	0	0%
22	0	0%	0	0%	0	0%	0	0%	0	0%	2	67%	0	0%	1	33%	0	0%	0	0%	3	100%
STATE	115	1%	36	0%	4	0%	724	6%	175	2%	8,287	74%	1,032	9%	874	8%	5	0%	0	0%	11,252	100%

¹Colorado Private Probation: In FY 2018 the private probation section of the annual report was adjusted to combine non-DUI/DWAI private probation numbers with DUI/DWAI private probation numbers. Previous annual reports displayed these numbers separately.

² Risk Levels: Private Probation does not supervise sex offenders.



Juvenile Regular Probation

The Colorado Judicial Department administers juvenile probation in 22 judicial districts. The Division of Probation Services publishes standards for probation supervision. Within the limitsof statute and these state standards, each district is free to develop and structure programs that address the needs of the local court and the community. In all districts, juveniles are assessed for risk and need factors. Based on these assessments, juveniles are supervised accordingly and referred for treatment and other relevant services.

In Fiscal Year 2019, there were 2,458 juveniles were sentenced to probation and on June 30, 2018 there were 3,152 juveniles on supervision. In FY 2019, 74% of juveniles completed regular probation successfully. An additional 162 juveniles were sentenced to Juvenile Intensive Supervision Probation (JISP) in FY 2019.

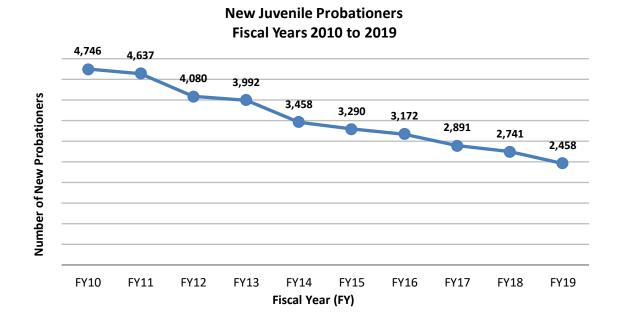


Chart 11: New Juvenile Probationers by Gender Ten Year Comparison

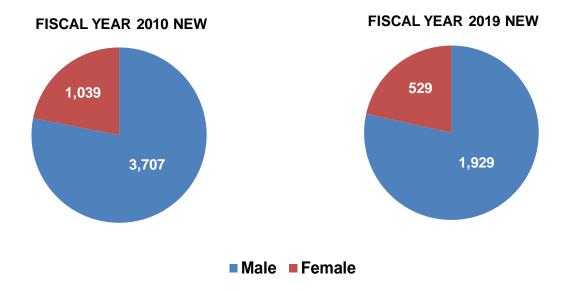
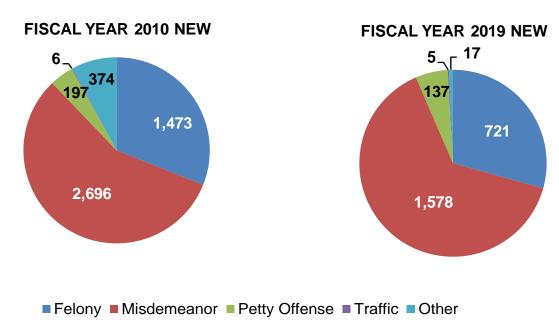
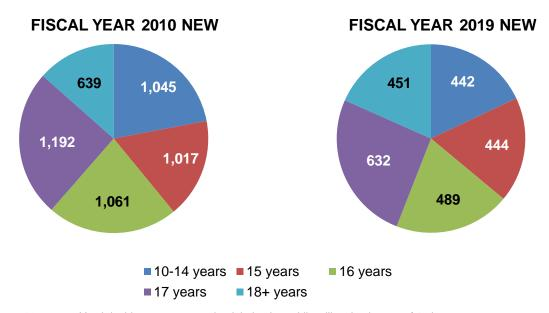


Chart 12: New Juvenile Probationers by Offense Type
Ten Year Comparison



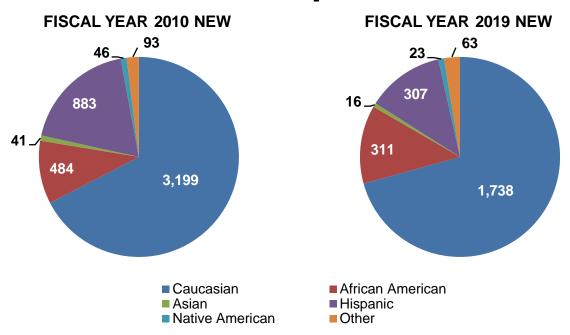
Other: Offenses coded without a law class. Programming enhancements completed in FY2016 have increased the ability to capture offense class types which significantly reduced the number of cases in the "other" category.

Chart 13: New Juvenile Probationers by Age
Ten Year Comparison



18+ years: Youth in this category committed their crime while still under the age of 18 but were new to probation after they turned 18.

Chart 14: New Juvenile Probationers by Ethnicity
Ten Year Comparison



Ethnicity: This information is entered by court staff from information provided in the summons, affidavit, arrest report or complaint filed by the district attorney.

Table 66:
Colorado State Juvenile Regular Probation
Investigations
Fiscal Year 2019

TYPE:	Sex Off Investig		Pre- Se Investiç		Updated Sente Investig	nce	Intake Eva	ıluations	Inters Investiga Color	tions to	Adminis Investig (additiona	ations	TOT INVESTIG	
DISTRICT	Number	%	Number	%	Number	%	Number	%	Number	%	Number	%	Number	%
1	10	20%	29	59%	0	0%	0	0%	3	6%	7	14%	49	100%
2J	38	17%	186	82%	0	0%	0	0%	0	0%	4	2%	228	100%
3	0	0%	1	100%	0	0%	0	0%	0	0%	0	0%	1	100%
4	70	25%	124	45%	0	0%	0	0%	1	0%	80	29%	275	100%
5	0	0%	1	50%	0	0%	0	0%	1	50%	0	0%	2	100%
6	1	6%	14	88%	1	6%	0	0%	0	0%	0	0%	16	100%
7	4	13%	17	57%	2	7%	1	3%	0	0%	6	20%	30	100%
8	0	0%	18	47%	0	0%	0	0%	4	11%	16	42%	38	100%
9	6	33%	9	50%	1	6%	0	0%	0	0%	2	11%	18	100%
10	3	60%	0	0%	0	0%	0	0%	2	40%	0	0%	5	100%
11	3	60%	2	40%	0	0%	0	0%	0	0%	0	0%	5	100%
12	3	43%	4	57%	0	0%	0	0%	0	0%	0	0%	7	100%
13	9	31%	13	45%	0	0%	0	0%	1	3%	6	21%	29	100%
14	1	9%	5	45%	1	9%	0	0%	1	9%	3	27%	11	100%
15	4	67%	2	33%	0	0%	0	0%	0	0%	0	0%	6	100%
16	0	0%	3	100%	0	0%	0	0%	0	0%	0	0%	3	100%
17	25	57%	10	23%	0	0%	0	0%	3	7%	6	14%	44	100%
18	20	29%	34	50%	0	0%	0	0%	2	3%	12	18%	68	100%
19	30	28%	41	39%	0	0%	0	0%	7	7%	28	26%	106	100%
20	1	10%	2	20%	0	0%	0	0%	0	0%	7	70%	10	100%
21	12	55%	3	14%	0	0%	0	0%	1	5%	6	27%	22	100%
22	0	0%	10	91%	0	0%	0	0%	0	0%	1	9%	11	100%
STATE	240	24%	528	54%	5	1%	1	0%	26	3%	184	19%	984	100%

Table 67:
Colorado State Juvenile Regular Probation
New Clients by Offense Type
Fiscal Year 2019

TYPE:	Felo	ny	Misdem	eanor	Petty Off	ense	Traff	ic	Other (of coded with class	out a law	TOTAL CLIE	
DISTRICT	Number	%	Number	%	Number	%	Number	%	Number	%	Number	%
1	64	30%	135	64%	6	3%	0	0%	5	2%	210	100%
2J	75	33%	146	65%	5	2%	0	0%	0	0%	226	100%
3	3	33%	5	56%	1	11%	0	0%	0	0%	9	100%
4	107	34%	197	63%	5	2%	0	0%	2	1%	311	100%
5	2	5%	31	79%	6	15%	0	0%	0	0%	39	100%
6	3	20%	11	73%	1	7%	0	0%	0	0%	15	100%
7	11	26%	31	74%	0	0%	0	0%	0	0%	42	100%
8	37	20%	108	59%	34	19%	4	2%	0	0%	183	100%
9	14	36%	25	64%	0	0%	0	0%	0	0%	39	100%
10	28	42%	37	56%	1	2%	0	0%	0	0%	66	100%
11	10	24%	29	71%	1	2%	0	0%	1	2%	41	100%
12	11	37%	14	47%	2	7%	1	3%	2	7%	30	100%
13	16	24%	47	70%	2	3%	0	0%	2	3%	67	100%
14	1	6%	16	94%	0	0%	0	0%	0	0%	17	100%
15	2	11%	16	89%	0	0%	0	0%	0	0%	18	100%
16	2	18%	9	82%	0	0%	0	0%	0	0%	11	100%
17	105	39%	156	58%	5	2%	0	0%	2	1%	268	100%
18	135	35%	222	58%	25	7%	0	0%	2	1%	384	100%
19	54	23%	143	62%	33	14%	0	0%	0	0%	230	100%
20	15	15%	79	79%	6	6%	0	0%	0	0%	100	100%
21	19	16%	96	80%	4	3%	0	0%	1	1%	120	100%
22	7	22%	25	78%	0	0%	0	0%	0	0%	32	100%
STATE	721	29%	1,578	64%	137	6%	5	0%	17	1%	2,458	100%

¹Other (offense coded without a law class): Programming enhancements completed in FY 2016 have increased the ability to capture offense class types which significantly reduced the number of cases in the "other" category.

Table 68:
Colorado State Juvenile Regular Probation
New Clients by Supervision Type
Fiscal Year 2019

TYPE:	Proba	ntion	Proba Revoke Resente	d and	Defe Adjudi		Diversior Supervis Probat	ed by	Inters Transfe Color	ers to	Change o	f Venue	TOTAL CLIE	
DISTRICT	Number	%	Number	%	Number	%	Number	%	Number	%	Number	%	Number	%
1	147	70%	2	1%	38	18%	0	0%	4	2%	19	9%	210	100%
2J	114	50%	3	1%	44	19%	0	0%	1	0%	64	28%	226	100%
3	2	22%	0	0%	3	33%	0	0%	0	0%	4	44%	9	100%
4	211	68%	0	0%	84	27%	0	0%	3	1%	13	4%	311	100%
5	28	72%	0	0%	8	21%	0	0%	3	8%	0	0%	39	100%
6	8	53%	2	13%	4	27%	0	0%	0	0%	1	7%	15	100%
7	19	45%	1	2%	14	33%	0	0%	0	0%	8	19%	42	100%
8	92	50%	2	1%	74	40%	0	0%	4	2%	11	6%	183	100%
9	24	62%	0	0%	10	26%	0	0%	1	3%	4	10%	39	100%
10	39	59%	1	2%	19	29%	0	0%	3	5%	4	6%	66	100%
11	18	44%	1	2%	16	39%	0	0%	0	0%	6	15%	41	100%
12	13	43%	0	0%	14	47%	0	0%	0	0%	3	10%	30	100%
13	19	28%	0	0%	43	64%	0	0%	1	1%	4	6%	67	100%
14	11	65%	0	0%	5	29%	0	0%	0	0%	1	6%	17	100%
15	3	17%	0	0%	5	28%	7	39%	1	6%	2	11%	18	100%
16	3	27%	0	0%	4	36%	0	0%	0	0%	4	36%	11	100%
17	125	47%	1	0%	102	38%	0	0%	2	1%	38	14%	268	100%
18	187	49%	2	1%	145	38%	0	0%	3	1%	47	12%	384	100%
19	42	18%	3	1%	169	73%	0	0%	7	3%	9	4%	230	100%
20	41	41%	0	0%	50	50%	0	0%	2	2%	7	7%	100	100%
21	92	77%	4	3%	9	8%	0	0%	1	1%	14	12%	120	100%
22	15	47%	0	0%	15	47%	0	0%	0	0%	2	6%	32	100%
STATE	1,253	51%	22	1%	875	36%	7	0%	36	1%	265	11%	2,458	100%

¹Diversion to be Supervised by Probation: cases sentenced to probation that are supervised as part of a deferred prosecution agreement.

Table 69:
Colorado State Juvenile Regular Probation
New Clients by Gender
Fiscal Year 2019

TYPE:	Fem	ale	Ma	le	Unkne	own	TOTAL NEV	/ CLIENTS
DISTRICT	Number	%	Number	%	Number	%	Number	%
1	39	19%	171	81%	0	0%	210	100%
2J	49	22%	177	78%	0	0%	226	100%
3	1	11%	8	89%	0	0%	9	100%
4	57	18%	253	81%	1	0%	311	100%
5	8	21%	31	79%	0	0%	39	100%
6	2	13%	13	87%	0	0%	15	100%
7	7	17%	35	83%	0	0%	42	100%
8	48	26%	134	73%	1	1%	183	100%
9	3	8%	33	85%	3	8%	39	100%
10	10	15%	56	85%	0	0%	66	100%
11	7	17%	33	80%	1	2%	41	100%
12	6	20%	24	80%	0	0%	30	100%
13	17	25%	50	75%	0	0%	67	100%
14	2	12%	15	88%	0	0%	17	100%
15	6	33%	12	67%	0	0%	18	100%
16	3	27%	8	73%	0	0%	11	100%
17	61	23%	207	77%	0	0%	268	100%
18	77	20%	307	80%	0	0%	384	100%
19	63	27%	167	73%	0	0%	230	100%
20	21	21%	79	79%	0	0%	100	100%
21	28	23%	91	76%	1	1%	120	100%
22	14	44%	18	56%	0	0%	32	100%
STATE	529	22%	1,922	78%	7	0%	2,458	100%

Table 70:
Colorado State Juvenile Regular Probation
New Clients by Age
Fiscal Year 2019

TYPE:	10-14 Y	′ears	15 Ye	ars	16 Ye	ars	17 Y	ears	¹18+ Y	ears	Unkn	own	TOTAL CLIE	
DISTRICT	Number	%	Number	%	Number	%	Number	%	Number	%	Number	%	Number	%
1	46	22%	39	19%	41	20%	37	18%	47	22%	0	0%	210	100%
2J	31	14%	35	15%	50	22%	55	24%	55	24%	0	0%	226	100%
3	2	22%	2	22%	2	22%	2	22%	1	11%	0	0%	9	100%
4	54	17%	61	20%	55	18%	78	25%	63	20%	0	0%	311	100%
5	6	15%	10	26%	13	33%	6	15%	4	10%	0	0%	39	100%
6	2	13%	2	13%	3	20%	3	20%	5	33%	0	0%	15	100%
7	7	17%	3	7%	10	24%	18	43%	4	10%	0	0%	42	100%
8	34	19%	45	25%	39	21%	51	28%	14	8%	0	0%	183	100%
9	10	26%	7	18%	5	13%	13	33%	4	10%	0	0%	39	100%
10	18	27%	11	17%	13	20%	17	26%	7	11%	0	0%	66	100%
11	6	15%	11	27%	8	20%	7	17%	9	22%	0	0%	41	100%
12	10	33%	4	13%	8	27%	2	7%	6	20%	0	0%	30	100%
13	16	24%	14	21%	10	15%	14	21%	13	19%	0	0%	67	100%
14	4	24%	4	24%	2	12%	3	18%	4	24%	0	0%	17	100%
15	3	17%	4	22%	2	11%	8	44%	1	6%	0	0%	18	100%
16	3	27%	2	18%	3	27%	1	9%	2	18%	0	0%	11	100%
17	34	13%	40	15%	57	21%	81	30%	56	21%	0	0%	268	100%
18	44	11%	58	15%	78	20%	104	27%	100	26%	0	0%	384	100%
19	60	27%	39	17%	45	20%	55	24%	31	13%	0	0%	230	101%
20	24	24%	15	15%	17	17%	33	33%	11	11%	0	0%	100	100%
21	25	21%	28	23%	22	18%	32	27%	13	11%	0	0%	120	100%
22	3	9%	10	31%	6	19%	12	38%	1	3%	0	0%	32	100%
STATE	442	18%	444	18%	489	20%	632	26%	451	18%	0	0%	2,458	100%

¹18+ Years: Youth in this category committed their crime while still under the age of 18 but were new to probation after they turned 18.

Table 71:
Colorado State Juvenile Regular Probation
New Clients by Ethnic Group¹
Fiscal Year 2019

													TOTAL	NEW
TYPE:	Cauca	asian	African A	merican	Asi	ian	Hisp	anic	Native A	merican	Oth	er	CLIE	NTS
DISTRICT	Number	%	Number	%	Asian	%	Number	%	Number	%	Number	%	Number	%
1	173	82%	15	7%	2	1%	14	7%	2	1%	4	2%	210	100%
2J	83	37%	77	34%	1	0%	57	25%	3	1%	5	2%	226	100%
3	8	89%	0	0%	0	0%	1	11%	0	0%	0	0%	9	100%
4	217	70%	60	19%	4	1%	19	6%	2	1%	9	3%	311	100%
5	27	69%	0	0%	0	0%	10	26%	0	0%	2	5%	39	100%
6	10	67%	0	0%	1	7%	3	20%	1	7%	0	0%	15	100%
7	36	86%	1	2%	0	0%	4	10%	0	0%	1	2%	42	100%
8	151	83%	4	2%	1	1%	20	11%	1	1%	6	3%	183	100%
9	28	72%	0	0%	1	3%	7	18%	0	0%	3	8%	39	100%
10	44	67%	1	2%	0	0%	20	30%	0	0%	1	2%	66	100%
11	36	88%	3	7%	0	0%	1	2%	0	0%	1	2%	41	100%
12	19	63%	3	10%	0	0%	5	17%	0	0%	3	10%	30	100%
13	52	78%	3	4%	0	0%	8	12%	0	0%	4	6%	67	100%
14	15	88%	0	0%	0	0%	1	6%	0	0%	1	6%	17	100%
15	15	83%	0	0%	0	0%	2	11%	0	0%	1	6%	18	100%
16	6	55%	1	9%	0	0%	4	36%	0	0%	0	0%	11	100%
17	212	79%	27	10%	2	1%	23	9%	1	0%	3	1%	268	100%
18	205	53%	102	27%	4	1%	56	15%	5	1%	12	3%	384	100%
19	183	80%	8	3%	0	0%	35	15%	0	0%	4	2%	230	100%
20	90	90%	2	2%	0	0%	8	8%	0	0%	0	0%	100	100%
21	105	88%	4	3%	0	0%	7	6%	1	1%	3	3%	120	100%
22	23	72%	0	0%	0	0%	2	6%	7	22%	0	0%	32	100%
STATE	1,738	71%	311	13%	16	1%	307	12%	23	1%	63	3%	2,458	100%

¹ **Ethnic Group**: This data is entered by court staff from information provided in the summons, affidavit, arrest report or complaint filed by the district attorney. Note: Percentages may not total 100 percent because of rounding.

Table 72:
Colorado State Juvenile Regular Probation
Successful/Unsuccessful Terminations
Fiscal Year 2019

	SUCCESSFUL T	ERMINATIONS ¹	U	NSUCCESSFUL	TERMINATIONS	2		
TYPE:	Succe	essful	Revo	ked	Absco	nded	TOTAL TER	MINATIONS ³
DISTRICT	Number	%	Number	%	Number	%	Number	%
1	126	70%	46	26%	8	4%	180	100%
2J	146	74%	46	23%	4	2%	196	100%
3	4	50%	1	13%	3	38%	8	100%
4	188	69%	69	25%	15	6%	272	100%
5	30	88%	4	12%	0	0%	34	100%
6	10	67%	4	27%	1	7%	15	100%
7	33	87%	3	8%	2	5%	38	100%
8	115	86%	12	9%	6	5%	133	100%
9	25	76%	8	24%	0	0%	33	100%
10	53	68%	23	29%	2	3%	78	100%
11	24	86%	3	11%	1	4%	28	100%
12	17	74%	5	22%	1	4%	23	100%
13	39	87%	5	11%	1	2%	45	100%
14	12	86%	2	14%	0	0%	14	100%
15	14	88%	2	13%	0	0%	16	100%
16	9	90%	1	10%	0	0%	10	100%
17	157	69%	61	27%	9	4%	227	100%
18	245	78%	46	15%	22	7%	313	100%
19	146	70%	54	26%	8	4%	208	100%
20	60	85%	10	14%	1	1%	71	100%
21	49	64%	24	32%	3	4%	76	100%
22	6	55%	4	36%	1	9%	11	100%
STATE	1,508	74%	433	21%	88	4%	2,029	100%

¹Successful Terminations: This column includes those probationers supervised by the state who terminated successfully.

²Unsuccessful Terminations: This column includes those probationers who were revoked or absconded. A revocation is defined as a termination from probation supervision for a technical violation, new misdemeanor, or new felony. Absconded refers to probationers who become fugitives and are no longer compliant with probation supervision.

³**Total Terminations:** This table includes: successful, revocations and absconders from probation supervision. Additional types of juvenile probation closures are included in Table 73.

Table 73:
Colorado State Juvenile Regular Probation
All Probation Supervision Closure Types
Fiscal Year 2019

							Commi	•								
T)/DE	_		_				Correct		_		_	_	Administ		TOT	
TYPE:	Succe	ssful	Revo	ked	Absco	nded	Discha	arge	Depo	rted	Dea	th	Closu	ıre	CLOS	URES
DISTRICT	Number	%	Number	%	Number	%	Number	%	Number	%	Number	%	Number	%	Number	%
1	126	69%	46	25%	8	4%	0	0%	1	1%	1	1%	0	0%	182	100%
2J	146	73%	46	23%	4	2%	0	0%	0	0%	3	2%	1	1%	200	100%
3	4	44%	1	11%	3	33%	0	0%	0	0%	1	11%	0	0%	9	100%
4	188	68%	69	25%	15	5%	0	0%	0	0%	3	1%	2	1%	277	100%
5	30	88%	4	12%	0	0%	0	0%	0	0%	0	0%	0	0%	34	100%
6	10	67%	4	27%	1	7%	0	0%	0	0%	0	0%	0	0%	15	100%
7	33	85%	3	8%	2	5%	0	0%	0	0%	0	0%	1	3%	39	100%
8	115	86%	12	9%	6	5%	0	0%	0	0%	0	0%	0	0%	133	100%
9	25	76%	8	24%	0	0%	0	0%	0	0%	0	0%	0	0%	33	100%
10	53	68%	23	29%	2	3%	0	0%	0	0%	0	0%	0	0%	78	100%
11	24	86%	3	11%	1	4%	0	0%	0	0%	0	0%	0	0%	28	100%
12	17	74%	5	22%	1	4%	0	0%	0	0%	0	0%	0	0%	23	100%
13	39	87%	5	11%	1	2%	0	0%	0	0%	0	0%	0	0%	45	100%
14	12	86%	2	14%	0	0%	0	0%	0	0%	0	0%	0	0%	14	100%
15	14	88%	2	13%	0	0%	0	0%	0	0%	0	0%	0	0%	16	100%
16	9	90%	1	10%	0	0%	0	0%	0	0%	0	0%	0	0%	10	100%
17	157	69%	61	27%	9	4%	0	0%	0	0%	1	0%	1	0%	229	100%
18	245	78%	46	15%	22	7%	0	0%	0	0%	1	0%	0	0%	314	100%
19	146	70%	54	26%	8	4%	0	0%	0	0%	0	0%	0	0%	208	100%
20	60	85%	10	14%	1	1%	0	0%	0	0%	0	0%	0	0%	71	100%
21	49	64%	24	31%	3	4%	0	0%	0	0%	0	0%	1	1%	77	100%
22	6	55%	4	36%	1	9%	0	0%	0	0%	0	0%	0	0%	11	100%
STATE	1,508	74%	433	21%	88	4%	0	0%	1	0%	10	0%	6	0%	2,046	100%

Chang	e of Venue ¹
Numbe	er %
42	1
24	2J
1	3
16	4
2	5
0	6
7	7
12	8
0	9
7	10
3 2 8	11
2	12
8	13
2	14
	15
1	16
37	17
62	18
22	19
11	20 21
2	22
	STATE
273	STATE

¹Change of Venue: Beginning in FY 2008 change of venue cases were removed from "Total Closures" because they are accounted for within the existing closure categories. They are reported separately to track change of venue cases transfered between courts.

Table 74:
Colorado State Juvenile Regular Probation
Type of Revocation
Fiscal Year 2019

TYPE:	New Fe	elony ¹	New Misde	emeanor²	Techr	nical ³	TOTAL REVO	OCATIONS⁴
DISTRICT	Number	%	Number	%	Number	%	Number	%
1	3	7%	7	15%	36	78%	46	100%
2J	18	39%	4	9%	24	52%	46	100%
3	0	0%	0	0%	1	100%	1	100%
4	17	25%	6	9%	46	67%	69	100%
5	1	25%	1	25%	2	50%	4	100%
6	0	0%	0	0%	4	100%	4	100%
7	2	67%	0	0%	1	33%	3	100%
8	3	25%	2	17%	7	58%	12	100%
9	1	13%	0	0%	7	88%	8	100%
10	4	17%	5	22%	14	61%	23	100%
11	0	0%	0	0%	3	100%	3	100%
12	0	0%	1	20%	4	80%	5	100%
13	1	20%	2	40%	2	40%	5	100%
14	0	0%	0	0%	2	100%	2	100%
15	0	0%	2	100%	0	0%	2	100%
16	0	0%	0	0%	1	100%	1	100%
17	10	16%	13	21%	38	62%	61	100%
18	11	24%	9	20%	26	57%	46	100%
19	7	13%	5	9%	42	78%	54	100%
20	0	0%	1	10%	9	90%	10	100%
21	10	42%	5	21%	9	38%	24	100%
22	0	0%	0	0%	4	100%	4	100%
STATE	88	20%	63	15%	282	65%	433	100%

¹New Felony: Includes revocations for a new felony offense committed while on probation supervision.

²New Misdemeanor: Includes revocations for a new misdemeanor offense committed while on probation supervision.

³Technical: Includes revocations for technical probation supervision violations (e.g. drug use, non-compliance).

⁴**Total Revocations:** Total includes all felony, misdemeanor, and technical violations resulting in a revocation from probation.

Table 75:
Colorado State Juvenile Regular Probation
Length of Stay
Fiscal Year 2019

TYPE:	0-3 mc	nths	4-6 mo	nths	7-12 m	onths	13-18 m	onths	19-24 m	onths	25 + m	onths	TOTAL CL	OSURES
DISTRICT	Number	%	Number	%	Number	%	Number	%	Number	%	Number	%	Number	%
1	30	16%	25	14%	49	27%	34	19%	27	15%	17	9%	182	100%
2J	21	11%	9	5%	56	28%	44	22%	35	18%	35	18%	200	100%
3	1	11%	2	22%	2	22%	2	22%	1	11%	1	11%	9	100%
4	17	6%	15	5%	103	37%	54	19%	50	18%	38	14%	277	100%
5	2	6%	2	6%	14	41%	8	24%	7	21%	1	3%	34	100%
6	2	13%	2	13%	2	13%	5	33%	2	13%	2	13%	15	100%
7	3	8%	4	10%	20	51%	0	0%	7	18%	5	13%	39	100%
8	5	4%	43	32%	47	35%	29	22%	3	2%	6	5%	133	100%
9	1	3%	4	12%	14	42%	11	33%	2	6%	1	3%	33	100%
10	11	14%	23	29%	23	29%	10	13%	7	9%	4	5%	78	100%
11	1	4%	3	11%	15	54%	4	14%	3	11%	2	7%	28	100%
12	2	9%	4	17%	9	39%	2	9%	4	17%	2	9%	23	100%
13	4	9%	6	13%	24	53%	3	7%	3	7%	5	11%	45	100%
14	0	0%	3	21%	3	21%	3	21%	4	29%	1	7%	14	100%
15	2	13%	4	25%	7	44%	1	6%	0	0%	2	13%	16	100%
16	0	0%	3	30%	3	30%	2	20%	1	10%	1	10%	10	100%
17	16	7%	22	10%	94	41%	42	18%	33	14%	22	10%	229	100%
18	44	14%	58	18%	82	32%	66	21%	21	7%	43	14%	314	106%
19	12	6%	55	26%	67	32%	32	15%	26	13%	16	8%	208	100%
20	9	13%	15	21%	25	35%	9	13%	9	13%	4	6%	71	100%
21	8	10%	13	17%	28	36%	12	16%	8	10%	8	10%	77	100%
22	1	9%	3	27%	4	36%	3	27%	0	0%	0	0%	11	100%
STATE	192	9%	318	16%	691	34%	376	18%	253	12%	216	11%	2,046	100%

Table 76:
Colorado State Juvenile Regular Probation
Active Client Risk¹ Levels on June 30, 2019
Fiscal Year 2019

Risk Levels:	New: w/in the 30 days o supervision s date	of	Maxir	num	Med	ium	Minin	num	Admini	strative	Comm Correc		Inters Transf Another	er to	TOTAL JUVE CLIE	NILE
DISTRICT	Number	%	Number	%	Number	%	Number	%	Number	%	Number	%	Number	%	Number	%
1	6 3	3%	63	28%	82	36%	41	18%	28	12%	2	1%	7	3%	229	100%
2J	5 2	2%	88	27%	89	28%	92	28%	49	15%	0	0%	0	0%	323	100%
3	2 1	3%	6	40%	4	27%	2	13%	1	7%	0	0%	0	0%	15	100%
4	5 1	1%	80	15%	162	31%	192	37%	60	11%	1	0%	23	4%	523	100%
5	3 5	5%	17	28%	19	32%	16	27%	3	5%	2	3%	0	0%	60	100%
6	0 ()%	3	12%	7	27%	11	42%	1	4%	1	4%	3	12%	26	100%
7	1 2	2%	9	18%	14	29%	19	39%	3	6%	1	2%	2	4%	49	100%
8	22 9	9%	88	37%	63	27%	36	15%	23	10%	0	0%	3	1%	235	100%
9	0 ()%	6	11%	10	19%	28	53%	8	15%	1	2%	0	0%	53	100%
10	4 5	5%	20	26%	23	30%	14	18%	13	17%	2	3%	0	0%	76	100%
11	1 3	3%	9	23%	3	8%	9	23%	14	36%	0	0%	3	8%	39	100%
12	0 ()%	8	23%	5	14%	13	37%	8	23%	0	0%	1	3%	35	100%
13	5 7	7%	20	27%	10	14%	24	33%	6	8%	3	4%	5	7%	73	100%
14	0 ()%	4	16%	11	44%	7	28%	0	0%	1	4%	2	8%	25	100%
15	0 ()%	1	5%	6	30%	11	55%	1	5%	1	5%	0	0%	20	100%
16	0 ()%	4	20%	3	15%	11	55%	2	10%	0	0%	0	0%	20	100%
17	14 5	5%	66	22%	76	25%	68	22%	73	24%	0	0%	6	2%	303	100%
18	25 5	5%	64	13%	176	35%	158	31%	60	12%	1	0%	20	4%	504	100%
19	12 4	1%	38	14%	90	32%	101	36%	34	12%	0	0%	5	2%	280	100%
20	4 4	1%	23	26%	26	29%	24	27%	7	8%	3	3%	2	2%	89	100%
21	7 5	5%	20	14%	41	28%	51	35%	25	17%	2	1%	0	0%	146	100%
22	1 3	3%	6	21%	5	17%	11	38%	5	17%	1	3%	0	0%	29	100%
STATE	117 4	1%	643	20%	925	29%	939	30%	424	13%	22	1%	82	3%	3,152	100%

¹Active Client Risk Levels: This data includes regular juvenile supervision, juvenile sex offender, problem solving court and mental disorder clients. Detailed supervision levels for each regular juvenile supervision, juveniles who have committed sexual offenses, problem solving court and mental disorder clients can be found on Tables 77 and 78.

Table 77:

Colorado State Juvenile Regular Probation Active Regular Juvenile and Juveniles Who Have Committed Sexual Offenses Client Risk Levels on June 30, 2019 Fiscal Year 2019

				Regular	Juvenile	Super	vision			
Risk Level:	Reg Maxi	ular mum	Reg Med	ular lium	Reg Minin		Reg Adminis		Reg To	
DISTRICT	Number	%	Number	%	Number	%	Number	%	Number	%
1	35	22%	54	34%	40	25%	28	18%	157	100%
2J	66	29%	71	31%	47	20%	47	20%	231	100%
3	4	36%	4	36%	2	18%	1	9%	11	100%
4	68	18%	121	32%	131	35%	59	16%	379	100%
5	15	30%	17	34%	15	30%	3	6%	50	100%
6	2	11%	5	26%	11	58%	1	5%	19	100%
7	6	15%	14	35%	17	43%	3	8%	40	100%
8	71	37%	62	32%	36	19%	23	12%	192	100%
9	6	13%	9	20%	23	51%	7	16%	45	100%
10	19	30%	19	30%	13	20%	13	20%	64	100%
11	8	24%	3	9%	8	24%	14	42%	33	100%
12	8	24%	5	15%	12	36%	8	24%	33	100%
13	7	17%	9	22%	21	51%	4	10%	41	100%
14	2	11%	10	56%	6	33%	0	0%	18	100%
15	1	7%	4	27%	9	60%	1	7%	15	100%
16	4	21%	3	16%	10	53%	2	11%	19	100%
17	61	26%	55	23%	53	22%	68	29%	237	100%
18	52	13%	157	38%	147	35%	60	14%	416	100%
19	30	14%	55	25%	99	46%	33	15%	217	100%
20	22	32%	21	30%	19	28%	7	10%	69	100%
21	16	14%	33	29%	40	35%	25	22%	114	100%
22	6	22%	5	19%	11	41%	5	19%	27	100%
STATE	509	21%	736	30%	770	32%	412	17%	2,427	100%

		Juv	eniles Wh	no Have (Committ	ed Sex	ual Offer	ıses (JS	 60) ¹	
Risk Level:	JS Maxi		JS	SO dium	JS Minir	60	JS6 Adminis	60	JS Tot	_
DISTRICT	Number	%	Number	%	Number	%	Number	%	Number	%
1	26	52%	24	48%	0	0%	0	0%	50	100%
2J	8	12%	14	21%	44	67%	0	0%	66	100%
3	0	0%	0	0%	0	0%	0	0%	0	0%
4	12	10%	41	36%	61	53%	1	1%	115	100%
5	1	25%	2	50%	1	25%	0	0%	4	100%
6	1	33%	2	67%	0	0%	0	0%	3	100%
7	3	60%	0	0%	2	40%	0	0%	5	100%
8	10	100%	0	0%	0	0%	0	0%	10	100%
9	0	0%	1	0%	5	0%	1	0%	7	0%
10	1	17%	4	67%	1	17%	0	0%	6	100%
11	1	50%	0	0%	1	50%	0	0%	2	100%
12	0	0%	0	0%	1	100%	0	0%	1	100%
13	7	54%	1	8%	3	23%	2	15%	13	100%
14	2	50%	1	25%	1	25%	0	0%	4	100%
15	0	0%	2	50%	2	50%	0	0%	4	100%
16	0	0%	0	0%	1	100%	0	0%	1	100%
17	4	9%	19	44%	15	35%	5	12%	43	100%
18	10	30%	14	42%	9	27%	0	0%	33	100%
19	5	14%	28	78%	2	6%	1	3%	36	100%
20	1	14%	1	14%	5	71%	0	0%	7	100%
21	4	17%	8	35%	11	48%	0	0%	23	100%
22	0	0%	0	0%	0	0%	0	0%	0	0%
STATE	96	22%	162	37%	165	38%	10	2%	433	100%

¹This chart does not include juveniles who have committed sexual offenses who have been placed on Juvenile Intensive Supervision Probation (JISP). Colorado does not currently have a Sex Offender Intensive Supervision Program (SOISP) for juveniles who have committed sexual offenses.

Table 78:

Colorado State Juvenile Regular Probation Active Problem Solving Court and Mental Disorder Client Risk Levels on June 30, 2019 Fiscal Year 2019

				Problem	Solving	Court	(PSC)			
Risk Level:		SC imum	_	SC dium	PS: Minin	-	PS Adminis	_	PS TOT	
DISTRICT	Number	%	Number	%	Number	%	Number	%	Number	%
1	2	29%	4	57%	1	14%	0	0%	7	100%
2J	13	76%	1	6%	1	6%	2	12%	17	100%
3	1	100%	0	0%	0	0%	0	0%	1	100%
4	0	0%	0	0%	0	0%	0	0%	0	0%
5	0	0%	0	0%	0	0%	0	0%	0	0%
6	0	0%	0	0%	0	0%	0	0%	0	0%
7	0	0%	0	0%	0	0%	0	0%	0	0%
8	7	100%	0	0%	0	0%	0	0%	7	100%
9	0	0%	0	0%	0	0%	0	0%	0	0%
10	0	0%	0	0%	0	0%	0	0%	0	0%
11	0	0%	0	0%	0	0%	0	0%	0	0%
12	0	0%	0	0%	0	0%	0	0%	0	0%
13	0	0%	0	0%	0	0%	0	0%	0	0%
14	0	0%	0	0%	0	0%	0	0%	0	0%
15	0	0%	0	0%	0	0%	0	0%	0	0%
16	0	0%	0	0%	0	0%	0	0%	0	0%
17	1	33%	2	67%	0	0%	0	0%	3	100%
18	0	0%	0	0%	0	0%	0	0%	0	0%
19	0	0%	0	0%	0	0%	0	0%	0	0%
20	0	0%	0	0%	0	0%	0	0%	0	0%
21	0	0%	0	0%	0	0%	0	0%	0	0%
22	0	0%	0	0%	0	0%	0	0%	0	0%
STATE	24	69%	7	20%	2	6%	2	6%	35	100%

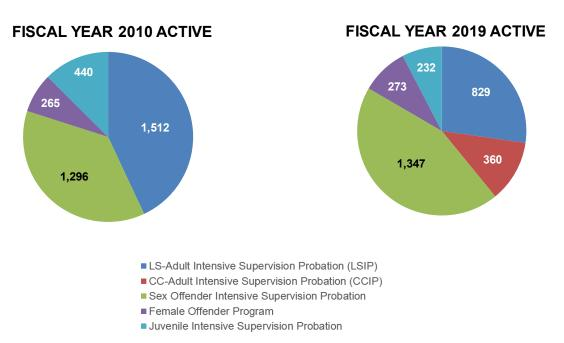
				Ment	tal Disord	der (MI	D)			
Risk Level:		ID imum	M Med	ID dium	ME Minin		MI Adminis		MI Tot	
DISTRICT	Number	%	Number	%	Number	%	Number	%	Number	%
1	0	0%	0	0%	0	0%	0	0%	0	0%
2J	1	25%	3	75%	0	0%	0	0%	4	100%
3	1	0%	0	0%	0	0%	0	0%	1	0%
4	0	0%	0	0%	0	0%	0	0%	0	0%
5	1	100%	0	0%	0	0%	0	0%	1	100%
6	0	0%	0	0%	0	0%	0	0%	0	0%
7	0	0%	0	0%	0	0%	0	0%	0	0%
8	0	0%	1	100%	0	0%	0	0%	1	100%
9	0	0%	0	0%	0	0%	0	0%	0	0%
10	0	0%	0	0%	0	0%	0	0%	0	0%
11	0	0%	0	0%	0	0%	0	0%	0	0%
12	0	0%	0	0%	0	0%	0	0%	0	0%
13	6	100%	0	0%	0	0%	0	0%	6	100%
14	0	0%	0	0%	0	0%	0	0%	0	0%
15	0	0%	0	0%	0	0%	0	0%	0	0%
16	0	0%	0	0%	0	0%	0	0%	0	0%
17	0	0%	0	0%	0	0%	0	0%	0	0%
18	2	22%	5	56%	2	22%	0	0%	9	100%
19	3	0%	7	0%	0	0%	0	0%	10	0%
20	0	0%	4	100%	0	0%	0	0%	4	100%
21	0	0%	0	0%	0	0%	0	0%	0	0%
22	0	0%	0	0%	0	0%	0	0%	0	0%
STATE	14	39%	20	56%	2	6%	0	0%	36	100%



Intensive Probation Programs

Intensive programs are created in statute or otherwise established to provide the courts and probation with community supervision options for higher-risk offenders. Three main goals drive intensive probation programs: to assess criminal risk and target offenders' service needs that relate to ongoing criminal activity; provide the highest level of supervision available; and identify and make referrals for appropriate treatment and services to reduce criminal behavior. Probationers must meet certain criteria, based on assessed risk and need, before being placed in intensive probation programs. These programs offer risk/need assessments, offense-specific treatment, electronic monitoring, and cognitive skills training. Due to the significant number of supervision requirements, and the level of risk, the number of probationers assigned to an intensive program caseload is capped at 18-30 individuals, depending on the program. The sections that follow present detailed and summary information pertaining to each of the intensive programs Colorado Probation employs to effectively supervise its clients.

Chart 15: Probation Intensive Program Active Population as of June 30 Proportion of Probationers by Intensive Program- Ten Year Comparison



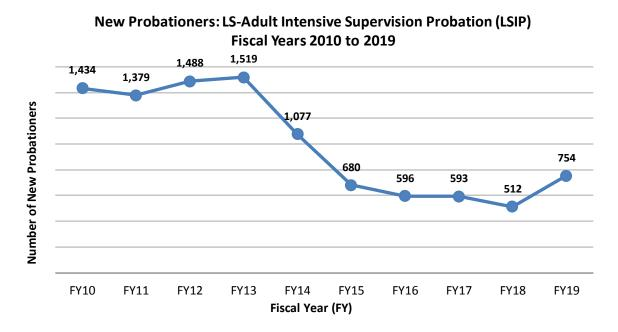
Note: CC-Adult Intensive Supervision Probation (CCIP) is a new intensive program that began in FY 2019.



LS-Adult Intensive Supervision Probation (LSIP)

Adult Intensive Supervision Probation was implemented statewide in FY 1982 as a community sentencing alternative to incarceration for selected high-risk adult offenders with extensive criminal histories. AISP remains a sentencing option in cases where the offense date occurred before October 1, 2013. Pursuant to HB13-250, offenses committed after October 1, 2013 are subject to eligibility screening and placement in intensive programs, based on the standardized offenderassessment, pursuant to (§16-11.5-102, C.R.S.). The AISP program was modified and renamed in2013, following the passage of HB13-250. LSIP targets the higher risk/lower needs (absence of substance dependence and mental health issues) probationers. The program is designed to address specific criminogenic needs with intensive interventions. The program also requiresaccountability, with the goals of enhanced public safety through behavior change. A probationer may be enrolled in this program after the initial assessments are completed or when a reassessment indicates the probationer's risk of re-offense has increased, and the probationer meets the acceptance criteria of the intensive program.

In FY 2019 there were 754 new probationers placed in LSIP and on June 30, 2019 there were 829 on LSIP. In FY 2019 the program successfully terminated 62 probationers from the LSIP program who might otherwise have served sentences in jail, Community Corrections or the Department of Corrections. Additionally, 155 probationers successfully completed the intensive program and were transferred to regular probation for the remainder of their sentence.



Note: In 2013 statute changes altered the way in which probationers were placed in intensive programs. In FY2019, computer programming was completed allowing probation departments better access to information which likely increased intensive program placements.

Table 79:
Colorado State Probation Intensive Programs
LS-Adult Intensive Supervision Probation (LSIP)
New Clients by Order Type
Fiscal Year 2019

	Prob	ation	Courtesy Tra other Co Probation	lorado	Interstate Tr Color		Total New	<i>ı</i> Clients
DISTRICT	Number	%	Number	%	Number	%	Number	%
1	48	84%	9	16%	0	0%	57	100%
2	184	96%	4	2%	3	2%	191	100%
3	0	100%	0	0%	0	0%	0	100%
4	70	96%	2	3%	1	1%	73	100%
5	5	83%	1	17%	0	0%	6	100%
6	0	0%	0	0%	0	0%	0	0%
7	0	0%	0	0%	0	0%	0	0%
8	37	93%	2	5%	1	3%	40	100%
9	0	0%	0	0%	0	0%	0	0%
10	23	85%	2	7%	2	7%	27	100%
11	0	0%	0	0%	0	0%	0	0%
12	10	91%	1	9%	0	0%	11	100%
13	14	78%	3	17%	1	6%	18	100%
14	0	0%	0	0%	0	0%	0	0%
15	0	0%	0	0%	0	0%	0	0%
16	3	75%	1	25%	0	0%	4	100%
17	140	88%	15	9%	4	3%	159	100%
18	41	69%	17	29%	1	2%	59	100%
19	60	77%	16	21%	2	3%	78	100%
20	22	96%	1	4%	0	0%	23	100%
21	6	86%	1	14%	0	0%	7	100%
22	1	100%	0	0%	0	0%	1	100%
TOTAL	664	88%	75	10%	15	2%	754	100%

¹LS-Adult Intensive Supervision Probation (LSIP): The AISP program was modified and renamed in 2013, following the passage of HB13-250. LSIP targets the higher risk/lower needs (absence of substance dependence and mental health issues) probationers.

Table 80:

Colorado State Probation Intensive Programs LS-Adult Intensive Supervision Probation (LSIP) Successful/Unsuccessful Terminations Fiscal Year 2019

Successful Program Completion Transfer to Regular Probation ¹		TYPE:	SUCCESSFUL T Succe (no longer or	ssful	UNS		TERMINATIONS	-	TOTAL TERM	INATIONS⁴
Number	П	DISTRICT	Number	%	Number	%	Number	%	Number	%
12		1	4	16%	19	76%	2	8%	25	100%
34		2	10	30%	10	30%	13	39%	33	100%
0		3	0	0%	0	0%	0	0%	0	0%
8		4	6	24%	15	60%	4	16%	25	100%
1		5	1	50%	0	0%	1	50%	2	100%
0		6	0	0%	0	0%	0	0%	0	0%
0		7	0	0%	0	0%	0	0%	0	0%
13		8	3	21%	9	64%	2	14%	14	100%
0		9	0	0%	0	0%	0	0%	0	0%
1		10	8	44%	7	39%	3	17%	18	100%
0		11	0	0%	0	0%	0	0%	0	0%
2		12	0	0%	3	100%	0	0%	3	100%
2		13	1	25%	2	50%	1	25%	4	100%
0		14	0	0%	0	0%	0	0%	0	0%
0		15	0	0%	0	0%	0	0%	0	0%
1		16	0	0%	0	0%	0	0%	0	0%
32		17	15	31%	25	52%	8	17%	48	100%
20		18	5	19%	16	59%	6	22%	27	100%
22		19	3	12%	16	64%	6	24%	25	100%
4		20	4	80%	1	20%	0	0%	5	100%
2		21	2	33%	3	50%	1	17%	6	100%
1		22	0	0%	1	0%	0	0%	1	0%
155		STATE	62	26%	127	54%	47	20%	236	100%

¹Successful Program Completion Transfer to Regular Probation: In FY2018 those transferring to regular probation have been removed from the Successful Termination and reported separately. In previous annual reports they were combined. To see a complete list of all Intensive program transitions to regular probation see the Intensive Summary Table 99.

²Successful Terminations: This column includes those probationers that have terminated from probation while on LSIP and are no longer on probation.

³Unsuccessful Terminations: This column includes LSIP probationers who were revoked or absconded. A revocation is defined as a termination from LSIP for a technical violation, new misdemeanor, or new felony offense. A revocation to Community Corrections is NOT included in this section because these probationers are still under the supervision and jurisdiction of probation. Absconded refers to probationers who become fugitives and are no longer compliant with probation supervision.

⁴Total Terminations: This table includes: revocations, absconders and successful terminations from probation supervision. Additional types of of LSIP discharges are included in Table 81.

Table 81:
Colorado State Probation Intensive Programs
LS-Adult Intensive Supervision Probation (LSIP)
Discharges

Fiscal Year 2019

	Prog Comp Trans Reg	essful gram bletion sfer to jular pation	Com Progr Iong	essful: pleted ram no ger on pation	Absc	onded	Com	tenced to munity ections	Rev	oked	Dep	orted	De	eath		strative sure	And Spec	sfer to other ialized gram	Total Dis	scharges
DISTRICT	#	%	#	%	#	%	#	%	#	%	#	%	#	%	#	%	#	%	#	%
1	12	29%	4	10%	2	5%	4	10%	19	46%	0	0%	0	0%	0	0%	0	0%	41	100%
2	34	42%	10	12%	13	16%	14	17%	10	12%	0	0%	0	0%	0	0%	0	0%	81	100%
3	0	0%	0	0%	0	0%	0	0%	0	0%	0	0%	0	0%	0	0%	0	0%	0	0%
4	8	21%	6	15%	4	10%	4	10%	15	38%	0	0%	0	0%	0	0%	2	5%	39	100%
5	1	33%	1	33%	1	33%	0	0%	0	0%	0	0%	0	0%	0	0%	0	0%	3	100%
6	0	0%	0	0%	0	0%	0	0%	0	0%	0	0%	0	0%	0	0%	0	0%	0	0%
7	0	0%	0	0%	0	0%	0	0%	0	0%	0	0%	0	0%	0	0%	0	0%	0	0%
8	13	41%	3	9%	2	6%	5	16%	9	28%	0	0%	0	0%	0	0%	0	0%	32	100%
9	0	100%	0	0%	0	0%	0	0%	0	0%	0	0%	0	0%	0	0%	0	0%	0	100%
10	1	5%	8	38%	3	14%	1	5%	7	33%	0	0%	1	5%	0	0%	0	0%	21	100%
11	0	0%	0	0%	0	0%	0	0%	0	0%	0	0%	0	0%	0	0%	0	0%	0	0%
12	2	40%	0	0%	0	0%	0	0%	3	60%	0	0%	0	0%	0	0%	0	0%	5	100%
13	2	25%	1	13%	1	13%	1	13%	2	25%	0	0%	1	13%	0	0%	0	0%	8	100%
14	0	0%	0	0%	0	0%	0	0%	0	0%	0	0%	0	0%	0	0%	0	0%	0	0%
15	0	0%	0	0%	0	0%	0	0%	0	0%	0	0%	0	0%	0	0%	0	0%	0	0%
16	1	50%	0	0%	0	0%	1	50%	0	0%	0	0%	0	0%	0	0%	0	0%	2	100%
17	32	36%	15	17%	8	9%	9	10%	25	28%	0	0%	0	0%	0	0%	1	1%	90	100%
18	20	41%	5	10%	6	12%	1	2%	16	33%	0	0%	1	2%	0	0%	0	0%	49	100%
19	22	40%	3	5%	6	11%	5	9%	16	29%	0	0%	0	0%	0	0%	3	5%	55	100%
20	4	40%	4	40%	0	0%	1	10%	1	10%	0	0%	0	0%	0	0%	0	0%	10	100%
21	2	22%	2	22%	1	11%	1	11%	3	33%	0	0%	0	0%	0	0%	0	0%	9	100%
22	1	50%	0	0%	0	0%	0	0%	1	50%	0	0%	0	0%	0	0%	0	0%	2	100%
TOTAL	155	35%	62	14%	47	11%	47	11%	127	28%	0	0%	3	1%	0	0%	6	1%	447	100%

0	
	ırtesy
l rar	sfers ¹
#	District
8	1
1	2
0	3
4	4
0	5
0	6
0	7
0	8
0	9
4	10
0	11
0	12
1	13
0	14
0	15
0	16
9	17
8	18
9	19
1	20
1	21
0	22
46	STATE

¹Courtesy Transfers: Beginning in FY 2008 courtesy transfers were removed from "Total Discharges" because they are accounted for within the existing discharge categories. They are reported separately to track the cases transferred between districts.

Table 82:
Colorado State Probation Intensive Programs
LS-Adult Intensive Supervision Probation (LSIP)
Type of Revocation
Fiscal Year 2019

	Revo New Fo			oked: lemeanor ²	Revo Techi		Total Rev	∕ocations⁴
DISTRICT	Number	%	Number	%	Number	%	Number	%
1	4	21%	2	11%	13	68%	19	100%
2	0	0%	0	0%	10	100%	10	100%
3	0	0%	0	0%	0	0%	0	0%
4	7	47%	2	13%	6	40%	15	100%
5	0	0%	0	0%	0	0%	0	0%
6	0	0%	0	0%	0	0%	0	0%
7	0	0%	0	0%	0	0%	0	0%
8	2	22%	4	44%	3	33%	9	100%
9	0	0%	0	0%	0	0%	0	0%
10	2	29%	1	14%	4	57%	7	100%
11	0	0%	0	0%	0	0%	0	0%
12	0	0%	1	33%	2	67%	3	100%
13	0	0%	0	0%	2	0%	2	0%
14	0	0%	0	0%	0	0%	0	0%
15	0	0%	0	0%	0	0%	0	0%
16	0	0%	0	0%	0	0%	0	0%
17	6	24%	2	8%	17	68%	25	100%
18	5	31%	2	13%	9	56%	16	100%
19	3	19%	5	31%	8	50%	16	100%
20	1	100%	0	0%	0	0%	1	100%
21	1	33%	0	0%	2	67%	3	100%
22	0	0%	1	100%	0	0%	1	100%
TOTAL	31	24%	20	16%	76	60%	127	100%

¹New Felony: Includes revocations for a new felony offense committed while on probation supervision.

²New Misdemeanor: Includes revocations for a new misdemeanor offense committed while on probation supervision.

³Technical: Includes revocations for technical probation supervision violations (e.g. drug use, non-compliance).

⁴Total Revocations: Total includes all felony, misdemeanor, and technical violations resulting in a revocation from probation.



CC-Adult Intensive Supervision Probation (CCIP)

Adult Intensive Supervision Probation was implemented statewide in FY 1982 as a community sentencing alternative to incarceration for selected high-risk adult offenders with extensive criminal histories. AISP remains a sentencing option in cases where the offense date occurred before October 1, 2013. Pursuant to HB13-250, offenses committed after October 1, 2013 are subject to eligibility screening and placement in intensive programs, based on the standardized offender assessment (§16-11.5-102, C.R.S.). The CCIP program was developed in FY 2019, with full implementation anticipated in FY 2020. Districts are beginning to enroll probationers, as they receive training in the new program. CCIP targets the higher risk/higher needs (significant disruptions due to substance abuse, mental health issues, and stability factors) probationers. The program is designed to address specific criminogenic needs with a variety of interventions. The program also requires accountability, with the goals of enhanced public safety through behavior change. A probationer may be enrolled in this program after the initial assessments are completed or when a reassessment indicates the probationer's risk of re-offense has increased, and the probationer meets the acceptance criteria of the intensive program.

In FY 2019 there were 418 new probationers placed in CCIP and on June 30, 2019 there were 360 on CCIP. In FY 2019 the program successfully terminated 4 probationers from the CCIP program who might otherwise have served sentences in jail, Community Corrections or the Department of Corrections. Additionally, 4 probationers successfully completed the intensive program and 29 were transferred to regular probation for the remainder of their sentence.

Table 83:
Colorado State Probation Intensive Programs
CC-Adult Intensive Supervision Probation (CCIP)

New Clients by Order Type
Fiscal Year 2019

	Prob	ation	Courtesy Tra other Co Probation	lorado	Interstate Tr Color		Total New	v Clients
DISTRICT	Number	%	Number	%	Number	%	Number	%
1	1	100%	0	0%	0	0%	1	100%
2	138	94%	7	5%	2	1%	147	100%
3	4	100%	0	0%	0	0%	4	100%
4	0	0%	0	0%	0	0%	0	0%
5	9	100%	0	0%	0	0%	9	100%
6	0	0%	0	0%	0	0%	0	0%
7	0	0%	0	0%	0	0%	0	0%
8	88	97%	3	3%	0	0%	91	100%
9	0	0%	0	0%	0	0%	0	0%
10	1	100%	0	0%	0	0%	1	100%
11	0	0%	0	0%	0	0%	0	0%
12	0	0%	0	0%	0	0%	0	0%
13	29	97%	1	3%	0	0%	30	100%
14	0	0%	0	0%	0	0%	0	0%
15	0	0%	0	0%	0	0%	0	0%
16	8	50%	3	50%	1	0%	12	100%
17	0	0%	0	0%	0	0%	0	0%
18	0	0%	0	0%	0	0%	0	0%
19	70	85%	11	13%	1	1%	82	100%
20	0	0%	0	0%	0	0%	0	0%
21	37	90%	4	10%	0	0%	41	100%
22	0	0%	0	0%	0	0%	0	0%
TOTAL	385	92%	29	7%	4	1%	418	100%

¹CC-Adult Intensive Supervision Probation (CCIP): The CCIP program was developed in FY 2019, with full implementation anticipated in FY 2020. Districts are beginning to enroll probationers, as they receive training in the new program. CCIP targets the higher risk/higher needs (significant disruptions due to substance abuse, mental health issues, and stability factors) probationers.

Table 84:

Colorado State Probation Intensive Programs CC-Adult Intensive Supervision Probation (CCIP) Successful/Unsuccessful Terminations Fiscal Year 2019

Successful Program Completion Transfer to Regular Probation ¹	TYPE:	Succ	TERMINATIONS ² cessful on Probation)	UN		TERMINATIONS		TOTAL TERM	linations⁴
Number	DISTRIC	T Number	%	Number	%	Number	%	Number	%
0	1	0	0%	0	0%	0	0%	0	0%
17	2	4	44%	2	22%	3	33%	9	100%
0	3	0	0%	0	0%	0	0%	0	0%
0	4	0	0%	0	0%	0	0%	0	0%
0	5	0	0%	0	0%	0	0%	0	0%
0	6	0	0%	0	0%	0	0%	0	0%
0	7	0	0%	0	0%	0	0%	0	0%
2	8	0	0%	4	80%	1	20%	5	100%
0	9	0	0%	0	0%	0	0%	0	0%
0	10	0	0%	0	0%	0	0%	0	0%
0	11	0	0%	0	0%	0	0%	0	0%
0	12	0	0%	0	0%	0	0%	0	0%
4	13	0	0%	2	100%	0	0%	2	100%
0	14	0	0%	0	0%	0	0%	0	0%
0	15	0	0%	0	0%	0	0%	0	0%
0	16	0	0%	0	0%	0	0%	0	0%
0	17	0	0%	0	0%	0	0%	0	0%
0	18	0	0%	0	0%	0	0%	0	0%
4	19	0	0%	2	100%	0	0%	2	100%
0	20	0	0%	0	0%	0	0%	0	0%
2	21	0	0%	4	80%	1	20%	5	100%
0	22	0	0%	0	0%	0	0%	0	0%
29	STATE	4	17%	14	61%	5	22%	23	100%

¹Successful Program Completion Transfer to Regular Probation: This column includes those probationers that have completed CCIP and transfered to regular supervision to finish their probation term. To see a complete list of all Intensive program transitions to regular probation see the Intensive Summary Table 99.

²Successful Terminations: This column includes those probationers that have terminated from probation while on CCIP and are no longer on probation.

³Unsuccessful Terminations: This column includes CCIP probationers who were revoked or absconded. A revocation is defined as a termination from CCIP for a technical violation, new misdemeanor, or new felony offense. A revocation to Community Corrections is NOT included in this section because these probationers are still under the supervision and jurisdiction of probation. Absconded refers to probationers who become fugitives and are no longer compliant with probation supervision.

⁴Total Terminations: This table includes: revocations, absconders and successful terminations from probation supervision. Additional types of of CCIP discharges are included in Table 85.

Table 85: Colorado State Probation Intensive Programs CC-Adult Intensive Supervision Probation (CCIP) Discharges Fiscal Year 2019

	Successful Program Completion Transfer to Regular Probation		Successful: Completed Program no longer on Probation Absconde		Re-Sentenced to Community Absconded Corrections			Rev							Transfer to Another Administrative Specialized Closure Program			Total Discharges			urtesy nsfers¹	
DISTRICT	#	%	#	%	#	%	#	%	#	%	#	%	#	%	#	%	#	%	#	%	#	Distric
1	0	0%	0	0%	0	0%	0	0%	0	0%	0	0%	0	0%	0	0%	0	0%	0	0%	0	1
2	17	65%	4	15%	3	12%	0	0%	2	8%	0	0%	0	0%	0	0%	0	0%	26	100%	2	2
3	0	0%	0	0%	0	0%	0	0%	0	0%	0	0%	0	0%	0	0%	0	0%	0	0%	0	3
4	0	0%	0	0%	0	0%	0	0%	0	0%	0	0%	0	0%	0	0%	0	0%	0	0%	0	4
5	0	0%	0	0%	0	0%	0	0%	0	0%	0	0%	0	0%	0	0%	0	0%	0	0%	0	5
6	0	0%	0	0%	0	0%	0	0%	0	0%	0	0%	0	0%	0	0%	0	0%	0	0%	0	6
7	0	0%	0	0%	0	0%	0	0%	0	0%	0	0%	0	0%	0	0%	0	0%	0	0%	0	7
8	2	20%	0	0%	1	10%	1	10%	4	40%	0	0%	0	0%	0	0%	2	20%	10	100%	1	8
9	0	0%	0	0%	0	0%	0	0%	0	0%	0	0%	0	0%	0	0%	0	0%	0	0%	0	9
10	0	0%	0	0%	0	0%	0	0%	0	0%	0	0%	0	0%	0	0%	0	0%	0	0%	0	10
11	0	0%	0	0%	0	0%	0	0%	0	0%	0	0%	0	0%	0	0%	0	0%	0	0%	0	11
12	0	0%	0	0%	0	0%	0	0%	0	0%	0	0%	0	0%	0	0%	0	0%	0	0%	0	12
13	4	57%	0	0%	0	0%	1	14%	2	29%	0	0%	0	0%	0	0%	0	0%	7	100%	0	13
14	0	0%	0	0%	0	0%	0	0%	0	0%	0	0%	0	0%	0	0%	0	0%	0	0%	0	14
15	0	0%	0	0%	0	0%	0	0%	0	0%	0	0%	0	0%	0	0%	0	0%	0	0%	0	15
16	0	0%	0	0%	0	0%	0	0%	0	0%	0	0%	0	0%	0	0%	0	0%	0	0%	0	16
17	0	0%	0	0%	0	0%	0	0%	0	0%	0	0%	0	0%	0	0%	0	0%	0	0%	0	17
18	0	0%	0	0%	0	0%	0	0%	0	0%	0	0%	0	0%	0	0%	0	0%	0	0%	0	18
19	4	36%	0	0%	0	0%	3	27%	2	18%	0	0%	0	0%	0	0%	2	18%	11	100%	0	19
20	0	0%	0	0%	0	0%	0	0%	0	0%	0	0%	0	0%	0	0%	0	0%	0	0%	0	20
21	2	20%	0	0%	1	10%	3	30%	4	40%	0	0%	0	0%	0	0%	0	0%	10	100%	1	21
22	0	0%	0	0%	0	0%	0	0%	0	0%	0	0%	0	0%	0	0%	0	0%	0	0%	0	22
TOTAL	29	45%	4	6%	5	8%	8	13%	14	22%	0	0%	0	0%	0	0%	4	6%	64	100%	4	STAT

¹Courtesy Transfers: Beginning in FY 2008 courtesy transfers were removed from "Total Discharges" because they are accounted for within the existing discharge categories. They are reported separately to track the cases transferred between districts.

Table 86:
Colorado State Probation Intensive Programs
CC-Adult Intensive Supervision Probation (CCIP)
Type of Revocation
Fiscal Year 2019

	Revol New Fe		Revo New Misd		Revo Techi		Total Revocations⁴		
DISTRICT	Number	%	Number	%	Number	%	Number	%	
1	0	0%	0	0%	0	0%	0	0%	
2	0	0%	1	50%	1	50%	2	100%	
3	0	0%	0	0%	0	0%	0	0%	
4	0	0%	0	0%	0	0%	0	0%	
5	0	0%	0	0%	0	0%	0	0%	
6	0	0%	0	0%	0	0%	0	0%	
7	0	0%	0	0%	0	0%	0	0%	
8	1	25%	0	0%	3	75%	4	100%	
9	0	0%	0	0%	0	0%	0	0%	
10	0	0%	0	0%	0	0%	0	0%	
11	0	0%	0	0%	0	0%	0	0%	
12	0	0%	0	0%	0	0%	0	0%	
13	0	0%	0	0%	2	100%	2	100%	
14	0	0%	0	0%	0	0%	0	0%	
15	0	0%	0	0%	0	0%	0	0%	
16	0	0%	0	0%	0	0%	0	0%	
17	0	0%	0	0%	0	0%	0	0%	
18	0	0%	0	0%	0	0%	0	0%	
19	0	0%	1	50%	1	50%	2	100%	
20	0	0%	0	0%	0	0%	0	0%	
21	0	0%	1	25%	3	75%	4	100%	
22	0	0%	0	0%	0	0%	0	0%	
TOTAL	1	7%	3	21%	10	71%	14	100%	

¹New Felony: Includes revocations for a new felony offense committed while on probation supervision.

²New Misdemeanor: Includes revocations for a new misdemeanor offense committed while on probation supervision.

³Technical: Includes revocations for technical probation supervision violations (e.g. drug use, non-compliance).

⁴**Total Revocations:** Total includes all felony, misdemeanor, and technical violations resulting in a revocation from probation.



Sex Offender Intensive Supervision Probation (SOISP)

Sex Offender Intensive Supervision Probation (SOISP) is designed to provide the highest levelof supervision to adult sex offenders who are placed on probation. Although initially created instatute in 1998 to address the risk posed by lifetime supervision cases, the Colorado Legislaturemade a significant change to the statute in 2001. Pursuant to HB01-1229, all felony sex offenders convicted on or after July 1, 2001 are statutorily mandated to be supervised by the Sex Offender Intensive Supervision Program (SOISP).

The goal of intensive supervision probation for any probationer is to minimize the risk to the public to the greatest extent possible by holding probationers accountable for their present and past anti-social and criminal behavior, decreasing risk factors and increasing protective factors along with encouraging pro-social skill building, and assisting the probationer's ability to repairthe harm caused by their actions, when possible. SOISP includes a combination of high level surveillance and monitoring; evidenced-based and best practice supervision strategies; physiological monitoring; and collaboration with Community Supervision Teams. Some sex offenders cannot or will not respond to treatment and there is no expectation that all sex offenders can be successful in treatment. Depending on the probationer, elements of community supervision may include restricted activities, daily contact with the probationer, curfew checks, home visitation, employment visitation and monitoring, drug and alcohol screening, and/or sex offense specific treatment to include the use of polygraph testing. SOISP consists of three phases, each with specific criteria that must be met prior to a reduction in the level of supervision. Movement within all phases is behaviorally-based and guided by specific criteria. Caseload sizes are capped at 25 probationers, for a program capacity of 1,150.

In FY 2019 there were 345 probationers sentenced to SOISP and on June 30, 2019 there were 1,347 probationers on SOISP. In FY 2019 the program successfully terminated 91 probationers (46%) from the SOISP program who might otherwise have served sentences in the Department of Corrections. Additionally, 76 probationers successfully completed SOISP and were transitioned to regular probation for the remainder of their sentence.

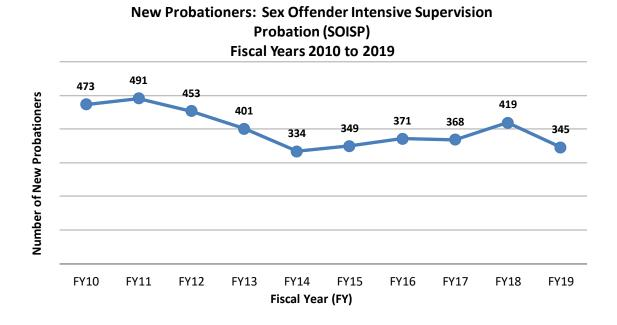


Table 87:
Colorado State Probation Intensive Programs
Sex Offender Intensive Supervision Probation (SOISP)
New Clients by Order Type
Fiscal Year 2019

	Direct Se	entence	Courtesy Tra other Co Probation	olorado	Interstate Ti Color		Total New Clients		
DISTRICT	Number %		Number	%	Number	%	Number	%	
1	38	86%	3	7%	3	7%	44	100%	
2	39	81%	9	19%	0	0%	48	100%	
3	0	100%	0	0%	0	0%	0	100%	
4	49	94%	3	6%	0	0%	52	100%	
5	3	100%	0	0%	0	0%	3	100%	
6	4	100%	0	0%	0	0%	4	100%	
7	1	50%	1	50%	0	0%	2	100%	
8	24	89%	3	11%	0	0%	27	100%	
9	0	0%	0	0%	0	0%	0	0%	
10	12	92%	1	8%	0	0%	13	100%	
11	0	0%	0	0%	0	0%	0	0%	
12	2	67%	0	0%	1	33%	3	100%	
13	5	71%	2	29%	0	0%	7	100%	
14	0	0%	0	0%	0	0%	0	0%	
15	0	0%	0	0%	0	0%	0	0%	
16	0	0%	0	0%	0	0%	0	0%	
17	18	90%	1	5%	1	5%	20	100%	
18	56	90%	5	8%	1	2%	62	100%	
19	19	76%	6	24%	0	0%	25	100%	
20	13	65%	7	35%	0	0%	20	100%	
21	10	71%	2	14%	2	14%	14	100%	
22	1	100%	0	0%	0	0%	1	100%	
TOTAL	294	85%	43	12%	8	2%	345	100%	

Table 88:

Colorado State Probation Intensive Programs Sex Offender Intensive Supervision Program (SOISP) Successful/Unsuccessful Terminations Fiscal Year 2019

Note: Approximately one-half of the SOISP probationers are serving indeterminate sentences (minimum of 10 years). Therefore, it is important to consider terminations within the context of the active SOISP caseload. Many more probationers are being successfully supervised (1,347) on SOISP than are terminating unsuccessfully (91) as reflected below in the 6/30/2019 active caseload and termination table.

Sex Offender Intensive Supervision Program (SOISP) Active as of 6/30/2019 ¹		Successful Program Completion Transfer to Regular Probation ²	TYPE:	Suc	TERMINATIONS ³ cessful on Probation)	UNS Revo		TERMINATIO Absco	-	TOTAL TERMINATIONS⁵	
DISTRICT	Number	Number	DISTRICT	Number	%	Number	%	Number	%	Number	%
1	125	7	1	22	65%	11	32%	1	3%	34	100%
2	159	2	2	7	17%	22	54%	12	29%	41	100%
3	1	0	3	0	0%	0	0%	0	0%	0	0%
4	224	24	4	10	29%	20	57%	5	14%	35	100%
5	11	0	5	2	50%	1	25%	1	25%	4	100%
6	7	3	6	1	100%	0	0%	0	0%	1	100%
7	5	0	7	0	0%	0	0%	0	0%	0	0%
8	116	11	8	5	38%	8	62%	0	0%	13	100%
9	6	1	9	0	0%	0	0%	0	0%	0	0%
10	54	0	10	5	56%	4	44%	0	0%	9	100%
11	22	0	11	0	0%	0	0%	0	0%	0	0%
12	9	0	12	1	33%	2	67%	0	0%	3	100%
13	23	1	13	1	100%	0	0%	0	0%	1	100%
14	0	0	14	0	0%	0	0%	0	0%	0	0%
15	1	0	15	0	0%	0	0%	0	0%	0	0%
16	4	0	16	0	0%	0	0%	0	0%	0	0%
17	83	4	17	9	75%	3	25%	0	0%	12	100%
18	249	7	18	20	71%	7	25%	1	4%	28	100%
19	105	0	19	3	38%	5	63%	0	0%	8	100%
20	79	7	20	1	33%	1	33%	1	33%	3	100%
21	51	8	21	4	80%	1	20%	0	0%	5	100%
22	13	1	22	0	0%	0	0%	0	0%	0	0%
STATE	1,347	76	STATE	91	46%	85	43%	21	11%	197	100%

¹Sex Offender Intensive Supervision Probation: The Non-SOISP sex offender population is included in the Regular Adult Probation Section.

²Successful Program Completion Transfer to Regular Probation: In FY2018 the transition program completions have been removed from the Successful Termination and reported seperately previous annual reports they were combined. To see a complete list of all Intensive program transitions to regular probation see the Intensive Summary Table 99.

³Successful Termination: This column includes those probationers that terminated from probation while on SOISP and are no longer on probation.

⁴Unsuccessful Terminations: These columns include SOISP probationers who were revoked or absconded. A revocation is defined as a termination from SOISP for a technical violation, new misdemeanor, or new felony offense. A revocation to Community Corrections is NOT included in this section. These probationers are not included on this table as they are still under the supervision and jurisdiction of probation. Absconded refers to probationers who become fugitives and are no longer compliant with probation supervision.

⁵Total Terminations: In this table only, the total terminations include: revocations, absconders and successful terminations from probation supervision. Additional types of SOISP discharges are included in Table 89.

Table 89:

Colorado State Probation Intensive Programs Sex Offender Intensive Supervision Probation (SOISP) Discharges Fiscal Year 2019

	Succe Trans Reg	fer to ular	Progr long	essful: oleted am no er on eation	Absco	nded	Re-Sente Comn Correc	nunity	Revo	ked	Dep	orted	D€	eath	Adminis Clos		Transi Anot Specia Prog	her Ilized	Total Dis	scharges
DISTRICT	Number	%	Number	%	Number	%	Number	%	Number	%	#	%	#	%	Number	%	Number	%	Number	%
1	7	15%	22	47%	1	2%	3	6%	11	23%	0	0%	2	4%	0	0%	1	2%	47	100%
2	2	4%	7	13%	12	21%	3	5%	22	39%	9	16%	1	2%	0	0%	0	0%	56	100%
3	0	0%	0	0%	0	0%	0	0%	0	0%	0	0%	0	0%	0	0%	0	0%	0	0%
4	24	36%	10	15%	5	8%	1	2%	20	30%	3	5%	2	3%	1	2%	0	0%	66	100%
5	0	0%	2	33%	1	17%	0	0%	1	17%	2	33%	0	0%	0	0%	0	0%	6	100%
6	3	50%	1	17%	0	0%	0	0%	0	0%	0	0%	1	17%	1	17%	0	0%	6	100%
7	0	0%	0	0%	0	0%	0	0%	0	0%	0	0%	0	0%	0	0%	0	0%	0	0%
8	11	38%	5	17%	0	0%	3	10%	8	28%	1	3%	1	3%	0	0%	0	0%	29	100%
9	1	100%	0	0%	0	0%	0	0%	0	0%	0	0%	0	0%	0	0%	0	0%	1	100%
10	0	0%	5	56%	0	0%	0	0%	4	44%	0	0%	0	0%	0	0%	0	0%	9	100%
11	0	0%	0	0%	0	0%	0	0%	0	0%	0	0%	0	0%	0	0%	0	0%	0	0%
12	0	0%	1	0%	0	0%	0	0%	2	0%	0	0%	1	0%	0	0%	0	0%	4	0%
13	1	33%	1	33%	0	0%	1	33%	0	0%	0	0%	0	0%	0	0%	0	0%	3	100%
14	0	0%	0	0%	0	0%	0	0%	0	0%	0	0%	0	0%	0	0%	0	0%	0	0%
15	0	0%	0	0%	0	0%	0	0%	0	0%	0	0%	0	0%	0	0%	0	0%	0	0%
16	0	0%	0	0%	0	0%	0	0%	0	0%	0	0%	0	0%	0	0%	0	0%	0	0%
17	4	20%	9	45%	0	0%	3	15%	3	15%	0	0%	0	0%	1	5%	0	0%	20	100%
18	7	18%	20	51%	1	3%	1	3%	7	18%	1	3%	2	5%	0	0%	0	0%	39	100%
19	0	0%	3	38%	0	0%	0	0%	5	63%	0	0%	0	0%	0	0%	0	0%	8	100%
20	7	70%	1	10%	1	10%	0	0%	1	10%	0	0%	0	0%	0	0%	0	0%	10	100%
21	8	57%	4	29%	0	0%	1	7%	1	7%	0	0%	0	0%	0	0%	0	0%	14	100%
22	1	50%	0	0%	0	0%	0	0%	0	0%	0	0%	1	50%	0	0%	0	0%	2	100%
TOTAL	76	24%	91	28%	21	7%	16	5%	85	27%	16	5%	11	3%	3	1%	1	0%	320	100%

	urtesy nsfers ¹
Number	
1	1
2	2
0	3
1	4
0	5
0	6
0	7
0	8
0	9
0	10
0	11
0	12
1	13
0	14
0	15
0	16
2	17
1	18
0	19
0	20
1	21
0	22
9	TOTAL

¹Courtesy Transfers: Beginning in FY 2008 courtesy transfers were removed from "Total Discharges" because they are accounted for within the existing discharge categories. These numbers are reported separately to track the cases transferred between districts.

Table 90:

Colorado State Probation Intensive Programs Sex Offender Intensive Supervision Probation (SOISP) Type of Revocation Fiscal Year 2019

	Revo		Revok New Misde		Revo Techi		Total Rev	ocations⁴
DISTRICT	Number	%	Number	%	Number	%	Number	%
1	2	18%	0	0%	9	82%	11	100%
2	3	14%	1	5%	18	82%	22	100%
3	0	0%	0	0%	0	0%	0	0%
4	3	15%	0	0%	17	85%	20	100%
5	1	100%	0	0%	0	0%	1	100%
6	0	0%	0	0%	0	100%	0	100%
7	0	0%	0	0%	0	0%	0	0%
8	0	0%	0	0%	8	100%	8	100%
9	0	0%	0	0%	0	0%	0	0%
10	0	0%	1	25%	3	75%	4	100%
11	0	0%	0	0%	0	0%	0	0%
12	0	0%	0	0%	2	0%	2	0%
13	0	0%	0	0%	0	0%	0	0%
14	0	0%	0	0%	0	0%	0	0%
15	0	0%	0	0%	0	0%	0	0%
16	0	0%	0	0%	0	0%	0	0%
17	1	33%	0	0%	2	67%	3	100%
18	0	0%	0	0%	7	100%	7	100%
19	0	0%	0	0%	5	100%	5	100%
20	0	0%	0	0%	1	100%	1	100%
21	1	100%	0	0%	0	0%	1	100%
22	0	0%	0	0%	0	0%	0	0%
TOTAL	11	13%	2	2%	72	85%	85	100%

¹New Felony: Includes revocations for a new felony offense committed while on probation supervision.

²New Misdemeanor: Includes revocations for a new misdemeanor offense committed while on probation supervision.

³**Technical:** Includes revocations for technical probation supervision violations (e.g. drug use, non-compliance) with probation terms and conditions.

⁴Total Revocations: Total includes all felony, misdemeanor, and technical violations resulting in a revocation from probation.



Female Offender Program (FOP)

The Female Offender Program was initially a grant funded pilot project developed in FY 1991to intervene in the lives of high risk, substance abusing female offenders. In FY 1995 theGeneral Assembly, based on the results of the pilot program, provided state funding to 10judicial districts to continue FOP. The program is designed to deliver intensive genderresponsive case management to include frequent contact, skill building, employment orvocational/educational efforts, drug testing, home visits, electronic monitoring, andparticipation in treatment, as needed. The program was terminated in FY 2004 as a result ofbudget reductions, despite significantly positive outcomes. In FY 2005 the program was againfunded to previous levels and eventually expanded statewide. The number of women assigned to each FOP officer is capped at 30. It should be noted, with the advent of the new CCIPprogram, the FOP program will be phased out, as CCIP is intended to target higher riskprobationers, with a variety of gender-responsive interventions. As districts begin to fullyimplement CCIP, we anticipate the FOP program to be phased out by the end of FY 2020.

In FY 2019 there were 212 female probationers placed in FOP and on June 30, 2019 there were 273 women in the program. In FY 2019, 23 women successfully completed the program who might otherwise have served sentences in jail, community corrections, or the Department of Corrections. Additionally, 78 probationers successfully completed FOP and were transitioned to regular probation for the remainder of their sentence.



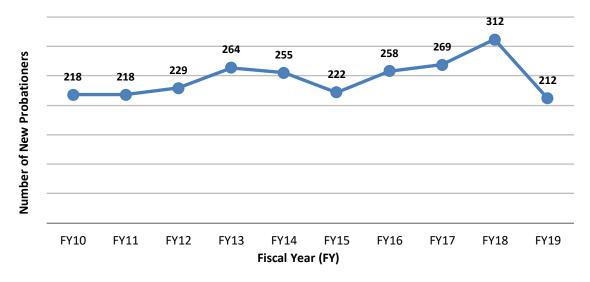


Table 91:
Colorado State Probation Intensive Programs
Female Offender Program (FOP)
New Clients by Order Type
Fiscal Year 2019

	Proba	ation	Courtesy Tra other Co Probation	olorado	Interstate Tr Color		Total New	<i>ı</i> Clients
DISTRICT	Number	%	Number	%	Number	%	Number	%
1	66	94%	4	6%	0	0%	70	100%
2	5	100%	0	0%	0	0%	5	100%
3	0	0%	0	0%	0	0%	0	0%
4	14	93%	1	7%	0	0%	15	100%
5	2	100%	0	0%	0	0%	2	100%
6	0	0%	0	0%	0	0%	0	0%
7	0	0%	0	0%	0	0%	0	0%
8	4	67%	2	33%	0	0%	6	100%
9	0	0%	0	0%	0	0%	0	0%
10	21	88%	3	13%	0	0%	24	100%
11	0	0%	0	0%	0	0%	0	0%
12	0	0%	0	0%	0	0%	0	0%
13	4	80%	1	20%	0	0%	5	100%
14	0	0%	0	0%	0	0%	0	0%
15	0	0%	0	0%	0	0%	0	0%
16	0	0%	0	0%	0	0%	0	0%
17	47	96%	2	4%	0	0%	49	100%
18	14	64%	8	36%	0	0%	22	100%
19	5	100%	0	0%	0	0%	5	100%
20	6	86%	1	14%	0	0%	7	100%
21	2	100%	0	0%	0	0%	2	100%
22	0	0%	0	0%	0	0%	0	0%
TOTAL	190	90%	22	10%	0	0%	212	100%

Table 92:

Colorado State Probation Intensive Programs Female Offender Program (FOP) Successful/Unsuccessful Terminations

Fiscal Year 2019

Successful Program Completion Transfer to Regular
Probation ¹
Number
16
2
0
4
3
0
0
7
0
6
0
0
2
0
0
0
18
5
5
9
1
0
78

	SUCCESSFUL T	ERMINATIONS ²	UN	ISUCCESSFUL	TERMINATIONS	\mathbf{S}^3		
TYPE:	Succe (no longer or		Revo	ked	Absco	nded	TOTAL TERM	IINATIONS⁴
DISTRICT	Number	%	Number	%	Number	%	Number	%
1	6	20%	21	70%	3	10%	30	100%
2	3	27%	4	36%	4	36%	11	100%
3	0	0%	0	0%	0	0%	0	0%
4	0	0%	8	100%	0	0%	8	100%
5	0	0%	2	100%	0	0%	2	100%
6	0	0%	0	0%	0	0%	0	0%
7	0	0%	0	0%	0	0%	0	0%
8	0	0%	3	0%	0	0%	3	0%
9	0	0%	0	0%	0	0%	0	0%
10	5	29%	8	47%	4	24%	17	100%
11	0	0%	0	0%	0	0%	0	0%
12	0	0%	0	0%	0	0%	0	0%
13	1	20%	3	60%	1	20%	5	100%
14	0	0%	0	0%	0	0%	0	0%
15	0	0%	0	0%	0	0%	0	0%
16	0	0%	0	0%	0	0%	0	0%
17	7	27%	13	50%	6	23%	26	100%
18	0	0%	2	50%	2	50%	4	100%
19	0	0%	3	100%	0	0%	3	100%
20	11	33%	1	33%	1	33%	3	100%
21	0	0%	7	70%	3	30%	10	100%
22	0	0%	0	0%	0	0%	0	0%
STATE	23	19%	75	61%	24	20%	122	100%

¹Successful Program Completion Transfer to Regular Probation: In FY2018 those transferring to regular probation have been removed from the Successful Termination and reported separately. In previous annual reports they were combined. To see a complete list of all Intensive program transitions to regular probation see the Intensive Summary Table 99.

Additional types of of FOP discharges are included in Table 93.

²Successful Terminations: This column includes those probationers that have terminated from probation while on FOP and are no longer on probation.

³Unsuccessful Terminations: This column includes FOP probationers who were revoked or absconded. A revocation is defined as a termination from FOP for a technical violation, new misdemeanor, or new felony offense. A revocation to Community Corrections is NOT included in this section because these probationers are still under the supervision and jurisdiction of probation. Absconded refers to probationers who become fugitives and are no longer compliant with probation supervision.

⁴**Total Terminations**: This table includes: revocations, absconders and successful terminations from probation supervision.

Table 93:

Colorado State Probation Intensive Programs Female Offender Program (FOP) Discharges Fiscal Year 2019

	Succe Prog Comp Transfer to Proba	ram letion o Regular	Succe Comp Progra Iongo Prob	oleted am no er on	Absco	nded	Re-Sente Comn Corre	nunity	Revo	oked	Dep	orted	De	ath	Adminis Clos		Transf Anot Specia Prog	her Ilized	To: Disch	
DISTRICT	Number	%	Number	%	Number	%	Number	%	Number	%	#	%	#	%	Number	%	Number	%	Number	%
1	16	27%	6	10%	3	5%	12	20%	21	35%	0	0%	0	0%	0	0%	2	3%	60	100%
2	2	15%	3	23%	4	31%	0	0%	4	31%	0	0%	0	0%	0	0%	0	0%	13	100%
3	0	0%	0	0%	0	0%	0	0%	0	0%	0	0%	0	0%	0	0%	0	0%	0	0%
4	4	33%	0	0%	0	0%	0	0%	8	67%	0	0%	0	0%	0	0%	0	0%	12	100%
5	3	60%	0	0%	0	0%	0	0%	2	40%	0	0%	0	0%	0	0%	0	0%	5	100%
6	0	0%	0	0%	0	0%	0	0%	0	0%	0	0%	0	0%	0	0%	0	0%	0	0%
7	0	0%	0	0%	0	0%	0	0%	0	0%	0	0%	0	0%	0	0%	0	0%	0	0%
8	7	54%	0	0%	0	0%	3	23%	3	23%	0	0%	0	0%	0	0%	0	0%	13	100%
9	0	0%	0	0%	0	0%	0	0%	0	0%	0	0%	0	0%	0	0%	0	0%	0	0%
10	6	26%	5	22%	4	17%	0	0%	8	35%	0	0%	0	0%	0	0%	0	0%	23	100%
11	0	0%	0	0%	0	0%	0	0%	0	0%	0	0%	0	0%	0	0%	0	0%	0	0%
12	0	0%	0	0%	0	0%	0	0%	0	0%	0	0%	0	0%	0	0%	0	0%	0	0%
13	2	18%	1	9%	1	9%	0	0%	3	27%	0	0%	0	0%	0	0%	4	36%	11	100%
14	0	0%	0	0%	0	0%	0	0%	0	0%	0	0%	0	0%	0	0%	0	0%	0	0%
15	0	0%	0	0%	0	0%	0	0%	0	0%	0	0%	0	0%	0	0%	0	0%	0	0%
16	0	0%	0	0%	0	0%	0	0%	0	0%	0	0%	0	0%	0	0%	0	0%	0	0%
17	18	31%	7	12%	6	10%	9	15%	13	22%	0	0%	0	0%	0	0%	6	10%	59	100%
18	5	50%	0	0%	2	20%	0	0%	2	20%	0	0%	0	0%	0	0%	1	10%	10	100%
19	5	31%	0	0%	0	0%	5	31%	3	19%	0	0%	0	0%	0	0%	3	19%	16	100%
20	9	75%	1	8%	1	8%	0	0%	1	8%	0	0%	0	0%	0	0%	0	0%	12	100%
21	1	7%	0	0%	3	20%	4	27%	7	47%	0	0%	0	0%	0	0%	0	0%	15	100%
22	0	0%	0	0%	0	0%	0	0%	0	0%	0	0%	0	0%	0	0%	0	0%	0	0%
TOTAL	78	31%	23	9%	24	10%	33	13%	75	30%	0	0%	0	0%	0	0%	16	6%	249	100%

	Cou	ırtesy
		sfers1
	#	DISTRICT
)	6	1
)	1	2
	0	3
)	1	4
o	0	5
	0	6
	0	7
,	1	8
	0	9
)	4	10
	0	11
	0	12
)	0	13
	0	14
	0	15
	0	16
)	3	17
)	8	18
	1	19
)	0	20
))	1	21
	0	22
)	26	TOTAL

¹Courtesy Transfers: Beginning in FY 2008 courtesy transfers were removed from "Total Discharges" because they are accounted for within the existing discharge categories. They are reported separately to track the cases transferred between districts.

Table 94: Colorado State Probation Intensive Programs Female Offender Program (FOP) Type of Revocation

Fiscal Year 2019

	Revoke	d: New	Revoked	d: New	Revo	ked:		
	Felo	ny ¹	Misdem	eanor ²	Techn	nical ³	Total Rev	ocations ⁴
DISTRICT	Number	%	Number	%	Number	%	Number	%
1	5	24%	1	5%	15	71%	21	100%
2	0	0%	0	0%	4	100%	4	100%
3	0	0%	0	0%	0	0%	0	0%
4	5	63%	0	0%	3	38%	8	100%
5	1	50%	0	0%	1	50%	2	100%
6	0	0%	0	0%	0	0%	0	0%
7	0	0%	0	0%	0	0%	0	0%
8	0	0%	0	0%	3	100%	3	100%
9	0	0%	0	0%	0	0%	0	0%
10	1	13%	3	38%	4	50%	8	100%
11	0	0%	0	0%	0	0%	0	0%
12	0	0%	0	0%	0	0%	0	0%
13	0	0%	1	33%	2	67%	3	100%
14	0	0%	0	0%	0	0%	0	0%
15	0	0%	0	0%	0	0%	0	0%
16	0	0%	0	0%	0	0%	0	0%
17	2	15%	2	15%	9	69%	13	100%
18	1	50%	0	0%	1	50%	2	100%
19	1	33%	0	0%	2	67%	3	100%
20	0	0%	0	0%	1	100%	1	100%
21	2	29%	1	14%	4	57%	7	100%
22	0	0%	0	0%	0	0%	0	0%
TOTAL	18	24%	8	11%	49	65%	75	100%

¹New Felony: Includes revocations for a new felony offense committed while on probation supervision.

²New Misdemeanor: Includes revocations for a new misdemeanor offense committed while on probation supervision.

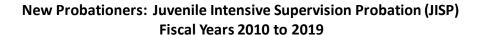
³Technical: Includes revocations for technical probation supervision violations (e.g. drug use, non-compliance).

⁴Total Revocations: Total includes all felony, misdemeanor, and technical violations resulting in a revocation from probation.



Juvenile Intensive Supervision Probation (JISP)

The Juvenile Intensive Supervision Probation (JISP) Program was implemented in FY 1991 as a community sentencing option for high risk juvenile offenders. As a result of its effectiveness, the General Assembly approved expansion of the program sufficient to allow its existence in all 22 judicial districts. The program is designed to deliver intensive case management to include monitoring of school progress, referral for remedial educational assistance, home visits, electronic monitoring, drug testing, skill building, and treatment services, as required. The number of juveniles assigned to a JISP officer is capped at 18. In FY 2019 there were 162 juvenilessentenced to JISP and on June 30, 2019 there were 232 juveniles on JISP. In FY 2019, 29 juvenilessuccessfully completed the program who might otherwise have served sentences in the Divisionof Youth Services. Additionally, 40 juveniles successfully completed JISP and were transitionedto regular probation for the remainder of their sentence.



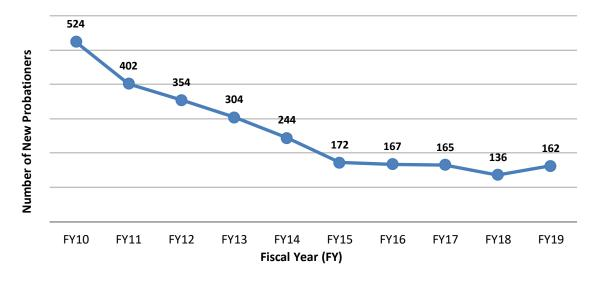


Table 95:
Colorado State Probation Intensive Programs
Juvenile Intensive Supervision Probation (JISP)
New Clients by Order Type
Fiscal Year 2019

			Transfer fro	m Regular			Interstate T	ransfer to		
	Direct Se	ntence	Proba	ation	Change of	f Venue	Color	ado	Total Nev	/ Clients
DISTRICT	Number	%	Number	%	Number	%	Number	%	Number	%
1	5	63%	3	38%	0	0%	0	0%	8	100%
2J	44	80%	11	20%	0	0%	0	0%	55	100%
3	0	0%	0	0%	0	0%	0	0%	0	0%
4	11	44%	14	56%	0	0%	0	0%	25	100%
5	0	0%	0	0%	0	0%	0	0%	0	0%
6	0	0%	0	0%	0	0%	0	0%	0	0%
7	0	0%	1	100%	0	0%	0	0%	1	100%
8	1	20%	4	80%	0	0%	0	0%	5	100%
9	0	0%	0	0%	0	0%	0	0%	0	0%
10	0	0%	0	0%	0	0%	0	0%	0	0%
11	0	0%	0	0%	0	0%	0	0%	0	0%
12	0	0%	0	0%	0	0%	0	0%	0	0%
13	0	0%	0	0%	0	0%	0	0%	0	0%
14	0	0%	0	0%	0	0%	0	0%	0	0%
15	0	0%	0	0%	0	0%	0	0%	0	0%
16	0	0%	0	0%	0	0%	0	0%	0	0%
17	11	39%	17	61%	0	0%	0	0%	28	100%
18	17	59%	12	41%	0	0%	0	0%	29	100%
19	4	36%	7	64%	0	0%	0	0%	11	100%
20	0	0%	0	0%	0	0%	0	0%	0	0%
21	0	0%	0	0%	0	0%	0	0%	0	0%
22	0	0%	0	0%	0	0%	0	0%	0	0%
TOTAL	93	57%	69	43%	0	0%	0	0%	162	100%

Table 96:

Colorado State Probation Intensive Programs Juvenile Intensive Supervision Probation (JISP) Successful/Unsuccessful Terminations Figaal Voar 2010

Successful Program		SUCCESSFUL T	ERMINATIONS ²	UN	SUCCESSFUL .	TERMINATIONS	3		
Completion Transfer to Regular Probation ¹	TYPE:	Succe (no longer on		Revo	ked	Absco	nded	TOTAL TERM	∕IINATIONS⁴
Number	DISTRICT	Number	%	Number	%	Number	%	Number	%
1	1	2	22%	7	78%	0	0%	9	100%
5	2J	18	50%	18	50%	0	0%	36	100%
0	3	0	0%	0	0%	0	0%	0	0%
2	4	2	13%	13	87%	0	0%	15	100%
0	5	0	0%	0	0%	0	0%	0	0%
0	6	0	0%	0	0%	0	0%	0	0%
0	7	0	0%	0	0%	0	0%	0	0%
0	8	0	0%	1	50%	1	50%	2	100%
0	9	0	0%	0	0%	0	0%	0	0%
0	10	0	0%	0	0%	0	0%	0	0%
0	11	0	0%	0	0%	0	0%	0	0%
0	12	0	0%	0	0%	0	0%	0	0%
0	13	0	0%	0	0%	0	0%	0	0%
0	14	0	0%	0	0%	0	0%	0	0%
0	15	0	0%	0	0%	0	0%	0	0%
0	16	0	0%	0	0%	0	0%	0	0%
30	17	1	6%	13	76%	3	18%	17	100%
1	18	4	27%	9	60%	2	13%	15	100%
1	19	1	50%	1	50%	0	0%	2	100%
0	20	1	100%	0	0%	0	0%	1	100%
0	21	0	0%	0	0%	0	0%	0	0%
0	22	0	0%	0	0%	0	0%	0	0%
40	STATE	29	30%	62	64%	6	6%	97	100%

¹Successful Program Completion Transfer to Regular Probation: In FY2018 those transferring to regular probation have been removed from the Successful Termination and reported separately. In previous annual reports they were combined. To see a complete list of all Intensive program transitions to regular probation see the Intensive Summary Table 99.

Additional types of of JISP discharges are included in Table 97.

²Successful Terminations: This column includes those probationers that have terminated from probation while on JISP and are no longer on probation.

³Unsuccessful Terminations: This column includes JISP probationers who were revoked or absconded. A revocation is defined as a termination from JISP for a technical violation, new misdemeanor, or new felony offense. Absconded refers to probationers who become fugitives and are no longer compliant with probation supervision.

⁴Total Terminations: This table includes: revocations, absconders and successful terminations from probation supervision.

Table 97:

Colorado State Probation Intensive Programs Juvenile Intensive Supervision Probation (JISP) Discharges Fiscal Year 2019

	Trans Reg	essful: sfer to gular pation	Com Progr Iong	essful: pleted ram no jer on pation	Absc	onded	to Con	ntenced nmunity ections	Rev	oked/	Dep	orted	De	ath	Admini: Clos		Ano Speci	ofer to other falized gram	Total Di	scharges
DISTRICT	#	%	#	%	#	%	#	%	#	%	#	%	#	%	#	%	#	%	#	%
1	1	10%	2	20%	0	0%	0	0%	7	70%	0	0%	0	0%	0	0%	0	0%	10	100%
2J	5	12%	18	44%	0	0%	0	0%	18	44%	0	0%	0	0%	0	0%	0	0%	41	100%
3	0	0%	0	0%	0	0%	0	0%	0	0%	0	0%	0	0%	0	0%	0	0%	0	0%
4	2	12%	2	12%	0	0%	0	0%	13	76%	0	0%	0	0%	0	0%	0	0%	17	100%
5	0	0%	0	0%	0	0%	0	0%	0	0%	0	0%	0	0%	0	0%	0	0%	0	0%
6	0	0%	0	0%	0	0%	0	0%	0	0%	0	0%	0	0%	0	0%	0	0%	0	0%
7	0	0%	0	0%	0	0%	0	0%	0	0%	0	0%	0	0%	0	0%	0	0%	0	0%
8	0	0%	0	0%	1	50%	0	0%	1	50%	0	0%	0	0%	0	0%	0	0%	2	100%
9	0	0%	0	0%	0	0%	0	0%	0	0%	0	0%	0	0%	0	0%	0	0%	0	0%
10	0	0%	0	0%	0	0%	0	0%	0	0%	0	0%	0	0%	0	0%	0	0%	0	0%
11	0	0%	0	0%	0	0%	0	0%	0	0%	0	0%	0	0%	0	0%	0	0%	0	0%
12	0	0%	0	0%	0	0%	0	0%	0	0%	0	0%	0	0%	0	0%	0	0%	0	0%
13	0	0%	0	0%	0	0%	0	0%	0	0%	0	0%	0	0%	0	0%	0	0%	0	0%
14	0	0%	0	0%	0	0%	0	0%	0	0%	0	0%	0	0%	0	0%	0	0%	0	0%
15	0	0%	0	0%	0	0%	0	0%	0	0%	0	0%	0	0%	0	0%	0	0%	0	0%
16	0	0%	0	0%	0	0%	0	0%	0	0%	0	0%	0	0%	0	0%	0	0%	0	0%
17	30	64%	1	2%	3	6%	0	0%	13	28%	0	0%	0	0%	0	0%	0	0%	47	100%
18	1	6%	4	25%	2	13%	0	0%	9	56%	0	0%	0	0%	0	0%	0	0%	16	100%
19	1	33%	1	33%	0	0%	0	0%	1	33%	0	0%	0	0%	0	0%	0	0%	3	100%
20	0	0%	1	100%	0	0%	0	0%	0	0%	0	0%	0	0%	0	0%	0	0%	1	100%
21	0	0%	0	0%	0	0%	0	0%	0	0%	0	0%	0	0%	0	0%	0	0%	0	0%
22	0	0%	0	0%	0	0%	0	0%	0	0%	0	0%	0	0%	0	0%	0	0%	0	0%
TOTAL	40	29%	29	21%	6	4%	0	0%	62	45%	0	0%	0	0%	0	0%	0	0%	137	100%

1		
		1
		of Venue ¹
	#	DISTRICT
	4	1
	10	2J
	0	3
	0	4
	0	5
	0	6
	0	7
1	0	8
	0	9
1	0	10
	0	11
1	0	12
	0	13
1	0	14
	0	15
	0	16
	6	17
	9	18
	0	19
	0	20
	0	21
	0	22
1	29	TOTAL

¹Change of Venue: Beginning in FY 2008 change of venue cases were removed from "Total Discharges" as they are accounted for within the existing closure categories. These numbers are reported separately to track the number of change of venue cases between courts and probation.

Table 98:
Colorado State Probation Intensive Programs
Juvenile Intensive Supervision Probation (JISP)
Type of Revocation
Fiscal Year 2019

	Revol		Revok		Revo			4
	New Fe	lony	New Misde	meanor	Tech	nical ³	Total Rev	ocations ⁴
DISTRICT	Number	%	Number	%	Number	%	Number	%
1	1	14%	0	0%	6	86%	7	100%
2J	8	44%	1	6%	9	50%	18	100%
3	0	0%	0	0%	0	0%	0	0%
4	4	31%	1	8%	8	62%	13	100%
5	0	0%	0	0%	0	0%	0	0%
6	0	0%	0	0%	0	0%	0	0%
7	0	0%	0	0%	0	0%	0	0%
8	1	100%	0	0%	0	0%	1	100%
9	0	0%	0	0%	0	0%	0	0%
10	0	0%	0	0%	0	0%	0	0%
11	0	0%	0	0%	0	0%	0	0%
12	0	0%	0	0%	0	0%	0	0%
13	0	0%	0	0%	0	0%	0	0%
14	0	0%	0	0%	0	0%	0	0%
15	0	0%	0	0%	0	0%	0	0%
16	0	0%	0	0%	0	0%	0	0%
17	4	31%	3	23%	6	46%	13	100%
18	3	33%	1	11%	5	56%	9	100%
19	0	0%	0	0%	1	100%	1	100%
20	0	0%	0	0%	0	0%	0	0%
21	0	0%	0	0%	0	0%	0	0%
22	0	0%	0	0%	0	0%	0	0%
TOTAL	21	34%	6	10%	35	56%	62	100%

¹New Felony: Includes revocations for a new felony offense committed while on probation supervision.

²New Misdemeanor: Includes revocations for a new misdemeanor offense committed while on probation supervision.

³Technical: Includes revocations for technical probation supervision violations (e.g. drug use, non-compliance).

⁴Total Revocations: Total includes all felony, misdemeanor, and technical violations resulting in a revocation from probation.



Table 99:

Colorado State Probation

Intensive Program Completion Transferred to Regular Probation

Fiscal Year 2019

	LS-Adult lı Supervision (LSIF	Probation	CC-Adult Supervision (CC	Probation	Sex Offende Supervisior (SOI	Probation	Female C Program		Juvenile I Supervision (JIS	Probation	TOTAL TRA	ULAR
DISTRICT	Number	%	Number	%	Number	%	% Number		Number	%	Number	%
1	12	33%	0	0%	7	19%	16	44%	1	3%	36	100%
2A ³	34	62%	17	31%	2	4%	2	4%			55	100%
2J ⁴				0%					5	100%	5	100%
3	0	0%	0	0%	0	0%	0	0%	0	0%	0	0%
4	8	21%	0	0%	24	63%	4	11%	2	5%	38	100%
5	1	25%	0	0%	0	0%	3	75%	0	0%	4	100%
6	0	0%	0	0%	3	100%	0	0%	0	0%	3	100%
7	0	0%	0	0%	0	0%	0	0%	0	0%	0	0%
8	13	39%	2	6%	11	33%	7	21%	0	0%	33	100%
9	0	0%	0	0%	1	100%	0	0%	0	0%	1	100%
10	1	14%	0	0%	0	0%	6	86%	0	0%	7	100%
11	0	0%	0	0%	0	100%	0	0%	0	0%	0	100%
12	2	100%	0	0%	0	0%	0	0%	0	0%	2	100%
13	2	22%	4	44%	1	11%	2	22%	0	0%	9	100%
14	0	0%	0	0%	0	0%	0	0%	0	0%	0	0%
15	0	0%	0	0%	0	0%	0	0%	0	0%	0	0%
16	1	100%	0	0%	0	0%	0	0%	0	0%	1	100%
17	32	38%	0	0%	4	5%	18	21%	30	36%	84	100%
18	20	61%	0	0%	7	21%	5	15%	1	3%	33	100%
19	22	69%	4	13%	0	0%	5	16%	1	3%	32	100%
20	4	20%	0	0%	7	35%	9	45%	0	0%	20	100%
21	2	15%	2	15%	8	62%	1	8%	0	0%	13	100%
22	1	50%	0	0%	1	50%	0	0%	0	0%	2	100%
TOTAL	155	41%	29	8%	76	20%	78	21%	40	11%	378	100%

¹LS-Adult Intensive Supervision Probation (LSIP): The AISP program was modified and renamed in 2013, following the passage of HB13-250. LSIP targets the higher risk/lower needs (absence of substance dependence and mental health issues) probationers.

²CC-Adult Intensive Supervision Probation (CCIP): The CCIP program was developed in FY 2019, with full implementation anticipated in FY 2020. Districts are beginning to enroll probationers, as they receive training in the new program. CCIP targets the higher risk/higher needs (significant disruptions due to substance abuse, mental health issues, and stability factors) probationers.

³2A: Denver Adult Probation. This is the only district that exclusively supervises adult probationers.

⁴2J: Denver Juvenile Probation. This is the only district that exclusively supervises juvenile probationers.

Table 100:

Colorado State Probation Intensive Programs Active Client Summary on June 30, 2019 Fiscal Year 2019

	LS- Adult Supervision (LSI	Probation	CC- Adult Super	vision	Sex Offende Supervision (SOIS	Probation	Female (Progran		Supervisio	Intensive n Probation SP)⁴	TOTAL /	
DISTRICT	Number	%	Number	%	Number	%	Number	%	Number	%	Number	%
1	94	29%	0	0%	125	38%	98	30%	12	4%	329	100%
2A ⁵	156	35%	126	28%	159	36%	3	1%			444	100%
2J ⁶									70	100%	70	100%
3	1	11%	7	78%	1	11%	0	0%	0	0%	9	100%
4	90	24%	0	0%	224	60%	30	8%	31	8%	375	100%
5	5	16%	12	38%	11	34%	4	13%	0	0%	32	100%
6	0	0%	2	100%	7	78%	0	0%	0	0%	9	178%
7	0	0%	0	0%	5	100%	0	0%	0	0%	5	100%
8	41	16%	83	33%	116	45%	7	3%	8	3%	255	100%
9	1	14%	0	0%	6	86%	0	0%	0	0%	7	100%
10	31	25%	0	0%	54	44%	38	31%	1	1%	124	100%
11	0	0%	0	0%	22	100%	0	0%	0	0%	22	100%
12	6	40%	0	0%	9	60%	0	0%	0	0%	15	100%
13	20	32%	14	23%	23	37%	4	6%	1	2%	62	100%
14	2	100%	0	0%	0	0%	0	0%	0	0%	2	100%
15	0	0%	0	0%	1	100%	0	0%	0	0%	1	100%
16	7	30%	12	52%	4	17%	0	0%	0	0%	23	100%
17	155	48%	0	0%	83	25%	49	15%	39	12%	326	100%
18	89	22%	0	0%	249	61%	21	5%	49	12%	408	100%
19	87	31%	74	26%	105	37%	3	1%	12	4%	281	100%
20	34	25%	0	0%	79	59%	14	10%	8	6%	135	100%
21	9	10%	30	33%	51	55%	2	2%	0	0%	92	100%
22	1	7%	0	0%	13	87%	0	0%	1	7%	15	100%
TOTAL	829	27%	360	12%	1,347	44%	273	9%	232	8%	3,041	100%

¹LS-Adult Intensive Supervision Probation (LSIP): The AISP program was modified and renamed in 2013, following the passage of HB13-250. LSIP targets the higher risk/lower needs (absence of substance dependence and mental health issues) probationers.

²CC-Adult Intensive Supervision Probation (CCIP): The CCIP program was developed in FY 2019, with full implementation anticipated in FY 2020. Districts are beginning to enroll probationers, as they receive training in the new program. CCIP targets the higher risk/higher needs (significant disruptions due to substance abuse, mental health issues, and stability factors) probationers.

³Sex Offender Intensive Supervision Probation: The Non-SOISP sex offender population is included in the Regular Adult Probation Tables.

⁴Juvenile Intensive Supervision Probation: This number may include juveniles who have committed sexual offenses that have been sentenced to JISP.

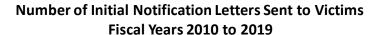
⁵2A: Denver Adult Probation. This is the only district that exclusively supervises adult probationers.

⁶2J: Denver Juvenile Probation. This is the only district that exclusively supervises juvenile probationers.



Victim Services

In FY 1993 Colorado's General Assembly enacted victims' rights legislation for victims of personal crimes. In 1996, the Victims' Rights Act was amended to require Colorado Probation departments to provide victim services. Each of the state's 23 probation departments provides services to eligible victims, who request to be notified, of critical events. In addition to providing referrals and general assistance, in FY 2019 Probation Victim Services Officers sent letters to 18,263 victims of crime informing them of their right to receive notification. Of these victims, 22% (3,955) requested receipt of the statutorily required notification. In FY 2019, there were a total of 15,896 critical probation notification events that occurred.



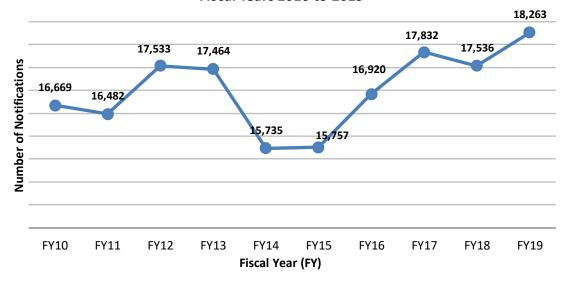


Table 101: Colorado Probation

Summary of Victim Services¹ Fiscal Year 2015 to Fiscal Year 2019

	FY 2015	FY 2016	FY 2017	FY 2018	FY 2019
VICTIM SERVICES ²					
Initial Notifications Sent	15,757	16,920	17,832	17,536	18,263
Notification Requests Returned	2,989	2,992	2,869	3,055	3,955
Percent of Victims Requesting Notification	19%	18%	16%	17%	22%
VICTIM NOTIFICATION OF CRITICAL PROBATION					
EVENTS ³					
Date of Probation Termination	2,685	2,351	2,456	2,364	2,605
Early Termination Requests	413	470	539	525	497
Probation Revocation Hearing/Disposition	6,475	5,997	6,905	7,180	7,987
Probation Violation Increase in Supervision (DV only)		903	437	439	663
Modification of Probation Sentence/Supervision	879	723	585	529	766
Change of Venue/Transfer of Jurisdiction	544	542	1,039	971	1,247
Abscond/Warrant	1,757	2,029	2,606	2,303	2,099
Death of a Probationer	48	59	45	42	32
TOTAL NOTIFICATIONS	12,801	13,074	14,612	14,353	15,896

¹Summary of Colorado Probation Victim Services: Beginning in FY 2008 the information included in this chart reflects only activities that are statutorily required. In previous years additional courtesy notification events were reported; these were "Change of Probation Officer and Supervision Location" and "Hearing Other than Revocation". Prior to FY 2007 the VRA stated that probation had to notify victims of domestic violence of "any violation of probation". In the 2006 legislative session, this requirement was repealed and the following provision for notification was enacted: "concerning domestic violence cases, any conduct by the probationer that results in an increase in supervision level by the probation department". In FY 2016 the probation departments began coding this critical stage in "Probation Violation Increase in Supervision (DV only)".

²VICTIM SERVICES: These notifications are done by state probation and private probation providers.

³VICTIM NOTIFICATION OF CRITICAL PROBATION EVENTS: These numbers include all of the statutorily (§24-4.1-303 (13.5) (a) C.R.S) required notifications of the critical stages of probation supervision. These notifications are done by state probation and private probation providers.

Table 102: Colorado Probation Victims Services Notifications for Fiscal Year 2019

District	Initial Notification Sent ¹	Notification Requests Returned	Percent of Victims Requesting Notification
1	1,935	656	34%
2A	1,237	281	23%
2J	105	4	4%
3	94	7	7%
4	2,808	749	27%
5	522	5	1%
6	393	39	10%
7	670	26	4%
8	1,194	314	26%
9	40	30	75%
10	1,122	87	8%
11	402	49	12%
12	283	17	6%
13	542	84	15%
14	227	25	11%
15	144	15	10%
16	133	10	8%
17	2,053	723	35%
18	795	349	44%
19	1,819	150	8%
20	1,482	212	14%
21 ²	1	89	8900%
22	262	34	13%
STATE	18,263	3,955	22%

¹ **Initial Notification Sent**: Initial notification may be done by state probation or private probation. In some circumstances initial notification may be done in conjunction with the District Attorney's Office and may not be captured in this table.

²21st Judicial District: This district confirmed the initial notifications were sent by the District Attorney's Office.

Table 103: Colorado Probation Victim Services¹

Notification of Critical Probation Events ² Fiscal Year 2019

District	Date of Probation Termination	Early Termination Requests	Probation Revocation Hearing/ Disposition	Probation Violation Increase in Supervision (DV only)	Modification of Probation Sentence/ Supervision	Change of Venue/Transfer of Jurisdiction	Abscond/ Warrant	Death of a Probationer	TOTAL NOTIFICATIONS
1	506	109	1,559	44	137	129	407	6	2,897
2A	126	18	219	12	9	27	23	1	435
2J	0	0	0	0	0	3	0	0	3
3	39	1	53	11	32	30	5	1	172
4	317	0	1,092	282	160	315	180	1	2,347
5	20	7	20	3	0	31	10	1	92
6	40	18	57	3	2	42	32	3	197
7	29	3	27	6	19	15	15	0	114
8	280	37	1,197	11	28	103	471	5	2,132
9	16	2	19	0	0	9	3	0	49
10	50	12	108	0	75	34	35	1	315
11	49	2	330	19	19	69	34	5	527
12	10	6	45	17	4	15	12	0	109
13	82	18	314	1	10	61	66	0	552
14	17	1	56	0	5	14	9	0	102
15	4	3	5	5	0	1	0	0	18
16	16	0	33	7	0	5	10	0	71
17	453	16	937	6	124	73	275	3	1,887
18	215	31	864	30	24	76	122	3	1,365
19	100	18	604	33	26	79	219	1	1,080
20	143	169	230	167	63	88	110	1	971
21	58	18	122	2	19	4	45	0	268
22	35	8	96	4	10	24	16	0	193
STATE	2,605	497	7,987	663	766	1,247	2,099	32	15,896

¹Summary of Colorado Probation Victim Services: Beginning in FY 2008 the information included in this chart reflects only activities that are statutorily required. In previous years additional courtesy notification events were reported; these were "Change of Probation Officer and Supervision Location" and "Hearing Other than Revocation". Prior to FY 2007 the VRA stated that probation had to notify victims of domestic violence of "any violation of probation". In the 2006 legislative session, this requirement was repealed and the following provision for notification was enacted: "concerning domestic violence cases, any conduct by the probationer that results in an increase in supervision level by the probation department". In FY 2016 the probation departments began coding this critical stage in "Probation Violation Increase in Supervision (DV only)".

²VICTIM NOTIFICATION OF CRITICAL PROBATION EVENTS: These numbers include all of the statutorily (§24-4.1-303 (13.5) (a) C.R.S) required notifications of the critical stages of probation supervision. These notifications are done by state probation and private probation providers.



Alcohol and Drug Driving Safety Program (ADDS)

In FY 2007 the Alcohol and Drug Driving Safety (ADDS) Program was fully integrated within each probation department. The ADDS program conducts alcohol/drug evaluations and makes treatment recommendations for offenders convicted of driving under the influence of, or impaired by, drugs or alcohol. In FY 2019 the program completed 17,542 DUI/DWAI Evaluationsfor Colorado's district and county courts, excluding Denver County. In FY 2019 there were 2,009 offenders sentenced to monitoring. On June 30, 2019 there were 3,534 DUI/DWAI offenders being monitored by State Probation. In FY 2019 state probation successfully terminated 1,557 (87%) DUI monitored offenders. Other DUI/DWAI offenders who were sentenced to regular probation supervision are included in the Adult Probation section but are not separately identified.



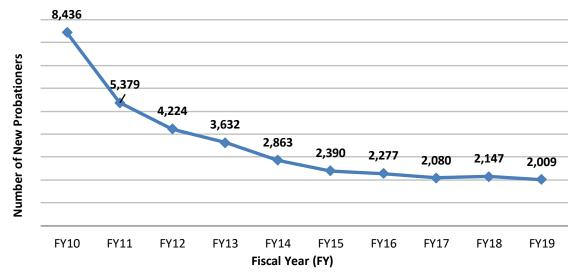


Table 104: Colorado State Probation Alcohol and Drug Driving Safety Program (ADDS) New State DUI/DWAI Monitored Clients Fiscal Year 2019

	Monitoring (Alcohol Ev complete senter	/aluation ed pre-	Monitoring S (Alcohol Ev completed senten	aluation d post-	Monitoring Revoke Reins	ed and	Monitoring Sent		TOTAL M	onitoring
DISTRICT	Number	%	Number	%	Number	%	Number	%	Number	%
1	0	0%	0	0%	0	0%	0	0%	0	0%
2 ¹	0	0%	0	0%	0	0%	0	0%	0	0%
3	3	19%	1	6%	0	0%	12	75%	16	100%
4	0	0%	5	83%	1	17%	0	0%	6	100%
5	17	4%	450	95%	4	1%	1	0%	472	100%
6	4	2%	122	57%	0	0%	89	41%	215	100%
7	63	19%	255	76%	12	4%	7	2%	337	100%
8	0	0%	0	0%	1	100%	0	0%	1	100%
9	11	3%	345	95%	6	2%	3	1%	365	100%
10	0	0%	0	0%	0	0%	0	0%	0	0%
11	0	0%	1	50%	1	50%	0	0%	2	100%
12	0	0%	0	0%	0	0%	0	0%	0	0%
13	0	0%	1	33%	0	0%	2	67%	3	100%
14	110	54%	83	41%	2	1%	9	4%	204	100%
15	0	0%	33	80%	0	0%	8	20%	41	100%
16	30	83%	0	0%	0	0%	6	17%	36	100%
17	0	0%	0	0%	2	100%	0	0%	2	100%
18	0	0%	0	0%	0	0%	0	0%	0	0%
19	0	0%	0	0%	4	100%	0	0%	4	100%
20	0	0%	0	0%	0	0%	0	0%	0	0%
21	33	11%	259	86%	9	3%	0	0%	301	100%
22	1	25%	0	0%	0	0%	3	75%	4	100%
STATE	272	14%	1,555	77%	42	2%	140	7%	2,009	100%

¹2: In the 2nd Judicial District, DUI/DWAI cases may be filed in Denver County Court or District Court. Denver County Court filings are not included in the State Court system. Denver District Court probation sentences will be included in this annual report.

Table 105:
Colorado State Probation
Alcohol and Drug Driving Safety Program (ADDS)
New State DUI/DWAI Monitored Clients by Gender
Fiscal Year 2019

TYPE:	Fem	ale	Ma	le	Unkno	own	TOTAL NEW	/ CLIENTS
DISTRICT	Number	%	Number	%	Number	%	Number	%
1	0	0%	0	0%	0	0%	0	0%
2 1	0	0%	0	0%	0	0%	0	0%
3	4	25%	12	75%	0	0%	16	100%
4	1	17%	5	83%	0	0%	6	100%
5	116	25%	356	75%	0	0%	472	100%
6	67	31%	147	68%	1	0%	215	100%
7	96	28%	241	72%	0	0%	337	100%
8	0	0%	1	100%	0	0%	1	100%
9	82	22%	283	78%	0	0%	365	100%
10	0	0%	0	0%	0	0%	0	0%
11	1	50%	1	50%	0	0%	2	100%
12	0	0%	0	0%	0	0%	0	0%
13	1	33%	2	67%	0	0%	3	100%
14	55	27%	149	73%	0	0%	204	100%
15	12	29%	29	71%	0	0%	41	100%
16	6	17%	30	83%	0	0%	36	100%
17	1	50%	1	50%	0	0%	2	100%
18	0	0%	0	0%	0	0%	0	0%
19	0	0%	4	100%	0	0%	4	100%
20	0	0%	0	0%	0	0%	0	0%
21	95	32%	206	68%	0	0%	301	100%
22	2	50%	2	50%	0	0%	4	100%
STATE	539	27%	1,469	73%	1	0%	2,009	100%

¹2: In the 2nd Judicial District, DUI/DWAI cases may be filed in Denver County Court or District Court. Denver County Court filings are not included in the State Court system. Denver District Court probation sentences will be included in this annual report.

Table 106: Colorado State Probation Alcohol and Drug Driving Safety Program (ADDS) New State DUI/DWAI Monitored Clients by Ethnic Group¹ Fiscal Year 2019

													TOTAL	. NEW
TYPE:	Cauca	asian	African A	merican	Asia	an	Hisp	anic	Native A	merican	Oth	er	CLIE	NTS
DISTRICT	Number	%	Number	%	Number	%	Number	%	Number	%	Number	%	Number	%
1	0	0%	0	0%	0	0%	0	0%	0	0%	0	0%	0	0%
2 ²	0	0%	0	0%	0	0%	0	0%	0	0%	0	0%	0	0%
3	14	88%	1	6%	0	0%	1	6%	0	0%	0	0%	16	100%
4	5	83%	0	0%	0	0%	1	17%	0	0%	0	0%	6	100%
5	433	92%	7	1%	1	0%	29	6%	1	0%	1	0%	472	100%
6	163	76%	0	0%	0	0%	20	9%	29	13%	3	1%	215	100%
7	307	91%	4	1%	2	1%	16	5%	3	1%	5	1%	337	100%
8	1	100%	0	0%	0	0%	0	0%	0	0%	0	0%	1	100%
9	334	92%	2	1%	0	0%	25	7%	2	1%	2	1%	365	100%
10	0	0%	0	0%	0	0%	0	0%	0	0%	0	0%	0	0%
11	2	100%	0	0%	0	0%	0	0%	0	0%	0	0%	2	100%
12	0	0%	0	0%	0	0%	0	0%	0	0%	0	0%	0	0%
13	3	100%	0	0%	0	0%	0	0%	0	0%	0	0%	3	100%
14	189	93%	4	2%	0	0%	8	4%	0	0%	3	1%	204	100%
15	34	83%	2	5%	0	0%	5	12%	0	0%	0	0%	41	100%
16	33	92%	1	3%	0	0%	2	6%	0	0%	0	0%	36	100%
17	1	50%	0	0%	0	0%	1	50%	0	0%	0	0%	2	100%
18	0	0%	0	0%	0	0%	0	0%	0	0%	0	0%	0	0%
19	1	25%	0	0%	0	0%	3	75%	0	0%	0	0%	4	100%
20	0	0%	0	0%	0	0%	0	0%	0	0%	0	0%	0	0%
21	261	87%	11	4%	1	0%	27	9%	0	0%	1	0%	301	100%
22	2	50%	0	0%	0	0%	0	0%	2	50%	0	0%	4	100%
STATE	1,783	89%	32	2%	4	0%	138	7%	37	2%	15	1%	2,009	100%

¹ Ethnic Group: This data is entered by court staff from information provided in the summons, affidavit, arrest report, or complaint filed with the court.

²2: In the 2nd Judicial District, DUI/DWAI cases may be filed in Denver County Court or District Court. Denver County Court filings are not included in the State Court system. Denver District Court probation sentences will be included in this annual report.

Table 107:
Colorado State Probation
Alochol and Drug Driving Safety Program (ADDS)
New State DUI/DWAI Monitored Clients by Age
Fiscal Year 2019

TYPE:	0-17 Y	ears	18-20 \	⁄ears	21-24 Y	⁄ears	25-32	Years	33-39 \	⁄ears	40 and	above	Unkn	own	TOTAL CLIE	
DISTRICT	Number	%	Number	%	Number	%	Number	%	Number	%	Number	%	Number	%	Number	%
1	0	0%	0	0%	0	0%	0	0%	0	0%	0	0%	0	0%	0	0%
2 ¹	0	0%	0	0%	0	0%	0	0%	0	0%	0	0%	0	0%	0	0%
3	0	0%	2	13%	2	13%	5	31%	5	31%	2	13%	0	0%	16	100%
4	0	0%	0	0%	1	17%	2	33%	0	0%	3	50%	0	0%	6	100%
5	3	1%	26	6%	88	19%	182	39%	71	15%	102	22%	0	0%	472	100%
6	1	0%	8	4%	57	27%	59	27%	45	21%	45	21%	0	0%	215	100%
7	8	2%	31	9%	50	15%	98	29%	36	11%	114	34%	0	0%	337	100%
8	0	0%	0	0%	0	0%	0	0%	0	0%	1	100%	0	0%	1	100%
9	4	1%	20	5%	69	19%	113	31%	64	18%	95	26%	0	0%	365	100%
10	0	0%	0	0%	0	0%	0	0%	0	0%	0	0%	0	0%	0	0%
11	0	0%	0	0%	1	50%	0	0%	0	0%	1	50%	0	0%	2	100%
12	0	0%	0	0%	0	0%	0	0%	0	0%	0	0%	0	0%	0	0%
13	0	0%	0	0%	0	0%	1	33%	1	33%	1	33%	0	0%	3	100%
14	2	1%	11	5%	37	18%	71	35%	30	15%	53	26%	0	0%	204	100%
15	2	5%	10	24%	4	10%	9	22%	7	17%	9	22%	0	0%	41	100%
16	0	0%	6	17%	5	14%	10	28%	9	25%	6	17%	0	0%	36	100%
17	0	0%	0	0%	0	0%	0	0%	0	0%	2	100%	0	0%	2	100%
18	0	0%	0	0%	0	0%	0	0%	0	0%	0	0%	0	0%	0	0%
19	0	0%	0	0%	0	0%	1	25%	1	25%	2	50%	0	0%	4	100%
20	0	0%	0	0%	0	0%	0	0%	0	0%	0	0%	0	0%	0	0%
21	6	2%	29	10%	63	21%	93	31%	45	15%	65	22%	0	0%	301	100%
22	0	0%	0	0%	1	25%	2	50%	0	0%	1	25%	0	0%	4	100%
STATE	26	1%	143	7%	378	19%	646	32%	314	16%	502	25%	0	0%	2,009	100%

¹2: In the 2nd Judicial District, DUI/DWAI cases may be filed in Denver County Court or District Court. Denver County Court filings are not included in the State Court system. Denver District Court probation sentences will be included in this annual report.

Table 108:

Colorado State Probation Alcohol and Drug Driving Safety Program (ADDS) State DUI/DWAI Monitored Clients

Successful/Unsuccessful Terminations Fiscal Year 2019

	SUCCESSFUL	TERMINATIONS ²	l	JNSUCCESSFUL	3			
TYPE:	Succe	essful	Revo	cation	Absco	onded	TOTAL TERI	MINATIONS ⁴
DISTRICT	Number	%	Number	%	Number	%	Number	%
1	1	100%	0	0%	0	0%	1	100%
2 ¹	0	0%	0	0%	0	0%	0	0%
3	8	57%	0	0%	6	43%	14	100%
4	0	0%	1	100%	0	0%	1	100%
5	385	92%	5	1%	30	7%	420	100%
6	86	70%	8	7%	28	23%	122	100%
7	272	86%	5	2%	38	12%	315	100%
8	0	0%	0	0%	1	100%	1	100%
9	355	87%	14	3%	39	10%	408	100%
10	0	0%	0	0%	0	0%	0	0%
11	1	100%	0	0%	0	0%	1	100%
12	0	0%	0	0%	0	0%	0	0%
13	2	67%	1	33%	0	0%	3	100%
14	151	88%	3	2%	18	10%	172	100%
15	30	91%	0	0%	3	9%	33	100%
16	26	96%	0	0%	1	4%	27	100%
17	0	0%	0	0%	0	0%	0	0%
18	0	0%	0	0%	0	0%	0	0%
19	1	50%	1	50%	0	0%	2	100%
20	0	0%	0	0%	0	0%	0	0%
21	233	87%	1	0%	34	13%	268	100%
22	6	60%	0	0%	4	40%	10	100%
STATE	1,557	87%	39	2%	202	11%	1,798	100%

¹2: In the 2nd Judicial District, DUI/DWAI cases may be filed in Denver County Court or District Court. Denver County Court filings are not included in the State Court system. Denver District Court probation sentences will be included in this annual report.

²Successful Terminations: This column is exclusively state successful terminations.

³Unsuccessful Terminations: This column includes those probationers who were revoked or absconded. A revocation is defined as a termination from probation supervision for a technical violation, new misdemeanor, or new felony offense. A revocation to Community Corrections is NOT included in this section because these offenders are still under the supervision and jurisdiction of probation. Absconded refers to probationers who became fugitives and are no longer compliant with probation supervision.

⁴Total Terminations: This table includes: successful, revocations and absconder terminations from probation supervision. Additional types of closures are included in Table 104.

Table 109:
Colorado State Probation
Alcohol and Drug Driving Safety Program (ADDS)
State DUI/DWAI Monitored Clients Closure Types
Fiscal Year 2019

TYPE:	Successful		Revocation Absconded			nded	Depo				dministrative Closure		TOTAL CLOSURES	
DISTRICT	Number	%	Number	%	Number	%	Number	%	Number	%	Number	%	Number	%
1	1	100%	0	0%	0	0%	0	0%	0	0%	0	0%	1	100%
2 ¹	0	0%	0	0%	0	0%	0	0%	0	0%	0	0%	0	0%
3	8	57%	0	0%	6	43%	0	0%	0	0%	0	0%	14	100%
4	0	0%	1	17%	0	0%	0	0%	0	0%	5	83%	6	100%
5	385	91%	5	1%	30	7%	0	0%	4	1%	0	0%	424	100%
6	86	70%	8	7%	28	23%	0	0%	0	0%	1	1%	123	100%
7	272	85%	5	2%	38	12%	0	0%	4	1%	2	1%	321	100%
8	0	0%	0	0%	1	100%	0	0%	0	0%	0	0%	1	100%
9	355	87%	14	3%	39	10%	0	0%	1	0%	0	0%	409	100%
10	0	0%	0	0%	0	0%	0	0%	0	0%	0	0%	0	0%
11	1	100%	0	0%	0	0%	0	0%	0	0%	0	0%	1	100%
12	0	0%	0	0%	0	0%	0	0%	0	0%	0	0%	0	0%
13	2	67%	1	33%	0	0%	0	0%	0	0%	0	0%	3	100%
14	151	86%	3	2%	18	10%	0	0%	0	0%	4	2%	176	100%
15	30	88%	0	0%	3	9%	0	0%	0	0%	1	3%	34	100%
16	26	96%	0	0%	1	4%	0	0%	0	0%	0	0%	27	100%
17	0	0%	0	0%	0	0%	0	0%	0	0%	0	0%	0	0%
18	0	0%	0	0%	0	0%	0	0%	0	0%	0	0%	0	0%
19	1	50%	1	50%	0	0%	0	0%	0	0%	0	0%	2	100%
20	0	0%	0	0%	0	0%	0	0%	0	0%	0	0%	0	0%
21	233	87%	1	0%	34	13%	0	0%	0	0%	1	0%	269	100%
22	6	60%	0	0%	4	40%	0	0%	0	0%	0	0%	10	100%
STATE	1,557	86%	39	2%	202	11%	0	0%	9	0%	14	1%	1,821	100%

¹2: In the 2nd Judicial District, DUI/DWAI cases may be filed in Denver County Court or District Court. Denver County Court filings are not included in the State Court system. Denver District Court probation sentences will be included in this annual report.

Table 110:

Colorado State Adult Probation Alcohol and Drug Driving Safety Program (ADDS) State DUI/DWAI Monitored Clients

Type of Revocation Fiscal Year 2019

TVDE		. 2		3		4			
TYPE:			New Misde		Techr		TOTAL REVOCATIONS ⁵		
DISTRICT	Number	%	Number	%	Number	%	Number	%	
1	0	0%	0	0%	0	0%	0	0%	
2 1	0	0%	0	0%	0	0%	0	0%	
3	0	0%	0	0%	0	0%	0	0%	
4	0	0%	0	0%	1	100%	1	100%	
5	0	0%	3	60%	2	40%	5	100%	
6	0	0%	0	0%	8	100%	8	100%	
7	0	0%	0	0%	5	100%	5	100%	
8	0	0%	0	0%	0	0%	0	0%	
9	1	7%	4	29%	9	64%	14	100%	
10	0	0%	0	0%	0	0%	0	0%	
11	0	0%	0	0%	0	0%	0	0%	
12	0	0%	0	0%	0	0%	0	0%	
13	1	100%	0	0%	0	0%	1	100%	
14	0	0%	1	33%	2	67%	3	100%	
15	0	0%	0	0%	0	0%	0	0%	
16	0	0%	0	0%	0	0%	0	0%	
17	0	0%	0	0%	0	0%	0	0%	
18	0	0%	0	0%	0	0%	0	0%	
19	0	0%	0	0%	1	100%	1	100%	
20	0	0%	0	0%	0	0%	0	0%	
21	0	0%	1	100%	0	0%	1	100%	
22	0	0%	0	0%	0	0%	0	0%	
STATE	2	5%	9	23%	28	72%	39	100%	

¹2: In the 2nd Judicial District, DUI/DWAI cases may be filed in Denver County Court or District Court. Denver County Court filings are not included in the State Court system. Denver District Court probation sentences will be included in this annual report.

²New Felony: Includes revocations for a new felony offense committed while on monitoring.

³New Misdemeanor: Includes revocations for a new misdemeanor offense committed while on monitoring.

⁴Technical: Includes revocations for technical violations (e.g. failure to complete treatment, failure to complete community service).

⁵Total Revocations: Total includes all felony, misdemeanor, and technical violations resulting in a revocation from monitoring.

Table 111: Colorado State Probation Alcohol and Drug Driving Safety Program (ADDS) State DUI/DWAI Monitored Clients Length of Stay Fiscal Year 2019

TYPE:	0-6 months		7-12 months		13-18 months		19-24 months		25-48 months		49+ months		TOTAL CLOSURES	
DISTRICT	Number	%	Number	%	Number	%	Number	%	Number	%	Number	%	Number	%
1	0	0%	1	100%	0	0%	0	0%	0	0%	0	0%	1	100%
2 ¹	0	0%	0	0%	0	0%	0	0%	0	0%	0	0%	0	0%
3	0	0%	8	57%	5	36%	1	7%	0	0%	0	0%	14	100%
4	5	83%	0	0%	0	0%	1	17%	0	0%	0	0%	6	100%
5	109	26%	183	43%	94	22%	25	6%	13	3%	0	0%	424	100%
6	1	1%	25	20%	56	46%	24	20%	17	14%	0	0%	123	100%
7	42	13%	129	40%	75	23%	44	14%	30	9%	1	0%	321	100%
8	0	0%	1	100%	0	0%	0	0%	0	0%	0	0%	1	100%
9	81	20%	125	31%	95	23%	46	11%	58	14%	4	1%	409	100%
10	0	0%	0	0%	0	0%	0	0%	0	0%	0	0%	0	0%
11	0	0%	0	0%	1	100%	0	0%	0	0%	0	0%	1	100%
12	0	0%	0	0%	0	0%	0	0%	0	0%	0	0%	0	0%
13	1	33%	0	0%	0	0%	0	0%	2	67%	0	0%	3	100%
14	14	8%	73	41%	37	21%	19	11%	27	15%	6	3%	176	100%
15	8	24%	13	38%	9	26%	1	3%	3	9%	0	0%	34	100%
16	6	22%	15	56%	6	22%	0	0%	0	0%	0	0%	27	100%
17	0	0%	0	0%	0	0%	0	0%	0	0%	0	0%	0	0%
18	0	0%	0	0%	0	0%	0	0%	0	0%	0	0%	0	0%
19	0	0%	0	0%	1	50%	0	0%	0	0%	1	50%	2	100%
20	0	0%	0	0%	0	0%	0	0%	0	0%	0	0%	0	0%
21	36	13%	55	20%	83	31%	34	13%	55	20%	6	2%	269	100%
22	0	0%	5	50%	1	10%	1	10%	3	30%	0	0%	10	100%
STATE	303	17%	633	35%	463	25%	196	11%	208	11%	18	1%	1,821	100%

¹2: In the 2nd Judicial District, DUI/DWAI cases may be filed in Denver County Court or District Court. Denver County Court filings are not included in the State Court system. Denver District Court probation sentences will be included in this annual report.

Table 112:
Colorado State Probation
Alcohol and Drug Driving Safety Program (ADDS)
Total Active DUI/DWAI Monitored Clients on June 30, 2019
Fiscal Year 2019

		Percent of the				
DISTRICT	NUMBER	state total				
1	8	0%				
2 ¹	0	0%				
3	24	1%				
4	438	12%				
5	478	14%				
6	409	12%				
7	426	12%				
8	79	2%				
9	561	16%				
10	24	1%				
11	15	0%				
12	0	0%				
13	6	0%				
14	393	11%				
15	59	2%				
16	49	1%				
17	2	0%				
18	3	0%				
19	9	0%				
20	5	0%				
21	539	15%				
22	7	0%				
STATE	3,534	100%				

¹2: In the 2nd Judicial District, DUI/DWAI cases may be filed in Denver County Court or District Court. Denver County Court filings are not included in the State Court system. Denver District Court probation sentences will be included in this annual report.



Probation Glossary

Absconder: Refers to a probationer who become a fugitive and is no longer

compliant with probation supervision.

Adjudication: Refers to a juvenile case indicating that the charges have been

proven or the juvenile has pled guilty to committing a delinguent act.

The equivalent for adult offenders is "conviction."

Administrative

Investigations: A supplemental report to a Pre-Sentence Investigation Report

addressing additional cases.

Administrative

Closure:

Indicates a case that has been terminated from supervision in the jurisdiction indicated for miscellaneous reasons such as, "in custody

in another jurisdiction."

Administrative

Client Risk Level: An assigned supervision level indicating lower supervision need by

probation because of other more intensive "supervision" being provided elsewhere (such as jail or an inpatient treatment facility) or

minimal conditions of the sentence remain and more intensive

supervision is no longer necessary.

Change of Venue: Occurs when a juvenile has been transferred from one Colorado

judicial district, where the offense occurred, to another where the juvenile will receive probation supervision. Change of Venue typically occurs because the juvenile resides in a jurisdiction other

than where the offense took place.

Client Risk Level: Probationers are classified using a risk assessment instrument. The

primary instrument used for adults is the LSI (Level of Supervision Inventory). The primary juvenile instrument is the CJRA (Colorado Juvenile Risk Assessment). These instruments determine the level of

supervision for a probationer (e.g. Maximum, Medium, and

Minimum).

Courtesy Closure: A case that has closed in the supervising jurisdiction and returned to

the originating or sentencing district (adult only).

Courtesy Supervision: Occurs when an adult probationer has received a probation sentence

in one Colorado judicial district but will be supervised by the

probation department in another Colorado judicial district because

they reside in that jurisdiction. The originating district retains $% \left(\frac{1}{2}\right) =\frac{1}{2}\left(\frac{1}{2}\right) =\frac{1}{2}\left$

jurisdiction over the case.

Community Corrections: A community-based sentence that is more restricted than probation

supervision but less restrictive than a secure facility. A community corrections sentence typically includes both a residential and non-residential component with supervision from a case manager. Because probation maintains jurisdiction over offenders sentenced to

community corrections, they are also monitored by a probation

officer (adult only).

Deferred Judgment and

Sentence/Adjudication: Refers to a case status in which the offender, (adult or juvenile) has

entered a plea of guilty and, through an agreement with the district attorney and consent of the court, the case is continued for a set period of time. The offender is usually supervised by probation and upon successful completion of the deferred judgment the case is

dismissed.

Direct File: A case filed by a District Attorney in which a juvenile is prosecuted

as an adult.

Intake: The initial process for setting up the supervision of probationers in

the absence of a pre-sentence investigation. The intake process typically entails a review of the Terms and Conditions of the probation sentence, an assessment of risk and needs, and initial

referral for services.

Interstate: Refers to offenders who have committed crimes in a state other than

where they reside. These offenders apply to have their supervision transferred to their state of residence and are screened by the Interstate Compact Office prior to acceptance of supervision.

Investigations: An investigative process conducted by probation officers prior to

sentencing on a criminal offense. The information (e.g. risk for reoffense, service needs, criminal, social, education and substance
abuse history, impact of the offense on victim(s) etc.) gathered
during a pre-sentence investigation is used to inform sentencing

decisions and supervision strategies.

Length of Stay: The period of time an offender is on probation supervision.

Monitoring: DUI/DWAI offenders who, as a part of their sentence, are required to

have their compliance with court orders monitored by the probation

department.

Revoked: The withdrawal of a probation sentence due to a new misdemeanor

or felony offense or a technical violation of the Terms and Conditions of the probation sentence. Following a revocation of probation, the

offender is re-sentenced by the court.

Success: Successful terminations represent those offenders who meet their

Terms and Conditions of their probation sentence and the length of

their sentence has expired.

Technical Violation: Occurs when a probationer has been non-compliant with the Term(s)

and Condition(s) of probation for reasons other than a new crime

(e.g. drug use, missed appointments etc).

Transfer Hearing: A judicial proceeding in which the court makes a determination after

a hearing to prosecute a juvenile as an adult.

Supreme Court Glossary of Terms

Civil Appeal-A written request to modify or reverse the judgment of a trial court or intermediate level appellate court in a civil case.

Criminal Appeal-A request to modify or reverse the judgment of a trial court or intermediate level appellate court in a criminal case.

Habeas Corpus-(Habeas corpus ad subjiciendum) "An independent civil action to determine not the guilt or innocence of the person held in custody, but whether the custody is unlawful. Common grounds for relief under the writ include a conviction based on illegally obtained evidence, a denial of effective assistance of counsel, or a conviction by a jury that was improperly selected and impaneled. Use of the writ is not limited to criminal matters. It is also available in civil matters, as, for example, to challenge a person's custody of a child or the institutionalization of a person declared incompetent."

Interlocutories-An interlocutory appeal is one which is not determinable of the controversy, but which is necessary for a suitable adjudication of the merits. Colorado Appellate Rule 4.1 governs interlocutory appeals in criminal cases and provides that the state may file an interlocutory appeal in the Supreme Court from a district court ruling granting a motion in advance of the trial by the defendant for the return of property and to suppress evidence or to suppress an extra-judicial confession or admission. This is only one example of an interlocutory appeal.

Interrogatories-Pursuant to Article VI, section 3 of the state Constitution, the Court may be required to answer "important questions upon solemn occasions" propounded by the Governor, the Senate, or the House of Representatives. These questions are called "interrogatories."

Judicial Discipline or Disability-Judges who are alleged to have engaged in misconduct or to be suffering from a disability which is or is likely to become of a permanent character may be subject to judicial discipline. The Colorado Commission on Judicial Discipline investigates such allegations and, if it concludes that the judge has engaged in misconduct or is disabled, it may recommend to the Supreme Court a range of sanctions, including removal of the judge from office, retirement of the judge for a disability, reprimand or censure of the judge, or assessment of costs against the judge.

Original Proceedings-Colorado Rules of Civil Procedure 21 provides the Colorado Supreme Court with discretion to exercise original jurisdiction in extraordinary circumstances where no other remedy is available. Original proceedings are used to test whether the trial court is proceeding without jurisdiction or in excess of its jurisdiction and to review a serious abuse of discretion when an appellate remedy would be inadequate. The remedy in an original proceeding takes the form of a special mandate from the Supreme Court

addressed to an individual, official body, or lower court and may be used to restrain or compel the acts of a trial court. The Court issues a "rule to show cause" why the relief requested in the petition should not be granted. After considering the written briefs, the Supreme Court either makes the rule absolute (grants the relief requested) or discharges the rule (denies the relief requested).

Petitions in Certiorari-A writ of common law origin issued by a superior to an inferior court requiring the latter to produce a certified record of a particular case tried therein. The writ is generally issued so that the issuing court may inspect the proceedings and determine whether there have been any irregularities. Like the United States Supreme Court, the Colorado Supreme

Supreme Court Glossary of Terms

Court uses the writ as a discretionary device to choose which cases it wishes to hear. Colorado Appellate Rules 49-58 govern writs of certiorari.

Reapportionment-Article 5, section 48 of the state Constitution provides that after the decennial federal census, the senatorial districts and representative districts shall be established, revised, or altered, and the members of the senate and the house of representatives apportioned among them, by a Colorado reapportionment commission. The commission must publish a preliminary plan for reapportionment of the members of the general assembly and shall hold public hearings thereon. After the completion of such hearings, the commission must finalize its plan and submit the same to the Colorado Supreme Court for review and determination as to whether the plan meets constitutional standards. The Supreme Court must either approve the plan or return the plan and the court's reasons for disapproval to the commission. If the plan is returned, the commission shall revise and modify it to conform to the court's requirements and resubmit the plan to the court. If the plan is approved by the court, it shall be filed with the secretary of state for implementation.

Request for Stay Pending Appeal-A stay is a suspension of the case or some designated proceedings within it. Colorado Appellate Rule 8 governs stays pending appeal.

Rule 21.1-This rule of appellate procedure governs certification of questions of law to the Colorado Supreme Court by the United States Supreme Court, federal courts of appeals, federal district courts, and the federal Court of Claims. Under the rule, a certifying court may request that the Colorado Supreme Court answer a question of law if there is involved in any proceeding before the certifying court a question of state law which may be determinative of the cause pending and to which it appears that there is no controlling precedent in the Colorado Supreme Court's decisions.

Special Concurrences-An opinion in which a justice expresses agreement with the particular result in a given case while objecting to a line of reasoning. The special concurrence may relate to the majority opinion in its entirety or to the result only.

Statutory Reviews-Section 1-40-107, C.R.S., provides a mechanism by which registered electors who meet certain criteria and who believe that a ballot title contains multiple subjects may petition the Supreme Court to review the title board's action or decision.

Unauthorized Practice-The practice of law by one who is not licensed as an attorney in Colorado. The Supreme Court has the exclusive jurisdiction to define the practice of law and to prohibit the unauthorized practice of law within the state (see C.R.C.P. 229 through 240.1).

Abatement of action-A suit, which has been quashed and ended.

Accord-A method of discharging a claim upon agreement by the parties to give and accept something in settlement of the claim.

Acquittal-The verdict of not quilty for a defendant in a criminal case.

Actual malice-To win a defamation suit, public officials or prominent people, such as political candidates or movie stars, must prove that the offender made a false statement with actual malice. This means the statement was made with knowledge that it was false or with serious doubts about whether it was true.

Addendum-An add-on to something. For example, on a court document, if changes need to be made or information added, a new document can be written up, signed, and filed as an addendum to the original document.

Administrator-An individual appointed by the court to manage the estate of a person who died without leaving a valid will.

Administrative Support Order-Cases in which the delegate child support unit (typically the department of social.

Adversary system-The system of trial practice in which each of the opposing parties has full opportunity to present and establish his/her contention before the court.

Advisement-The consultation of the court.

Affidavit-A written or printed statement of facts, made voluntarily, and confirmed by the oath or affirmation of the party making it, taken before a person having authority to administer such oath or affirmation by law.

Agent-A person who has received the power to act on behalf of another, bind that other person as if he or she were himself or herself making the decisions.

In Probate: An attorney in fact under a durable or non-durable power of attorney, an individual authorized to make decisions for another under the "Colorado Patient Autonomy Act".

Aggravated damages-Special and highly exceptional damages awarded by a court where the circumstances of the conduct have been particularly humiliating or malicious towards the Plaintiff/victim.

Alimony-Also called maintenance or spousal support in a divorce or separation. Money paid by one spouse to the other in order to provide financial support after a divorce or legal separation.

Allegation-The assertion, claim, declaration, or statement of a party to an action, made in a pleading, setting out what he/she expects to prove.

Allocation of parental responsibilities-Commonly known as "custody". In divorce, legal separation, or custody actions regarding children, the Court will allocate parental rights and responsibilities for the care of the children.

Alternative Dispute Resolution (ADR)-Methods for resolving problems without going to court.

Ancillary Proceedings-A type of probate filing in which a probate case had been opened in another state, but the decedent had property in the state of Colorado.

Annulment-To make void or null; abolish; cancel; invalidate a marriage. The legal term is "Declaration of Invalidity of Marriage".

Answer-The pleading in a civil suit by which the defendant admits, denies or otherwise controverts the sufficiency of the allegations of facts set forth in the plaintiff's petition. It also contains defenses the defendant may have to the plaintiff's allegations.

Appeal-A request by the losing party in a lawsuit for a higher court to review a lower court decision.

Appearance-When you physically appear or show up in Court.

Appellant-The party who appeals a trial court decision that he/she/it has lost.

Appellee-In some jurisdictions the name used for the party who has won at the trial court level, but the loser (appellant) has appealed the decision to a higher court. Thus, the **appellee** has to file a response to the legal brief filed by the appellant. In many jurisdictions the appellee is called the "respondent."

Applicant-A person who files an Application for Informal Appointment of a Personal Representative.

Application-A written request to the registrar for an order of informal probate or appointment under informal probate and appointment proceedings.

Appurtenance-Something that, although detached, stands as part of another thing. An attachment or appendage to something else. Used often in real estate context where an "appurtenance" may be, for example, a right of way over water – although physically detached, is part of the legal rights of the owner of another property.

Arbitration-The referral of a dispute to an impartial third person chosen by the parties to the dispute. The parties agree in advance to abide by the arbitrator's decision following a hearing at which both parties have an opportunity to be heard. Sometimes three persons sit as an arbitration panel.

Arrears-A debt that is not paid on the due date adds up and accumulates as "arrears."

Assignment-The transfer of legal rights, such as the time left on a lease, from one person to another.

Assumption of risk-A defense raised in personal injury lawsuits. Asserts that the plaintiff knew that a particular activity was dangerous and thus bears all responsibility for any injury that resulted.

Attachment-An additional or supplementary remedy that allows the plaintiff to place a lien on property belonging to the defendant to make sure there will be means of satisfying (paying) a judgment that may be entered in a civil case.

Bad faith-Intent to deceive. Dishonesty or fraud in a transaction, such as entering into an agreement with no intention of ever living up to its terms or knowingly misrepresenting the quality of something that is being bought or sold.

Bailiff-Court employee whose duty is to keep order in the courtroom.

Bankruptcy-A process governed by federal law to help when people cannot or will not pay their debts.

Bench warrant-An order issued by a judge for the arrest of a person.

Bigamy-A person who enters into a marriage with one person while still legally married to another.

Bill of particulars-A written statement specifying the details of the demand set forth in the petition in a civil action.

Binder-An outline of the basic terms of a proposed sales contract between a buyer and a seller.

Bond-Money or property given to the court to hold a hearing date or to get someone out of iail.

Breach of contract-The failure to do what one promised to do under a contract. Proving a breach of contract is a prerequisite of any suit for damages based on the contract.

Breach of trust-Any act or omission on the part of the trustee, which is inconsistent with the terms of the trust agreement; or the law of trusts. A prime example is the redirecting of trust property from the trust to the trustee, personally.

Breach of warranty- A civil case in which a plaintiff claims that a product does not perform as represented.

Brief-A written statement by counsel summarizing the facts of a case, the pertinent laws, and arguments of how the law applies to the facts supporting the lawyer's position.

Burden of proof-In civil cases, the plaintiff must prove her/his case with a "preponderance of evidence."

Buy-Sell agreement-An agreement among business partners that specifies how shares in the business are to be transferred in the case of a co-owner's death.

- C.A.R.-Abbreviation for "Colorado Appellate Rules".
- C.R.S.- C.R.C.C.P.: Abbreviation for Colorado Rules of County Civil Procedure.
- C.R.S.- C.R.C.P. Abbreviation for Colorado Rules of Civil Procedure.
- C.R.S.-Abbreviation for "Colorado Revised Statutes".

Capacity-A legal qualification, such as legal age, that determines one's ability to sue or be sued, to enter into a binding contract, etc.; or the mental ability to understand the nature and effect of one's acts.

Case law-Law based on previous verdicts and written judicial decisions.

Case management order-An order by the court that outlines the steps the parties must follow for their case to continue.

Cease and desist order-An order of an administrative agency or court prohibiting a person or business from continuing a particular course of conduct.

Certificate of Service-An area on a court form, usually at the end of the form, where you tell the court how and when you provided a copy of the court form to the other person in the case, before or directly after you gave the form to the court.

Certified copies-A copy obtained from the court that is certified by the clerk to be an authentic copy of the court record.

Change of venue-When a court case is moved from one location to another, usually because of a question of fairness.

Chapter 13 bankruptcy-A type of bankruptcy in which a person keeps his assets and pays creditors according to an approved plan.

Chapter 7 bankruptcy-A type of bankruptcy in which a person's assets are liquidated (collected and sold) and the proceeds are distributed to the creditors.

Character evidence-Proof or testimony given about another person's moral standing, general character, and reputation.

Charging lien-Entitles a lawyer who has sued someone on a client's behalf the right to be paid from the proceeds of the lawsuit, if there are any, before the client receives those proceeds.

Charter-A city's organic law, which means the law concerning a city issue will trump a state law governing the same issue.

Chattel-Moveable or transferable property; especially personal property.

Child and Family Investigator (CFI)-A court-appointed expert that investigates and writes a report to the Judge as to the children's best interests in a controversial divorce or custody case.

Child support-Money paid by a parent to the person with custody of the child(ren) to help meet the financial needs of their child(ren).

Child Support Enforcement (CSE)-A government agency that assists in collecting current and past-due child support. CSE also helps in establishing new support orders and paternity. **Circumstantial evidence**-Evidence that implies something occurred but does not directly prove it.

Citation-An order to appear in court at a certain place and time. Issuance of a citation is not an arrest.

Civil action-A non-criminal proceeding designed to resolve disputes between individuals and/or businesses.

Civil Protection Orders: (Prior to 7/1/03, known as Restraining Orders). District and county courts have original concurrent jurisdiction to issue temporary or permanent civil Protection orders for any of the following purposes: 1) to prevent assaults and threatened bodily harm; 2) to prevent domestic abuse; 3) to prevent emotional abuse of the elderly; and 4) to prevent stalking (See 13-14-102 C.R.S. and 13-1-136 C.R.S. and C.R.C.C.P. Rule 365).

Civil Union-Civil union" means a relationship established by two eligible persons that entitles them to receive the benefits and protections and be subject to the responsibilities of spouses. C.R.S. 14-15-103

Claim-To demand or assert as a right. Facts that combine to give rise to a legally enforceable right or judicial action. Demand for relief. A claim is something that one party owes another. Someone may make a legal claim for money, or property.

Claimant-A person or entity to whom the decedent of the estate has a financial or other obligation also known as a *creditor*.

Class action suit-A lawsuit in which one or more parties file a complaint on behalf of themselves and all other people who are "similarly situated" (suffering from the same problem).

Often used when a large number of people have comparable claims.

Clear and convincing evidence-Evidence indicating that the thing to be proved is highly probably or reasonably certain. This requires more than a "preponderance of the evidence" but less than "beyond a reasonable doubt."

Clerk and Recorder-The Clerk and Recorder issues and records marriage licenses, records all real estate transactions, issues liquor licenses, registers voters, manages all primary,

general and county elections, and sometimes city and school district elections. The Clerk and Recorder also operates the Motor Vehicle Divisions in the State of Colorado for titling vehicles and issuing license plates. There is a Clerk and Recorder in each county in Colorado.

Closing arguments-The final statements in a trial arguing for the evidence you presented or against the evidence the other side presented. This is your final chance to persuade the Judge or jury.

Co-petitioner-A person who jointly completes, signs, and files a written Petition, or a written application to the Court with the Petitioner, asking for specific action to be taken.

Coercion-Compulsion by physical force or threat of physical force; an act, such as signing a will under coercion, is not legally valid.

Cohabitation-A living arrangement in which an unwed couple live together in an intimate relationship that resembles a marriage.

Collateral-An asset that a borrower agrees to give up if he or she fails to repay a loan.

Collateral estoppel-In civil litigation, an affirmative defense to a claim that bars a party from relitigating an issue determined in an earlier action, even if the two actions significantly differ from one another.

Collusion-A secret agreement between two or more persons, who seem to have conflicting interests, to abuse the law or the legal system, deceive a court or to defraud a third party.

Colorado Rules of Professional Conduct-The rules of conduct that govern the legal profession. The rules contain general ethical guidelines and specific rules written by the American Bar Association and adopted by the Colorado Supreme Court.

Comity-A code of etiquette that governs the interactions of courts in different states, localities and foreign countries. Courts generally agree to defer scheduling a trial if the same issues are being tried in a court in another jurisdiction. In addition, courts in this country agree to recognize and enforce the valid legal contracts and court orders of other countries.

Common law marriage-A marriage that takes legal effect, without license or ceremony, when a couple live together as husband and wife, intend to be married and hold themselves out to others as a married couple.

Community property-Property purchased or received by a couple during their marriage.

Comparative negligence-Also called comparative fault. The doctrine by which acts of opposing parties are compared in fault on a percentage basis. A party who is 50 percent or more at fault cannot recover. A party who is less than 50 percent at fault may recover, but at the reduced percentage.

Compensatory damages-Money awarded to reimburse actual costs, such as medical bills and lost wages. Also awarded for things that are harder to measure, such as pain and suffering.

Complainant-In civil cases, the person who initiates a lawsuit. In criminal cases, the chief or only witness for the prosecution may sometimes be referred to as the complainant.

Complaint-In a civil action, the document that initiates a lawsuit. The complaint outlines the alleged facts and reason for the case. In a criminal action, a complaint is the preliminary charges filed against a defendant, usually filed by the police or court.

Concurrent jurisdiction-A situation where more than one court has jurisdiction over the same subject matter. Usually the first court that takes the case obtains jurisdiction.

Condemnation-A civil case in which the plaintiff, usually the Department of Transportation but may be a city or state district, is asking that property be condemned and taken so that it may be put to that department's use (See §38-3-105 C.R.S.)..

Confidentiality-The state of having the release of certain information restricted. It is the relationship between a lawyer and a client, guardian and ward, or between spouses, with regard to the trust that is placed in the one by the other.

Conflict of interest-A conflict of interest occurs when a person or organization has a responsibility to two or more people or organizations at the same time, but doing the best thing for one may harm the other.

Contempt of court-A process brought before the Court to enforce non-compliance the existing order by one or more of the parties.

Continuance-The postponement of a court case for another time or day.

Contract-An agreement between two or more parties creating obligations enforceable or otherwise recognizable at law.

Contributory negligence-In any action based upon the negligence of the defendant, the plaintiff's own contributory negligence may either defeat or reduce the amount of recovery.

Conviction-A finding that the defendant is guilty in a criminal case.

Copyright-A person's property right to prevent others from copying works that they have written, authored or otherwise created.

Corroborating evidence-Additional evidence which strengthens or confirms already existing evidence.

Counterclaim-After a lawsuit is filed, a claim for relief brought by a defendant against the plaintiff, particularly a claim in opposition to or as a setoff against the plaintiff's claim.

County Court Counter Claim: A civil case in which a defendant desires to counterclaim against the Plaintiff. In County Court if the counterclaim exceeds the jurisdiction of County Court, a transfer of the case to District Court may be requested by the defendant or made automatically by the court (See C.R.C.P. 313).

Court of record-Any court that makes a record of the proceedings.

County Felony-Criminal felony cases that have preliminary work done at the county court level before being bound over (sent) to district court.

Covenant- Provisions in a deed limiting the use of the property and prohibiting certain uses. Breech of covenant claims are usually filed by homeowner's associations.

Creditor-A person or entity to whom the decedent of the estate has a financial or other obligation also known as a *claimant*.

Cross-claim-A claim by one defendant against another defendant.

Cross-examination-Questioning of the other party's witness.

Custodian-The person appointed to manage and dispense funds for a child without constricting court supervision and accounting requirements.

Custody-In family law cases, it is also known as allocation of parental responsibilities, and refers to decision-making and parenting time. In criminal cases, this means the restraint of a person's freedom in any significant way. Someone in jail is considered to be "in custody".

Cyberstalking-The act of threatening, harassing or annoying someone throughout cyberspace, with the intent of placing the recipient in fear that the person threatening will injure that person or the person's family or household.

Damages-The monetary compensation which may be recovered by a party for personal injury, or loss or damage to one's property or rights as a result of another party's unlawful act or negligence.

Debtor-A person who owes money, goods or services to another.

Decedent-A person who has passed away.

Declaratory Judgment- A civil case in which the plaintiff is asking the court to declare (order) something. It is

used to settle and gain relief from uncertainty with respect to rights, status, or other legal relations.

Decree-The final order of the Court that disposes of or ends the marriage or legal separation proceedings.

Deed-A written legal document that describes a piece of property and outlines its boundaries. The seller of a property transfers ownership by delivering the deed to the buyer in exchange for an agreed upon sum of money.

Default-If the defendant does NOT appear at the time of the hearing or file an answer, the Court may enter "default" or "failure to appear/answer" which entitles the plaintiff to all relief asked for in the complaint (i.e. money, possession of property, etc.).

Default judgment-When a party against whom a judgment for affirmative relief is sought has failed to plead or otherwise defend, she/he is in default and a judgment by default may be entered by the clerk of court.

Defendant-The person that is being sued or the person charged with a crime in a criminal case.

Dependency and Neglect- A child is dependent or neglected if a parent, guardian, or legal custodian has abandoned the child or has subjected the child to mistreatment or abuse, whether the parent is or is not at fault. In addition, a child is dependent or neglected if the child has run away from home or is beyond the control of their parents (For other examples, see §19-3-102 C.R.S.).

Depose-To make a deposition, to give evidence in the shape of a deposition, to make statements which are written down and sworn to; to give testimony which is reduced to writing by a duly qualified officer and sworn to by the deponent.

Deposition-The testimony of a witness, taken in writing, under oath or affirmation, in answer to questions. This is held out of court with no Judge present, but the answers often can be used as evidence in the trial.

Determination of Interests- A civil case in which the plaintiff asks the court to determine his or her interest in something. (e.g. two attorneys have been partners in a law practice. Now the partnership is being dissolved, and the attorneys cannot agree on who gets what, for example: furniture, computer, client list, etc.).

Devisee-A person or entity designated in a Will to receive real or personal property.

Diligent efforts-Steady, persistent efforts to locate an individual to complete personal service, including contacting friends, family, business associates; completing an internet search; and attempting personal service by a Process Server, Police Department or Sheriff's Office.

Dismissal with prejudice-A dismissal "with prejudice" bars refiling of the lawsuit or charge.

Dismissal without prejudice-The dismissal of a case while allowing the party to sue again on the same cause of action at some future time.

Disposition- The final settlement of a matter, and with reference to decisions announced by a court, a judge's ruling is commonly referred to as a disposition.

Dissolution-Often used in divorce cases. Ending a marriage or civil union.

Distraint Warrant- A filing by the State Department of Revenue for a judgment for outstanding State

Taxes that allows for a lien to be placed on the debtor's assets.

District Court-District Courts hear civil cases in any amount, as well as domestic relations, criminal, juvenile, probate, and mental health cases. District court decisions may be appealed to the Colorado Court of Appeals (in some cases directly to the Colorado Supreme Court).

Docket-The schedule of court proceedings.

Domicile-The permanent residence of a person, a place to which, even if he/she were temporary absence, they intend to return. In law, it is said that a person may have many residences but only one domicile.

Duces tecum-Latin meaning "bring with you". Used most frequently for a subpoena (as in "subpoena duces tecum") which seeks not the appearance of a person before a court but the surrender of a thing (document or some other evidence) by its holder, to the court, to serve as evidence in a trial.

Due process-A fundamental, constitutional guarantee that all legal proceedings will be fair and that one will be given notice of the proceedings and an opportunity to be heard before the government acts to take away one's life, liberty, or property.

Duress-Where a person is prevented from acting (or not acting) according to their free will, by threats or force of another, it is said to be "Under Duress".

Early neutral evaluation-An early intervention in a lawsuit by a court appointed evaluator, to narrow, eliminate, and simplify issues and to assist in case planning and management. Settlement of the case may occur.

Easement-Gives one party the right to go onto another party's property. Utilities often get easements.

Emancipation-The freeing of a minor child from the control or custody of his or her parent(s) and allowing the minor to live on his or her own or under the control of others. It usually applies to adolescents who leave their parents' household by agreement or demand. Emancipation may also end the responsibility of a parent for the acts of a child, including debts, negligence, or criminal acts.

En banc-A session in which the entire membership of the court participates in a decision.

Encumbrance-Any claim or restriction on a property's title.

Enjoin-To order a person to perform, or to abstain and desist from performing a specified act or course of conduct.

Escrow-Money or documents, such as a deed or title, held by a third party until the conditions of an agreement are met. For instance, pending the completion of a real estate transaction, the deed to the property will be held "in escrow."

Estate-All property owned by a person on the date of death that is subject to probate.

Eviction-Legally removing someone from a property, like an apartment or house, because they aren't paying rent or aren't following the rules in a lease.

Evidence-The testimony, writings, material objects, or other things presented to the senses that are offered to prove the existence or nonexistence of a fact.

Ex parte-Latin that means "by or for one party." A proceeding in which only one party takes part.

Exemplified-Copy of a court document with court seals from the out-of-state Court verifying the authenticity of the document.

Exhibit-A paper document or other physical object or photograph introduced into evidence to prove or deny a claim during a trial, hearing, or deposition.

Exigent circumstances-Emergency conditions.

Expedited Placement- A dependency and neglect case in which at least one child of the family is under the age of 6 years on the date the petition is filed qualifies as an Expedited Permanency Planning (EPP) case (§19-3-104 C.R.S.).

Expert witness-A witness with a specialized knowledge of a subject who is allowed to discuss an event in court even though he or she was not present.

Expunge-To physically erase, to white or strike out. To "expunge" something from a court record means to remove every reference to it. In juvenile delinquency records, "such records are deemed never to have existed".

Extortion-Forcing a person to give up property through the use of violence, fear or under pretense of authority.

Fact-finder-The person or persons who make(s) determinations regarding the facts that are disputed by the parties in a case. When a trial involves a jury, the jurors are the fact-finders. If there is no jury, then the judge or magistrate is the fact-finder.

Fact-finding-An investigation of a dispute by a neutral third party who examines the issues and facts in a case, and who may or may not recommend settlement procedures.

Family Court Facilitator-An individual who assists with domestic relations cases and conducts Initial Status Conferences. The Family Court Facilitator can help you understand what you need to do during your case, answer questions, and give you instructions about the next steps in your case. The Family Court Facilitator cannot give legal advice.

Family Support Registry-The central payment processing center for the State of Colorado for child support and maintenance (spousal/partner support)

Felony-A crime punishable by imprisonment or by death in a state penal institution.

Fiduciary-A person having a legal relationship of trust and confidence to another and having a duty to act primarily for the other's benefit, e.g., a guardian or trustee.

File-To deposit with the clerk of the court a written complaint or petition which is the opening step in a lawsuit and subsequent documents, including an answer, motions, petitions, orders etc.

A record of the court. A paper is said to be **filed** when it is delivered to the court to be kept on file as a matter of record and reference.

Forcible Entry and Detainer-Eviction; a civil case in which the plaintiff is seeking to regain possession of leased.

Foreclosure-When a borrower cannot repay a loan on a piece of property, like a house or condominium, and the lender asks the court for an order to force the sale of the property.

Foreclosure other than Rule 120- A legal proceeding to terminate a mortgager's interest in property, instituted by the lender either to gain title or to force a sale in order to satisfy the unpaid debt secured by the property (See §38-38-701 C.R.S.).

Foreign judgment-Any judgment, decree, or order of a court of the United States or of any other courts outside of Colorado that should be honored and given effect by Colorado courts. (Civil protection orders issued by other states are not considered foreign judgments and have their own process and rules for enforcement, found in C.R.S. § 13-14-104.)

Forgery-A false document, signature, or other imitation of an object of value used with the intention to deceive another into believing it is the real thing.

Formal-Opening an estate after prior notice to Interested Persons.

Fraud-Intentionally deceiving someone and causing that person to suffer a loss.

Fugitive-A person who runs away to avoid arrest, prosecution or imprisonment.

Gag order-A judge's order prohibiting the attorneys and parties in a pending lawsuit or criminal prosecution from talking about the case to the media or the public.

Garnishee-The person or entity (often a bank or employer) that receives a court order garnishing wages or funds it owes to a debtor.

Garnishment-A court-ordered procedure for taking money or property from someone to satisfy a debt. For example, a debtor's wages might be garnished to pay child support, back taxes, or a lawsuit judgment.

Good faith-Honestly and without deception.

Goods Sold and Delivered- A civil case in which the plaintiff claims that defendant purchased products, not services, but has failed to pay for them.

Grand jury-A panel of members of the public chosen from regular jury pool lists. This panel determines whether there is enough evidence to charge someone for a serious crime. Any charges issued by a grand jury are called indictments.

Green card-Also known as a permanent resident card. A Green Card holder is an immigrant who has become a lawful permanent resident of the U.S., and who can work legally, travel abroad and return, apply for permission for his/her spouse and children to immigrate to the U.S., and become eligible for citizenship.

Gross negligence-Refers to actions or inactions where there was a failure to use even the slightest amount of care in a way that shows recklessness or willful disregard for the safety of others.

Guardian-A person who is trusted by law with the care of another person or property of another, or both, as a minor or someone legally incapable of managing his or her own affairs.

Guardian ad litem-A court-appointed representative who is to defend or protect the interest of a person under legal disability, such as a child or incompetent individual involved in a legal court proceeding.

Guardianship-The office, duty, or authority of a guardian.

Habeas corpus-Latin phrase meaning "you have the body". A Writ of Habeas Corpus is an order to bring a person before the court.

Habitual offender-Also known as a "recidivist." A person who is convicted and sentenced for multiple crimes over a period of time and even after serving sentences of incarceration, demonstrating a tendency toward criminal conduct.

Harassment-Used in variety of legal contexts to describe words, gestures, and actions which tend to annoy, alarm and abuse (verbally) another person.

Hearing-Any proceeding before a judge or other magistrate without a jury in which evidence and/or argument is presented to determine some issue of fact or both issues of fact and law. While technically a trial with a judge sitting without a jury fits the definition, a hearing usually refers to brief sessions involving a specific question at some time prior to the trial itself.

Hearsay-A written or spoken statement that was made outside of the court by someone other than the person testifying about that statement.

Heir-Person entitled to the property of the Decedent under statutes of Intestate Succession.

Heirs-Persons who are entitled by law to inherit the property of the deceased if there is no will specifying how the property should be divided.

Holographic will-An un-witnessed handwritten will. A few states, including Colorado, allow such documents to be admitted to probate, but most courts are very reluctant to accept them.

Homicide-The killing of one human being by the act, procurement, or omission of another. A person is guilty of criminal homicide if he purposely, knowingly, recklessly or negligently causes the death of another human being. Criminal homicide is murder, manslaughter or negligent homicide.

Hostile witness-A witness who testifies against the party who has called the person to testify. The hostile witness may be asked leading questions, as in cross-examination.

Hung jury-A divided jury that cannot agree on a unanimous verdict.

Illicit-Not permitted or allowed; unlawful.

Immaterial-Not essential or necessary, not important or pertinent; without weight; of no significance.

Immunity-Freedom from duty or penalty; exemption, as from serving in an office or performing duties that the law generally requires other citizens to perform.

Impanel-All the steps of determining and forming the jury in the trial of a particular case.

Impaired mental condition-A condition of the mind, caused by mental disease or defect, which does not rise to the level of insanity but prevents the person from forming the mental state required to find him or her guilty of the crime. If he or she is found not guilty because of impaired mental condition, they may be committed to the Department of Institutions.

Impeach-To accuse or deny or contradict. To call into question the truthfulness of a witness through other evidence that shows that the witness should not be believed.

Implied consent laws-Laws adopted by all states that apply to testing for alcohol in the blood, breath or urine. The principle underlying these laws is that any licensed driver who operates a vehicle has consented to submit to approved tests to show intoxication.

In camera-In chambers; in private. A cause is said to be heard *in camera* either when the hearing is had before the judge in his/her private room or when all spectators are excluded from the courtroom.

Inadmissible-Information which, under the established rules of evidence, cannot be admitted or received by the court.

Incapacitated person-A person who is unable to effectively receive and/or evaluate information or make or communicate decisions to such a degree that the individual lacks the ability to take care of his/her basic needs of physical health, safety or self-care.

Incarceration-Imprisonment or confinement in a jail or prison.

Incest-Any person who knowingly marries, inflicts sexual penetration, or sexual intrusion on an ancestor or descendant, including a natural child, child by adoption, or stepchild twenty-one years of age or older, a brother or sister of the whole or half blood, or an uncle, aunt, nephew or niece of whole blood.

Incoming Registration of Support-A domestic case in which a person had a Support Order that was entered in another state and he/she wants to enforce the case here, generally to modify the support order or to issue garnishments or wage assignments.

Incompetent-When someone is unable or unqualified to do something. The term also refers to someone who lacks the legal ability to stand trial or to testify, i.e., unqualified to testify.

Indictment-The formal written accusation of a crime made by a grand jury and presented to a court for prosecution against the accused person; the act or process of preparing or bringing the formal written accusation.

Indigent-A person meeting certain standards of poverty and, thereby, qualifying for waiver of fees or court-appointed counsel.

Informal-Opening an estate without prior notice of Interested Persons.

Informed consent-A person's agreement to allow something to happen or made with full knowledge of the risks involved and the alternatives.

Infraction-A violation, usually of a rule or local ordinance and usually not punishable by jail time.

Infringement-An act that interferes with one of the exclusive rights of a patent, copyright or trademark owner.

Initial Status Conference-A date for you to come to court to meet with a Family Court Facilitator who will help you understand what you need to do during your case, answer your questions, and give you instructions about the next steps in your case. However, you will not be given any legal advice.

Injunctive Relief- Plaintiff asks the court to restrain or enjoin another party from taking an action that may cause harm or result in injury, loss or damage to the plaintiff. May also include a temporary protection order. (See C.R.C.P. 65).

Injunction-A court order directing a person to keep oneself from doing something or ordering the person to do something.

Intent-The state of mind accompanying an act, especially a forbidden act. While motive is the reason for doing some act, intent is the mental resolution or determination to do it.

Interested persons-Person identified by Colorado Law who must be given notice of a court proceeding. The term may include heirs, children, spouse, devisees, beneficiaries, creditors,

claimants and persons having priority to serve as personal representative, depending on the circumstances.

Interlocutory-Refers to an order, judgment or appeal, that is temporary and issued or taken while the case is still pending and is not final.

Interrogatories-A written set of questions, submitted to an opposing party in a lawsuit as part of discovery, or served on a judgment debtor by a judgment creditor trying to collect a debt. Interrogatories must be answered in writing and under oath.

Intervenor-A person who voluntarily enters into an action or other proceedings with the approval of the court.

Intestate-An estate in which the person (decedent) did not live a will.

Intestate formal-Formal probate proceedings, with no will involved, may be commenced by an interested person filing a petition and, after notice and hearing, the court enters an order, adjudicates intestacy, determines heirs and appoints a personal representative.

Intestate Informal- Informal probate proceedings, with no will involved, may be commenced by an interested person filing an application for informal appointment.

Intestate succession-By Colorado law, a list of who will inherit the property when someone dies without a will.

Irrevocable trust-A trust that cannot be terminated by the settlor (the person who created the trust) once it's created.

Jeopardy-The risk of conviction and punishment that a criminal defendant faces at trial.

Joinder-The combining of parties or claims in a single lawsuit. Joinder can be either necessary or permissive.

Joint tenancy-Ownership by two or more people of the same property. This property may be real estate, cash or other items.

Judgment-A court's final determination of the rights and obligations of the parties in a case. The term includes a decree and any order that can be appealed.

Judgment creditor-The person(s), company or group who should receive a specific amount of money according to the Court's order.

Judgment debtor-The person(s), company or group who owes a specific amount of money according to the Court's order.

Jurisdiction-A court's power to decide a case or issue a decree.

Jury-A group of persons selected according to law and given the power to decide questions of fact and return a verdict in a court case.

Justice-The fair and proper administration of laws. It can also refer to a judge, especially of an appellate court.

Juvenile-A person who has not reached the age of majority, usually 18.

Juvenile delinquent-An underage person that has committed a crime in states where by law a minor lacks responsibility and may not be sentenced as an adult.

Legal Separation-A court order granting the right to live apart, with the rights and obligations of divorced persons, but without divorce. The order can include issues relating to child custody, alimony, child support, division of property and debts.

Letters-A document issued by the Court, identifying the authority of the Personal Representative.

Levy-A legal process to obtain property or cash from the judgment debtor to satisfy a judgment.

Liability-Any legal responsibility, duty or obligation.

Lien-A claim that a person has upon the property of another as security for a debt owed.

Litigant-A party to a lawsuit, one who is engaged in litigation, usually referred to active parties in a case.

Litigation-A lawsuit, legal action, including all proceedings therein.

Magistrate-A person other than a judge authorized by Colorado law or by Colorado court rules to make orders or judgments in court proceedings, like trials or hearings.

Maintenance-Maintenance is the new term for "alimony" or "spousal/partner support". Maintenance is financial support paid to a former spouse or partner.

Mandate-A command, order or direction, written or spoken which the court is authorized to give and a person is must obey.

May-In legal terms, "may" is defined as "optional" or "can".

Mechanics' Lien-Plaintiff has provided goods and/or services on a property (real property) for which he or she has not been paid and plaintiff has subsequently filed a lien against the property to ensure payment. (See §38-22-101 C.R.S.).

Mediation-A trained neutral person helps people involved in a court case reach their own solution.

Minor-A person who does not have the legal rights of an adult. Someone who has not yet reached the age of majority which in most states is the age of 18.

Misdemeanor- A criminal offense punishable by a sentence in the county jail.

Mistrial-A trial ended before a verdict is reached because of a basic error that is harmful to the defendant.

Modification-Any change to a current court order or decree.

Money- A civil case in which the plaintiff claims a demand for money owed.

Money judgment-Part of a judgment that requires the payment of money by one party (the judgment debtor) to another (the judgment creditor).

Moot-An issue which no longer is important.

Motion-A written or oral request a party makes to the Court for a specified ruling or order.

Motion in limine-A written motion which is usually made before or after the beginning of a jury trial for a protective order against extremely harmful evidence.

Motion to suppress-A motion asking that allegedly secured illegal evidence be left out of the trial.

Nominee-The person seeking appointment as Personal Representative.

Notary Public-A person authorized by the state in which the person resides to certify documents. The signature and seal or stamp of a notary public is necessary to attest to the oath of truth of a person making an affidavit and to attest that a person has acknowledged that he/she executed a deed, power of attorney or other document, and is required for recording in public records

Note- A civil case in which the plaintiff claims defendant has signed a note (a borrower's legally binding written promise to repay a debt to a lender on a specified date) and has defaulted on the payment for that note.

Oath-A serious affirmation or promise to tell the truth or to take a certain action.

Order-A formal written direction given by a judge or magistrate.

Outgoing Registration of UIFSA- An administrative order filed by the Department of Health Services that they want to have enforced in another state.

Parental responsibility-This term includes both parenting time and decision-making responsibilities regarding the children. (The term "Custody" is no longer used.)

Parental Rights-In the State of Colorado the freedom to decide who cares for children and how. Also includes the freedom to decide how to spend time with a son or daughter, including

activities and time, in order to raise a child. Decisions about school, religion, and medical treatment are included.

Parenting plan-A written document that identifies decision-making responsibilities, parenting time, relocation, child support, and child tax exemption relating to the children in a divorce or custody case.

Parenting time-Also known as "*Visitation*". The right of a parent to spend time with their children by order of the Court.

Party-One of the participants in a lawsuit or other legal proceeding who has an interest in the outcome.

Paternity-A specific man being the natural or biological father of a child.

Payable on Death (POD)-A bank account that names a specific person as beneficiary of all funds once the account holder dies. Probate is not necessary.

Permanent Protection Order (PPO)-An order granting continuous protection to prevent assaults and threatened bodily harm, domestic abuse, emotional abuse and stalking.

Person in Interest-Property owner or other individual or group named as the landlord on a lease or person who has some sort of involvement or investment in the rental or home.

Personal representative-A person at least 21, resident or non-resident of Colorado, who has been appointed to administer the estate of the Decedent and may also be referred to as an Executor/Executrix.

Personal Service-Delivering a summons, complaint, or other legal document which must be served by handing it directly to the person named in the document.

Petition-A written application to the Court asking for specific action to be taken.

Petitioner-A person who is completing and filing a written Petition (application) with the Court

In Probate: A person who files a Petition for Formal Appointment of Personal Representative and/or Determination of Heirs.

Plaintiff-The person who starts a lawsuit. This person may also be known as "claimant", "petitioner", or "applicant".

Pleading-The formal presentation of claims and defenses by parties to a lawsuit. The specific papers by which the allegations of parties to a lawsuit are presented in proper form; specifically, the complaint of a plaintiff and the answer of a defendant plus any additional responses to those papers that are authorized by law.

Power of Attorney-A written document in which one person appoints another person to act as an agent on his or her behalf, giving authority to perform certain acts or functions.

Prenuptial agreement-A written agreement setting out terms of the relationship for the division of property and financial issues for a couple who are about to live together or marry should the relationship or marriage later be dissolved.

Pro bono-For the good; used to describe work or services done or performed free of charge.

Pro se- (pronounced pro say) Latin phrase that means "for himself." A person who represents himself in court alone without the help of a lawyer is said to appear pro se.

Probate-A type of court case or area of law that focuses on guardianships, conservatorships, or division of a person's property after death.

Process Server-A person who serves or delivers legal paperwork.

Promissory note-A written document in which a borrower agrees (promises) to pay back money to a lender according to specified terms

Public Administrator Statement-A type of probate filing. The public administrator files statements of accounts in small estates.

Public Notice-Document which is submitted to the local newspaper (that must meet the qualifications of a legal publication) to publish notice of a requested name change.

Public Trustee-In Colorado, an individual appointed by the Governor that keeps deeds of trusts related to real estate, handles the sale of foreclosed real estate, and collects taxes related to real estate. A public trustee is appointed in each county or the treasurer in the county acts as public trustee.

Public Utilities Commission- A review of a decision by the Public Utilities Commission for the purpose of having the lawfulness of the final decision inquired into and determined. (See §40-6-115 C.R.S.).

Publication-A method of providing legal notice, conveying or making information generally known to the public, usually by means of an approved newspaper in the appropriate county or district.

Real property-Land and all the things that are attached to it, like a garage or barn. Anything that is not real property is personal property. Personal property is anything that isn't nailed down, dug into, or built onto the land. A house is real property, but a dining room set is not. **Registered Agent-**A person authorized to accept Service of Process for a corporation.

Registration of Foreign Decree- When a party to a domestic relations case, filed in another state, seeks to register (or file) an out-of-state case into the State of Colorado for purposes of enforcement. (See §14-11-101 C.R.S.).

Replevin-Legal way to get property back from a person who has wrongfully taken or kept property. You must have had or have the right to keep to the property.

Respondent-A person who has been named in a court case, and was served legal documents that were started and given to the Court by another person, known as the "Petitioner". If the Respondent wishes to have a say in the case they must file or give a response to the Court.

Return of Service-Written proof under oath by a process server saying that they delivered legal documents (such as a summons and complaint). "Return of Service" is also referred to as "Proof of Service".

Right of Survivorship-When property is owned by two or more people and one of the owners dies, his or her share goes to the remaining owners without needing to open a probate case.

Rule 105 Quiet Title- Plaintiff asks the court to determine the rights of all parties with respect to real property and its possession (See C.R.C.P. 105 and C.R.C.P. 105.1(b)).

Rule 106 Writs/Contempt-A civil case brought in district court that allows for relief to be obtained in the following instances: 1) where any person not being committed or detained for any criminal or supposed criminal matter is illegally confined or restrained; 2) to compel a lower judicial body, governmental body, corporation, board, officer or person to perform an act which the law specially enjoins as a duty resulting from an office, trust, or station, or to compel the admission of a party to the use and enjoyment of a right or office to which he is entitled, and from which he is unlawfully precluded; 3) when any person usurps, intrudes into, or unlawfully holds or exercises any office or franchise; 4) where any governmental body or officer or any lower judicial body exercising judicial or quasi-judicial functions has exceeded its jurisdiction or abused its discretion, and there is no remedy otherwise provided by law.

Rule 120 Deed of Trust- A party holding interest in property through an instrument in which there is default on the instrument, may ask the court to order the property sold by the public trustee (See C.R.C.P. Rule 120).

Satisfaction of Judgment-The document stating the Judgment Debtor has satisfied (paid) the judgment. If the judgment has been paid, this document must be filed by the Judgment Creditor with the Clerk of Court in order to remove the judgment from credit reports as being unpaid. The satisfaction can be "Full" or "Partial".

Security Agreement-A contract between a lender and borrower that states that the lender can repossess the property a person has offered as collateral if the loan is not paid as agreed.

Self-represented Litigant-Also known as a Pro Se Party. A person who represents himself or herself in court without the help of a lawyer.

Separation Agreement-Written arrangements concerning custody or parental obligation, child support, spousal maintenance (alimony), and property division made by a married couple who are usually about to obtain a divorce or legal separation

Serve-To give court paperwork that starts a court case or is part of a court case to the person that is being sued or the other person in the case. This is done by a person who isn't involved in the case or a sheriff or private process server. The person starting the case **cannot** deliver the paperwork.

Service of Process

The official act by which a party is notified that a court action has been filed against them. They are personally served with a copy of the document(s) filed and information as to the steps they should take in order to respond to the court action.

Services Rendered- A civil case in which a party performs a service but is not compensated as agreed.

Settle-To reach an agreement.

Settlement-The resolution or compromise by the parties in a civil lawsuit.

Settlement Conference-An informal assessment and negotiation session conducted by a legal professional who hears both sides of the case, may advise the parties on the law and precedent relating to the dispute, and suggest a settlement. An informal assessment and negotiation session conducted by a legal professional who hears both sides of the case, may advise the parties on the law and precedent relating to the dispute, and suggest a settlement.

Shall-In legal terms, "shall" is defined as "required".

Single Transaction-A type of probate filing in which the court, without appointing a conservator, may enter an order to authorize, direct or ratify any transaction necessary or desirable for the best interests of the protected person.

Special Administrator Formal- A type of probate filing. A Special Administrator may be appointed by the Court on Petition of any interested person and finding, after notice and hearing, that appointment is necessary to preserve the estate or secure its proper administration, including when a personal representative cannot or should not act. (See §15-12-614 C.R.S.).

Special Administrator Informal-A type of probate filing. A Special Administrator may be appointed informally by the Registrar on application of any interested person when necessary to protect the estate of a decedent prior to the appointment of a general personal representative or if a prior appointment has been terminated. (See §15-12-614 C.R.S.) Note there is a general policy in most courts to accept only formal proceedings.

Special District- Persons proposing the organization of a special district (i.e. water, fire protection, metropolitan, park & recreation, sanitation etc.) may petition the court for the organization of the district. (See §32-1-301 C.R.S.).

Specific Performance-A civil case in which the plaintiff claims that a contract exists between parties and one party has failed to perform the conditions of the contract. The plaintiff asks the court to order that the conditions of the contract be performed.

Statute of Limitations-Laws setting deadlines for filing lawsuits within a certain time after events occur that are the source of a claim.

Stay-An order stopping a judicial proceeding or execution of a judgment.

Stipulation-An agreement by opposing lawyers on any matter. Most stipulations must be in writing.

Strict Liability-A concept applied by courts in product liability cases in which a seller is liable for any and all defective or hazardous products that unduly threaten a consumer's personal safety.

Subpoena-An order to a witness to appear and testify at a specified time and place.

Subpoena Duces Tecum-Latin meaning, "bring with you". Subpoena duces tecum seeks not the appearance of a person before a court but the surrender of a thing (document or some other evidence) by its holder, to the court, to serve as evidence in a trial.

Summation-The closing argument in a trial.

Summons-(1)An order to a sheriff or other officer to notify a named person that a civil action has been commenced against him or her and that he or she is required to appear within a specified period and answer the complaint.(2) A written order or notice directing that a person appear before a designated court at a stated time and place and answer to a charge against him or her. (3) The document initiates all civil law suits and is referred to as process.

Supersedeas Bond-A bond required of a party who asks to set aside a judgment or execution and from which the other party may be paid if the action is unsuccessful.

Sworn Financial Statement-A written document that contains financial information to include monthly income, expenses, debts, and value of assets.

Temporary Injunction-An automatic Court order in place until the Decree is entered or until further order of the Court. The order prevents the transfer of property, ending of insurance coverage, etc. without the permission of the other person in the case.

Temporary Order-Written paperwork from the Court, short-term, to deal with issues such as spousal maintenance (alimony), child support, or financial responsibilities until the final decree of divorce is made.

Temporary Protection Order (TPO)-Short-term written paperwork from the court granted without notice or hearing. A Temporary Protection Order (TPO) keeps one party from the other until the court can hear more evidence and decide whether to issue a permanent protection order.

Tenants in Common-Property that is owned by two or more people. When one person dies his or her part of the property goes to his or her estate rather than to the remaining co-owners. A probate case may be necessary.

Termination (terminated case)-A case in which all outstanding issues have been resolved; a case that has reached final resolution.

Testate-Estate in which the person who died left a will.

Testate Formal- A probate filing. A formal proceeding for adjudication regarding the priority or qualification of one who is an applicant for appointment as personal representative, or of one who previously has been appointed personal representative in informal proceedings, or if an issue concerning the testacy of the decedent is or may be involved (See §15-12-414 C.R.S.).

Testate Informal- A probate filing. An informal probate of will and informal appointment of personal representative.

Testator-The person who makes a will.

Testimony-The statements made by a witness, under oath, usually related to a legal proceeding; evidence given by a witness under oath or affirmation, as distinguished from evidence from writing and other sources.

Tort-An injury or wrong committed, with or without force, against someone or their property.

Transcript of Judgment-A one-page document from the Court that gives the name of the Judgment Debtor (person or company who owes money), Judgment Creditor (the person or company who is owed money) and the date and amount of the judgment.

Transferable on Death (TOD)-Naming beneficiaries to receive your money and property when you die without filing a probate case.

Traverse-A denial; where a Defendant denies any important claim of fact in the Plaintiff's statement.

Trust-Property given to a trustee to manage for the benefit of another person. Generally, the beneficiary gets interest and dividends on the trust assets for a set number of years.

Trustee-Person or group that supervises and manages a trust.

Uniform Veterans Guardianship-Act: A type of probate filing, commonly referred to as a UVGA case, which applies to beneficiaries of monies from the Veteran's Administration. The word guardian and guardianship is used but in essence this is a conservatorship and essentially treated as a conservatorship.

Valid Claim-A grievance that can be resolved by legal action.

Verdict-The opinion rendered by a jury, or a judge where there is no jury, on a question of fact. A verdict differs from a judgment in that a verdict is not a judicial determination, but is a finding of fact.

Vicarious Liability-When one person is liable for the negligent actions of another person, even though the first person was not directly responsible for the injury. For instance, a parent sometimes can be vicariously liable for the harmful acts of a child and an employer sometimes can be vicariously liable for the acts of a worker.

Victim-Any person aggrieved by the conduct of an offender. For a complete listing of who may be considered a victim, please see Section 18-1.3-602(4) of the Colorado Revised Statutes.

Wage execution-The act of taking a person's wages to satisfy a judgment. Also known as garnishment.

Waiver-The intentional and voluntary relinquishment of a legal right.

Waiver of Service-A voluntary acceptance of service by the Respondent giving up his or her right to proof of service or service of future court documents or notices of hearings from the Petitioner.

Warrant-An order issued by the court ordering any peace officer to arrest the person named or described in the order.

Warrantless Arrest-An arrest of a person without a warrant. It is generally permissible if the arresting officer has reasonable grounds to believe that the person has committed a felony or if the person has committed a misdemeanor amounting to a breach of the peace.

Witness-One who testifies under oath as to what she/he has seen, heard or otherwise observed.

Writ-An order issued from a court requiring the performance of a specified act, or giving authority to have it done.

Writ of Attachment-A writ used to enforce obedience to an order or judgment of the court by taking property.

Writ of Certiorari-An order by the appellate court that is used when the court has discretion on whether or not to hear an appeal. If the writ is denied, the court refused to hear the appeal and, in effect, the judgment below stands unchanged. If the writ is granted, then it has the effect of ordering the lower court to certify the record and send it up to the higher court that will use its discretion to hear the case.

Writ of Execution-An order from the court to put in force the judgment or decree of a court by taking property of the person who owes money to pay a debt.

Writ of Habeas Corpus- Plaintiff claims that he or she has been illegally confined.