

# Judicial Department FY 2015-16 Performance Plan July 1, 2015

Trust in the rule of law distinguishes our society from many others around the world. The legitimacy of government depends on the fair, impartial, and reliable administration of the laws. Courts serve the people of the state by resolving disputes, protecting individual rights, and delivering justice in criminal and civil cases. To ensure a just society, courts must tailor the fair, effective, and efficient delivery of justice to fit each individual case.

For citizens to trust the judicial system they must believe that justice is truly for all. The courts are a fundamental government service and should be easily accessible by the public.

#### **Mission**

The Colorado Judicial Department, comprised of our state Courts and Probation Services, provides a fair and impartial system of justice that:

- Protects constitutional and statutory rights and liberties;
- Assures equal access;
- Provides fair, timely and constructive resolution of cases;
- Enhances community welfare and public safety;
- Supervises offenders; and
- Facilitates victim and community reparation.

**STATUTORY AUTHORITY:** The statutory authority for Colorado's Courts is at Article VI, Colo. Const. and §13-4-101, C.R.S.; and for Probation Services is at 18-1.3-201 and 18-1.3-202.

#### Major Functions of the Department

#### **COLORADO SUPREME COURT**

The Colorado Supreme Court is the state's court of last resort. Decisions are binding on all other Colorado state courts. The Supreme Court is composed of seven justices who serve ten-year terms, and the Chief Justice is selected from the membership of justices. The Chief Justice also serves as the executive head of the Colorado Judicial System and is the ex-officio chair of the Supreme Court Nominating Commission. The Chief Justice appoints the Chief Judge of the Court of Appeals and the Chief Judge of each of the state's 22 judicial districts and is vested with the authority to assign judges (active or retired) to perform judicial duties.

Requests to review decisions of the Colorado Court of Appeals constitute a majority of the Supreme Court's filings. The Supreme Court also has direct appellate jurisdiction over cases in which a statute has been held to be unconstitutional, cases involving decisions of the Public Utilities Commission, writs of habeas corpus, cases involving adjudication of water rights, summary proceedings initiated under the Election Code, and prosecutorial appeals concerning search and seizure questions in pending criminal proceedings. All of these appeals are filed directly with the Supreme Court, and, in these cases bypass the Court of Appeals. The Supreme Court also has exclusive jurisdiction to promulgate rules governing practice and procedure in civil and criminal actions.

Colorado's attorneys are licensed and disciplined by the Supreme Court. The court's attorney regulation system, funded by attorney registration fees, polices the profession. In addition, the court oversees the State Court Administrator, Board of Continuing Legal Education, Board of Law Examiners, Commission on Judicial Discipline, and Unauthorized Practice of Law Committee.

#### **COLORADO COURT OF APPEALS**

The Colorado Court of Appeals is the state's intermediate appellate court and consists of 22 judges who serve eight-year terms. The Court sits in three-member divisions to decide cases. The mission of the Court of Appeals is to provide the citizens of Colorado with clear, impartial, and timely resolutions of appealed orders and judgments as provided by law. The Court of Appeals has initial jurisdiction, with exceptions, over appeals from the Colorado District Courts, Denver Probate Court, and Denver Juvenile Court. In addition, the Court of Appeals has appellate jurisdiction over decisions originating from a number of state administrative boards and agencies. Reviews of the Court of Appeals' decisions are directed to the Colorado Supreme Court.

#### **COLORADO TRIAL COURTS**

Established pursuant to Article VI of the Colorado Constitution, Colorado's state trial courts consist of county courts, district courts, and water courts.

Colorado's district courts serve citizens of each county in the state. There are currently 181 district judges serving Colorado's 22 judicial districts. District judges preside over felony criminal matters, civil claims in any amount, juvenile matters (including adoption, dependency and neglect matters, juvenile delinquency, and paternity actions), probate, mental health, divorce proceedings, and water cases. Additionally, district judges handle appeals from Colorado municipal and county courts, and review decisions of some administrative boards and agencies.

Colorado's county courts serve the citizens of each county in the state as well. County judges handle cases involving serious public safety issues such as misdemeanor cases, felony advisements, setting bonds, and preliminary hearings. There are 114 county court judges. County judges also issue restraining orders in cases involving domestic violence arrest, issue search warrants, and preside over traffic cases and civil actions involving no more than \$15,000.

The Water Right Determination and Administration Act of 1969 created seven water divisions according to drainage patterns of various rivers in Colorado. Each water division is staffed with a division engineer, appointed by the state engineer; a water judge, appointed by the Supreme Court; a water referee, appointed by the water judge; and a water clerk, assigned by the district court. Water judges are district judges appointed by the Supreme Court and have jurisdiction in the determination of water rights, the use and administration of water, and all other water matters within the jurisdiction of the water divisions.

#### **PROBATION SERVICES**

Colorado's Probation Statement of Common Ground states "Colorado Probation Services is committed to public safety, victim and community reparation through offender accountability, skill and competency development and services to the communities of Colorado."

Probation Services administers adult and juvenile probation within Colorado's 22 judicial districts. This includes 23 probation departments with over 50 separate probation offices throughout the state. The Colorado Probation Statement of Common Ground, listed above, was developed to clearly identify the critical functions that unify all probation departments in carrying out their mission. Probation's commitment to these practices requires the implementation of innovative approaches to offender assessments, supervision, victim involvement and services to the community. These probation departments strive to meet every part of the Statement of Common Ground on a daily basis.

#### **OFFICE OF THE STATE COURT ADMINISTRATOR**

Colorado Courts and Probation, with more than 300 judges and 3,500 support staff members, is centrally administered by the Chief Justice of the Supreme Court. To assist the Chief Justice, the Supreme Court appoints the State Court Administrator (SCA). Each of the State's 22 Judicial Districts also has a District Administrator and a Chief Probation Officer, and each of the 64 counties has a Clerk of Court.

The State Court Administrator's Office (SCAO) provides administrative support and services to the trial and appellate courts to assist them in providing the citizens of Colorado meaningful, speedy and economical forums to resolve disputes. It also supports the management of probation services to enhance public protection and offender rehabilitation.

In executing its constitutional and statutory duties, the office has the following functions: to provide administrative and technical support to the appellate courts, trial courts and probation; to provide centralized policy guidance; to develop and implement standards and guidelines; to serve as an advocate in obtaining necessary resources from the legislature; to provide services in an accurate, timely and equitable manner. Innovative business processes and technologies are constantly under evaluation for possible introduction throughout the Department in order to improve efficiency and to make the courts more accessible to the citizens of Colorado.

#### **Principle Strategies and Goals**

### PRINCIPLE 1: Provide equal access to the legal system and give all an opportunity to be heard.

Barriers to access range from difficulties navigating within the court and probation facilities to a lack of information on obtaining accommodations for people with disabilities or limited English proficiency to inadequate resources to assist self-represented parties with their procedural questions. Such barriers may compromise effective and meaningful access to the court system.

- GOAL 1a. Identify and address barriers to effective participation.
- GOAL 1b. Maintain safety in all court and probation facilities.
- GOAL 1c. Assist self-represented parties.

## PRINCIPLE 2: Treat all with dignity, respect, and concern for their rights and cultural backgrounds, and without bias or appearance of bias.

As Colorado's population continues to diversify, so does the population that participates in the court system. It is important that judges and judicial staff be aware of the values of a wide number of cultures, and, when appropriate, to make accommodations. Courts and Probation is working to ensure that the courts are free from both bias and the appearance of bias, meeting the needs of increasing numbers of self-represented litigants, remaining receptive to the needs of all constituents, ensuring that court procedures are fair and understandable, and providing culturally responsive programs and services.

- GOAL 2a. Collect feedback from court users, victims of crime, and those on probation regarding their experience with court and probation services.
- GOAL 2b. Train all court and probation employees in communication, cultural competency, and customer service skills.

#### PRINCIPLE 3: Promote quality judicial decision-making and judicial leadership.

Court practices and case management procedures should be as uniform as practicable to avoid confusion and uncertainty. Courts and Probation must provide ongoing professional development, education, and training to address many concerns including the increasing complexity of court practices and procedures and the incorporation of evidence based in court operations and interactions with the public. Maintaining professional excellence will promote public trust and confidence in the judicial system as a whole.

- GOAL 3a. Employ effective case management strategies.
- GOAL 3b. Incorporate evidence-based principles in judicial decision-making.
- GOAL 3c. Employ accountability methods that ensure that court orders are being enforced and monitored.

- GOAL 3d. Develop systems that assure court-appointed persons are providing quality services.
- GOAL 3e. Train and educate judicial officers on an ongoing basis.
- GOAL 3f. Implement professional development and leadership programs for staff.

# PRINCIPLE 4: Implement quality assessments and community supervision of adult and juvenile probationers to demonstrably enhance public safety and respect for victim rights.

The Division of Probation Services strives to reduce offender recidivism through the application of the Eight Principles of Effective Intervention. Probation Services promotes accountability and responsiveness in its enforcement of the court's orders while affecting long-term behavior change in offenders.

GOAL 4a. Ensure the accuracy and efficiency of pre- and post-sentence assessments; and provide comprehensive assessment information to judicial officers to assist judicial officers in making more informed decisions, leading to improved and less costly outcomes.

GOAL 4b. Employ evidence-based practices in all applicable areas of probation.

# PRINCIPLE 5: Cultivate public trust and confidence through the thoughtful stewardship of public resources.

In serving the people of Colorado, Courts and Probation must also exercise its constitutional and statutory authority and responsibility to plan for, direct, monitor, and support the business of the system and to account to the public for the system's performance. The fulfillment of this role is only possible when the other branches of government and the public have trust and confidence in the system. In order to retain that trust and confidence, the system must be accountable to the people it serves by providing a fair and open process, communicating clear and consistent expectations for all who participate in that process, and being good stewards of the resources appropriated to it for the fulfillment of its mission.

- GOAL 5a. Utilize the most effective and cost-efficient methods to conduct the business of the courts and probation.
- GOAL 5b. Employ new and enhanced technology solutions for managing judicial business.
- GOAL 5c. Share information and data with other governmental entities and the public, while balancing privacy and security concerns.
- GOAL 5d. Ensure transparency of court and probation services operations.
- GOAL 5e. Maintain a strong and well-trained workforce.

#### **Environmental Scan**

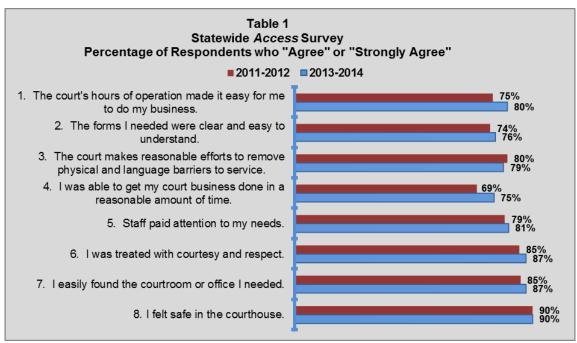
The principal strategies and goals have been developed in an effort to identify and meet the challenges faced by the Colorado Courts and Probation in an ever-changing environment. Many factors impact the operations of Colorado's courts and probation, including:

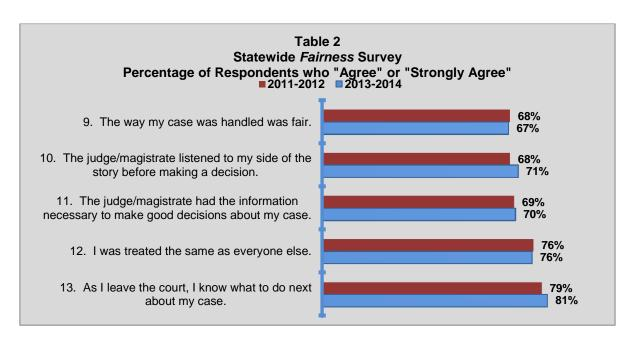
- Increased number of self-represented parties
- Economic factors
- Population growth
- Changes in demographics
  - Aging population
  - o Increased number of residents speaking foreign languages
- Increased reliance on technology

In order to gauge the level of perceived trust and confidence within the courts, the Department conducted a survey in every judicial district in the state from 2008 through 2014. The survey is a set of ten trial court performance measures developed by the National Center for State Courts that attempt to give court managers a balanced perspective on court operations. The purpose of the survey is to:

- (1) Rate the court user's perceptions of the courts accessibility and its treatment of court users in terms of fairness, equality, and respect;
- (2) Provide a general snapshot on how the public perceives access and fairness in the courts; and
- (3) Establish a baseline of information so that the courts can evaluate current practices and create plans for more improved and efficient court practices.

The following tables illustrate statewide survey results from 2011 and 2012, compared with 2013 and 2014:





#### Increased number of self-represented parties

One complicating factor in providing access to the court system is that a fairly dramatic shift has occurred over the past ten to fifteen years: citizens now generally expect to be able to fully participate in a court case without the services of an attorney. The court system, unfortunately, has not been able to keep up with the demand for providing services to self-represented parties, often referred to as pro se parties, particularly requests for one-on-one procedural assistance. The need for greater services to self-represented litigants has been expanded by the intersection of two forces: (1) a larger cultural shift in terms of a do-it-yourself society that proceeds through the court system without an attorney for either philosophical or economic reasons, and, (2) the fact that people who interact with the court system must be savvy in an increasingly internet-based justice system, which unfortunately has left many people far behind.

Data collected and analyzed by the State Court Administrator's Office shows large increases in pro se parties, particularly in domestic relations cases, which include child custody, child support and divorce proceedings. Over the last decade, a greater number of litigants are not represented by a lawyer. The number of domestic relations cases proceeding without an attorney has grown by 57 percent from 2001 through 2013. Between FY 2001 and FY 2013, total domestic relations cases have grown by 11 percent. In addition to domestic relations cases, probate cases have also seen growth in the number of self-represented litigants (an increase of 35 percent since FY 2009). This caseload growth, along with a marked increase in self-represented litigants, has put significant pressure on the trial courts.

When an attorney is not involved in a case, more resources are required to process a case by court staff. Self-represented parties strain the court system in several respects. They: (1) increase the amount of time necessary for clerks to handle the day-to-day business of the courts and put stress on the workforce; (2) often file the wrong documents or incomplete documents; (3) fail to properly prepare for the hearing or trial and bring the necessary evidence and/or witnesses; (4) do not understand why the clerk's office cannot provide free legal advice; (5) often are not computer literate, so simply giving them a website address of where the information is located is not always sufficient; (6) frequently don't have the capacity to print documents necessary for their

cases; and, (7) lack access to the necessary state statutes, court rules, and policies and procedures necessary to properly handle their cases.

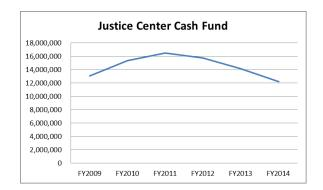
In order to address this issue, the trial courts across the state have recognized that ultimately it is the court that must take leadership in addressing the procedural needs of self-represented litigants. By streamlining processes and providing informational resources, courts have become better situated to face the challenges related to self-represented litigants. From FY 2013 through FY 2015, the General Assembly funded a total of thirty-two new FTE that focus solely on providing procedural support to self-represented litigants. These allocations have ensured that every judicial district has at least a part-time employee to help address the needs of self-represented litigants at the local level.

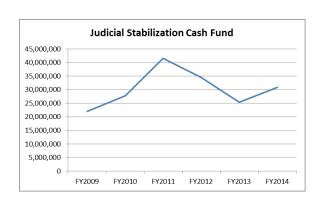
#### **Economic Factors**

During periods of economic change, the courts see changes in the types and numbers of certain case filings. For example, as the housing market has improved, the number of foreclosures has decreased. However, economic challenges in certain sectors have contributed to an increased number of tax liens in district court. The changes in the number of these case types is illustrated below:

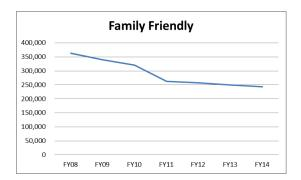
	Year Ca		
Case Type	FY 2004	FY 2014	Change
Foreclosures (Rule 120s)	19,133	11,211	(41%)
Tax Liens (distraint warrants and liens)	7,192	61,382	753%
Total	131,053	36%	

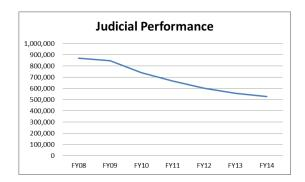
These are also the case types that produce much of the revenue to Courts have come to rely on to fund basic operations over the past decade. During economic downturns, Court appropriations came to rely more heavily on filing fees. As the economy improves, these cases have begun to decline, putting significant strain on the Department's finances. As this trend continues, cash funded programs have begun to restrict expenditures (i.e. Courthouse Security, Family Friendly Courts) or are now needing general fund help to maintain program operations (i.e. Judicial Performance).

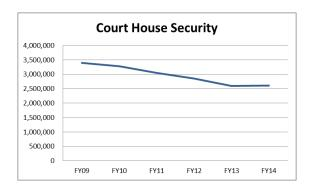




In addition, as more Counties move to the Model Traffic Code, thereby diverting traffic cases from State Courts, cash funds whose primary source of revenue is traffic cases have been in decline for several years:







#### **Population growth**

Between 2000 and 2015 Colorado's population increased 25 percent, according to the Department of Local Affairs. By 2020, the state's population is expected to increase another 9 percent. Rapid population growth often places pressure on civic institutions, and Colorado's courts are not immune from this pressure.

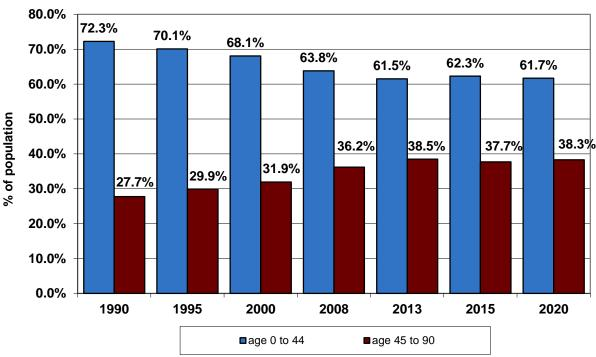
#### Changes in demographics

This dramatic growth in overall population has been accompanied by noticeable changes in the state's demographics. These include: a continued aging of the state's population, a sharp rise in the number of foreign-born citizens residing in the state, and an increase in not only the number of citizens speaking foreign languages but in the diversity of languages spoken as well. These demographic changes have a variety of impacts on the operations of Colorado's courts and probation.

#### Aging population

Colorado has seen significant changes in the age of its population over the last decade. The number of Coloradoans over 45 years of age has increased faster than the population as a whole, growing by 121 percent from 1990 to 2013. Those over 45 years of age accounted for 28 percent of the state population in 1990, and are projected to rise to 40 percent in 2020 (see Figure below).

Figure 2. Colorado Age Distribution Percentage of Total Population 1990 - 2020



Source: Colorado Demography Section

Nationally, approximately 13 percent of the U.S. population was over age 65 in 2010. With increased life expectancy and the aging of the baby boom generation in America, this segment is projected to account for 20 percent of the total population by the year 2030. As the population ages, the courts expect to see increases in case types such as probate and protective proceedings (i.e. guardianships and conservatorships). Unlike some types of court cases, which can be resolved in a year or less, many protective proceedings cases require long-term oversight by the courts.

Based on historical information, of the 2,500 protective proceedings cases filed annually, we would anticipate that:

- Half of the cases will require court monitoring for more than 5 years;
- A third of the cases will require court monitoring longer than 10 years;
- 15 percent will require court monitoring longer than 20 years; and
- 5 percent will still require court monitoring after 30 years.

After a period when new probate case filings were relatively stable, probate filings have sharply increased in the last few years. New probate case filings, protective proceedings and decedent's estates combined, are up 22 percent just since FY 2009.

#### Foreign languages

Colorado's foreign-born population more than doubled since 1990. By 2011, approximately 500,000 or 10 percent of the state's population was foreign-born. Compare this percentage to 1990 when only 4.3 percent of Colorado's population was foreign-born. Much of this increase is due to Hispanic and Asian immigration.

According to the census data, the number of people in Colorado with limited English proficiency (LEP) has grown dramatically over the last twenty years—up 26 percent since 2000 and up 88 percent since 1990. The percentage of Colorado's population speaking Spanish as the primary language at home increased from 6.7 percent in 1990 to 10.5 percent in 2000 to 12.1 percent in 2008. These figures are consistent with the increase in the state's Hispanic population, as reported in the decennial census, which indicates that the percentage of residents identifying themselves as Hispanic grew from 12.9 percent in 1990 to 20.7 percent in 2010.<sup>2</sup>

Language and cultural barriers can create other obstacles such as misconceptions about the role of the court system and law enforcement. These challenges can create significant barriers for LEP litigants that can keep them from participating fully in their own court proceedings. In addition, they can result in the misinterpretation of witness statements to judges or juries during court proceedings and can deter minority litigants from using the civil justice system as a forum to address grievances. These concerns coupled with the growth in the LEP population amplify the significance of court interpretation as a management issue for the trial courts, which are increasingly compelled to use language interpreters in court proceedings. This need is illustrated by the FY 2015 budget request for additional resources related to language interpreters.

The need for interpretive services adds another set of variables in the case management efforts of the state's trial courts. Additional time is required to determine the need for interpreter services, to schedule the appearance of interpreters, to conduct proceedings using interpreter services, and to process payments for interpretive services. Further, if an interpreter is not available or does not show up to a hearing, proceedings must be delayed. These factors can add significantly to the time required to resolve cases.

#### Increased reliance on technology

The Department has become increasingly reliant on technology to process the large volume of paper associated with trial court and probation cases. The case management systems for courts, probation and financial services (i.e. ICON/Eclipse/JPOD) integrate with applications from other agencies and departments. These systems have been a critical mechanism in maintaining public service levels while reducing the need for additional resources.

The Department launched an in-house Public Access system (PAS) in 2010. Revenue raised from fees charged for public access to court data is now exclusively funding the PAS. In addition, the fees charged for public access helped fund the development of the new in-house e-filing system (Integrated Colorado Courts E-Filing System, ICCES). Development of ICCES began in 2011. All civil, domestic, water, probate and appellate cases throughout the state are now filed online. The Department is currently transitioning criminal cases to e-filing. Eight of the 22 judicial districts have e-filing for criminal cases. The ability for citizens, lawyers, and district attorneys to e-file court documents improves access to the court system and helps make the courts more efficient.

<sup>1</sup> Source: U.S. Census Bureau, 2008 American Community Survey, C05002, "Place of Birth by Citizenship Status" and C05005, "Year of Entry by Citizenship Status," accessed October 2009.

<sup>&</sup>lt;sup>2</sup> The census data indicates that there has also been growth, although not as large, in persons speaking Asian and other non-English languages.

#### Management Strategies and Measurements

#### **TRIAL COURTS**

#### **New Case Filings**

While total trial court filings have declined in the last year, the decrease has not been uniform. Some significant case types have increased over the past year, including criminal, mental health, and probate cases. In addition, the last decade has seen a considerable increase in case types that are most directly influenced by economic pressures, such as district court civil cases that include foreclosures and tax liens (see figures below).

#### **County Court Filings by Case Type**

(Does not include Denver County Court)

•	<u> </u>									
	FY05	FY06	FY07	FY08	FY09	FY10	FY11	FY12	FY13	FY14
CIVIL										
New Cases Filed	175,847	176,244	184,994	198,229	202,958	206,954	200,250	193,282	174,466	158,525
Cases Terminated	174,773	176,714	181,463	193,836	200,895	205,545	199,308	192,635	174,554	132,170
INFRACTIONS										
New Cases Filed	107,780	101,386	95,421	96,483	100,804	95,557	84,610	75,464	67,581	69,515
Cases Terminated	103,978	105,440	95,218	96,681	99,055	95,786	87,072	76,228	68,033	67,854
MISDEMEANORS										
New Cases Filed	72,607	75,703	74,094	74,136	73,605	69,695	67,137	70,068	62,740	60,585
Cases Terminated	71,386	74,938	73,451	78,886	74,147	69,232	68,187	67,482	65,310	57,193
SMALL CLAIMS										
New Cases Filed	13,588	13,380	12,880	12,600	12,266	11,097	9,629	9,117	8,171	7,589
Cases Terminated	14,005	13,329	12,933	12,778	12,337	11,010	9,707	9,244	8,357	6,710
TRAFFIC										
New Cases Filed	167,488	168,155	165,298	162,729	155,235	141,493	126,788	121,112	115,465	117,389
Cases Terminated	161,433	165,823	162,482	174,678	160,307	146,373	135,046	124,842	115,706	114,112
FELONY COMPLAINTS (a)	18,137	21,268	18,510	18,393	17,235	16,795	16,851	15,328	17,832	16,794
TOTAL										
New Cases Filed	555,447	556,136	551,197	562,570	562,103	541,591	505,265	484,371	446,255	430,397
Cases Terminated (b)	525,575	536,244	525,547	556,859	546,741	527,946	499,320	470,431	431,960	378,039

#### **District Court Filings by Case Type**

Case Class	FY05	FY06	FY07	FY08	FY09	FY10	FY11	FY12	FY13	FY14
CIVIL										
New Cases Filed	55,465	60,546	64,603	64,199	67,480	116,346	125,597	169,055	108,634	96,325
Cases Terminated	54,912	59,146	65,029	64,021	65,909	117,836	126,804	169,186	111,606	97,728
CRIMINAL										
New Cases Filed	45,405	46,501	44,245	40,494	39,464	36,993	35,966	35,551	37,888	37,966
Cases Terminated	42,569	46,127	45,200	43,396	40,169	37,905	36,324	34,957	37,293	37,615
DOMESTIC RELATIONS	l S									
New Cases Filed	31,064	32,481	32,230	33,025	33,190	35,624	36,009	35,434	34,630	34,907
Cases Terminated	31,197	32,316	31,933	32,518	32,426	34,965	35,748	35,683	34,593	35,067
JUVENILE										
New Cases Filed	34,851	33,709	32,500	33,370	32,165	30,360	29,958	28,731	27,296	24,600
Cases Terminated	33,546	32,960	30,993	32,391	30,170	29,855	29,326	26,462	26,951	23,866
MENTAL HEALTH										
New Cases Filed	5,021	4,653	4,459	4,713	4,795	5,159	5,543	6,064	6,480	7,072
Cases Terminated	4,782	4,679	4,626	4,487	4,865	5,127	5,483	5,744	6,531	7,072
PROBATE										
New Cases Filed	11,706	11,525	11,198	11,551	11,443	12,189	13,655	14,042	15,553	15,203
Cases Terminated	12,989	11,164	11,187	12,574	11,780	12,777	14,067	17,387	15,578	15,387
TOTAL										
New Cases Filed	183,512	189,415	189,235	187,352	188,537	236,671	246,728	288,877	230,481	216,073
Cases Terminated	179,995	186,392	188,968	189,387	185,319	238,465	247,752	289,419	232,552	216,735

#### **Trial Court Management Strategies**

In managing its limited resources, the Department has focused on making the courts accessible to the public, ensuring that cases are resolved in a timely manner, and assisting individuals with navigating the court system. To achieve these goals, the Department in recent years has requested and received resources related to public access and the efficient and effective operation of the court system. These resources include: (1) language interpreters who help individuals who do not speak English as their primary language access the courts and understand the court process; (2) family court facilitators to improve the public's access to Domestic Relations court proceedings, expedite the processing of cases involving the dissolution of marriage and parental responsibility disputes, and provide early, active, and ongoing case management; and (3) self-represented litigant coordinators who provide self-represented litigants with the information they need to proceed with their cases, thereby increasing citizen access to justice and allowing for more streamlined case processing.

Performance goals for trial courts have been established through various means, including Chief Justice Directive 08-05 (Case Management Standards). This directive was developed with input from judges and establishes aspirational time processing goals for each case class. Information about each district's progress in meeting the goals is reported quarterly. Information for individual judges is provided to the Judicial Performance Commission during each judge's retention evaluation. The following tables reflect the time standards for district and county courts:

TABLE 1									
District Court Case Management Time Standards									
Established Pursuant CJD 08-05									
Pending Cases Exceeding Target									
Case Class	Case Class 4th Quarter 3rd Quarter FY 2014 FY 2015		Target						
Civil	13.7%	12.1%	No more than 10% of cases open more than one year.						
Criminal	4.9%	4.6%	No more than 5% of cases open more than one year.						
Domestic Relations	3.3%	3.1%	No more than 5% of cases open more than one year.						
Juvenile Delinquency	1.7%	2.1%	No more than 5% of cases open more than one year.						
Dependency and Neglect (over 6 years old)*	4.4%	3.3%	No more than 5% of cases open more than 18 months						
Dependency and Neglect (under 6 years old)*	7.6%	7.2%	No more than 10% of cases open more than one year.						

<sup>\*</sup> The standards in dependency and neglect are under review. This measure shows time to first permanency hearing. A more optimal measure would be time to true permanent placement or termination of court jurisdiction.

TABLE 2									
County Court Case Management Time Standards									
Established Pursuant CJD 08-05									
Pending Cases Exceeding									
Case Class	Tar	get	Target						
Case Class	4th Quarter 3 <sup>rd</sup> Quarter		Taiget						
	FY 2014	FY 2015							
Civil	5.3%	7.2%	No more than 5% of cases open more than six months.						
Misdemeanor	11.3%	13.5%	No more than 10% of cases open more than six months.						
Small Claims	4.1%	3.8%	No more than 1% of cases open more than six months.						
Traffic	4.7%	6.3%	No more than 5% of cases open more than six months.						
DUI/DWAI	12.7%	14.6%	No more than 20% of cases open more than seven months.						

#### **PROBATION SERVICES**

In the last ten years, Probation has experienced a number of changes. There has been significant growth in the number of adults sentenced annually to Probation: from 25,720 in FY 2004 to 51,576 in FY 2014. The number of individuals on active supervision on June 30 of each year has increased from 47,076 in 2004 to 79,583 in 2014. During that same period, there has been a steady decline in the number of juveniles sentenced annually to probation: 6,823 to 4,299. There has also been a shift in the number of felony versus misdemeanor convictions and sentences to probation. In FY 2004 the percentage of new cases sentenced for a felony offense was 72 percent; in FY 2014 it was 31 percent. Much of this change is the result of statutory changes, particularly in the area of drug crimes and alcohol related driving offenses. Other changes include increases in the percentage of female defendants and a decrease in the percentage of the probation sentences for individuals between the ages of 18-24 and a corresponding increase for those between the ages of 25-40+.

Over this ten-year period of time, Probation has continued to work to identify and utilize assessments, processes and programs that uphold public safety, are cost effective, and increase positive outcomes. In the last few years there has been a focus on the identification and implementation of evidence-based practices (EBP) and principals. To be considered an EBP a program or practice has undergone significant research rigor and if implemented correctly will deliver improved outcomes. This effort is consistent with the principles of evidence-based decision-making and supports the approach of working with individuals on the basis of their unique needs.

Probation is currently authorized staffing at 87.5 percent of need. Probation supervisors play a vital role in the effective implementation of evidence-based principles and practices through quality assurance practices, performance feedback, and coaching. Tending to the daily management of their units contributes to the overall management of the department, a fundamental need of every organization. For these reasons, Probation's five-year plan is to increase staffing levels of supervisors to 100 percent while maintaining current levels for probation officers and support staff. As illustrated in the tables below, the total FTE need over 3 years is 84 staff (44 supervisors, 25 probation officers and 15 support staff).

Allocations & Projected Requests (in FTE)											
	FY 2014	FY 2015	FY 2016	FY 2017	FY 2018	FY2019	FY 2017-19				
Regular PO's (sup & PSI; adult											
& juvenile)	0.0	0.0	1.79	0.0	0.0	25.0	25.0				
Intensive PO's (adult & juv)	0.0	0.0	0.0	0.0	0.0	0.0	0.0				
Support Staff	0.0	0.0	5.3	5.0	5.0	5.0	15.0				
Supervisor	0.0	0.0	20.3	20.0	12.0	12.0	44.0				
Total Appropriated FTE	0.0	0.0	27.39	25.0	17.0	42.0	84.0				

Percent Staffed										
FY 2010 FY 2011 FY 2012 FY 2013 FY 2014 FY 2015 FY 201										
Regular PO's (Adult & Juvenile PSI's, Regular State & Intensive)	90.3%	94.9%	97.7%	96.4%	96.6%	93.8%	96.5%			
Support Staff	84.4%	78.7%	78.4%	76.9%	77.3%	73.2%	73.5%			
Supervisor	82.6%	85.3%	75.9%	88.8%	89.1%	68.6%	80.7%			
Overall	88.5%	91.0%	91.8%	92.1%	92.3%	87.3%	87.5%			

In FY 2008, the Chief Probation Officers agreed to establish target success rates for the three probation populations with the lowest success rates. In FY 2009, Chief Probation Officers elected to establish target success rates for all of the probation populations. In addition to sending each district probation department quarterly reports with individual district success rates, Probation offered technical assistance and additional training to the district departments to assist them in developing plans to improve their outcomes. In FY 2014, several programs maintained previous year's success rates but fell short of aggressive targets. These results, measured in percentages and actual numbers of cases, are below. The programs that met or exceeded target success rates are in bold.

Program	FY 2010 Actual	FY 2011 Actual	FY 2012 Actual	FY 2013 Actual	FY 2014 Target	FY 2014 Actual
Regular Adult	<b>66%</b> (11,678)	<b>68%</b> (12,407)	<b>67%</b> (13,325)	66% (14,151)	70%	65% (14,628)
Adult ISP*	<b>66%</b> (809)	67% (700)	64% (731)	61% (673)	68%	62% (657)
Female Offender Program*	69% (99)	70% (112)	67% (104)	66% (101)	72%	65% (114)
Sex Offender ISP*	39% (138)	<b>46%</b> (135)	<b>45%</b> (149)	<b>45%</b> (176)	44%	<b>47</b> % (131)
Regular Juvenile	73% (3,285)	<b>74%</b> (2,940)	<b>75</b> % (2,855)	72% (2,517)	76%	73% (2,302)
Juvenile ISP*	<b>46%</b> (271)	<b>50%</b> (223)	<b>50%</b> (199)	45% (144)	50%	46% (147)

<sup>\*</sup>Due to the smaller number of probationers in some intensive programs, the actual success rate may experience drastic fluctuations.

#### **Probation Management Strategies**

To maintain and improve current levels of success Probation continues to pursue the goal of full staffing and to aggressively work to implement applicable evidence-based practices and programs, training and skill testing. Probation's current efforts to improve outcomes include the following:

- The CJRA was fully implemented in February 2013 and the coming years will focus on evaluating the
  effectiveness of the instrument. Improvement in the area of juvenile assessment has occurred, as the
  CJRA identifies strengths as well as risks and provides better information from which to develop case
  plans and provide more targeted supervision.
- A review of the adult and juvenile screening and risk/need assessment instruments was completed and
  existing instruments were confirmed and new instruments were selected. The juvenile sex offender
  assessment instrument was replaced by the research-based Juvenile Sex Offender Assessment Protocol
  (JSOAP) in September 2013. The adult sex offender assessment instruments were selected and
  probation staff was trained in 2015, through a grant from the federal government. This is in support of
  the Judicial Department's broader support for evidence-based sentencing.
- A format has been developed for the reporting of risk/need information to the courts prior to sentencing.
   This effort comes in support of the Chief Justice's Evidence-Based Decision-Making initiative. The
   Assessment Summary Report, a shortened version of the Pre-sentence Investigation Report is currently
   available for districts to use in adult sentencing courts.
- Case planning training has been linked to assessment training and a statewide training plan was
  completed in January 2015. This effort is in support of the other evidence-based practice improvements
  currently underway, as the case plan is the repository for much of the information generated by
  assessment. A new case plan format that better integrates assessment results and criminogenic needs
  specific to individual probationers has been developed.
- Between June 2014 and June 2015, a new cognitive-behavioral intervention program, MRT (Moral Reconation Therapy) was introduced. Training was offered to approximately 100 probation officers who will be offering groups in their local jurisdictions, as well as working individually with probationers.
- Changes in the law have led to the retirement of the Adult Intensive Supervision Probation (AISP)
  Program, and the development of a replacement program in 2013. The new program, LS-Intensive
  Probation is the most intensive level of probation supervision, which was designed specifically for the
  higher risk/lower needs population. A process evaluation will review fidelity to the new program's case
  management components.
- The development of offender typologies and evidence-based supervision strategies was initiated for the adult probation population. The remaining six typologies will be further defined and appropriate programming identified for these unique populations.
- Development of a structured decision-making process for responding to violation behaviors and reinforcing positive behaviors with the goals of harm reduction, improved success and long-term behavioral change. Known as Strategies for Behavior Change (SBC), this process was piloted and an evaluation of the pilot is nearly complete. Statewide implementation will follow once the evaluation is complete and revisions to the program and implementation plan are complete.
- Probation continues its engagement with Evidence-Based Practices Implementation for Capacity (EPIC) to implement motivation interviewing skill training in Probation.

- In addition to the required training delivered statewide by the Training Unit in the Division of Probation Services, skill training is being delivered for the new evidence-supported programs and practices mentioned throughout this section. Included is coaching training for supervisor's to increase support for the use of best practices and to support continuous quality improvement.
- Monthly publication and distribution of Research in Brief to all probation departments. Relevant criminal
  justice research is reviewed and summarized on a single page with a focus on providing enhanced
  understanding of current research and practical tips for application in probation. This publication has
  achieved a national following.
- Expansion of performance feedback efforts including quarterly statistical reports summarizing progress toward reaching improved outcomes for all probation programs/populations, the statewide results of which are in the table above.
- Continuation of the Rural Initiative program to facilitate the training and state approval of domestic violence, sex offender and substance abuse treatment providers in rural counties. This effort is intended to provide quality treatment "close to home" for probationers who would otherwise be required to travel significant distances to secure treatment. This project has reduced technical violations and improved treatment compliance. The initiative is supported by offender pay cash funds.
- Utilization of a variety of mechanisms to monitor low-risk probationers in a cost effective manner that
  creates increased time to be devoted to the management of higher risk offenders' supervision without
  the loss of accountability for a large segment of low risk probation population. Examples include
  telephone reporting for low risk clients and daily reporting requirements for the highest risk populations
  and the development of large low-risk only caseloads and smaller higher-risk only caseloads.
- A workload value study has been completed. The study identified workload values for officers as utilized
  evidence-based principles and practices. The work of probation supervisors, the linchpins to EBPs, was
  also evaluated in an effort to develop an adequate supervisor to staff ratio (i.e. span of control).
  Additionally, a ratio of support staff to probation staff was reviewed. Individuals in all three job
  categories play an important role in the efficient and effective implementation of evidence-based
  practices.